

Cover: National Center for Atmospheric Research Boulder, Colorado Architect: I. M. Pei Photographer: © Ezra Stoller (ESTO)

FEATURES | 133

AN ARCHITECTURE OF PLACE THAT UNITES PAST AND PRESENT

Four current projects by Ulrich Franzen reflect the architect's strong conviction that a building's environment should be the critical generator of its architectural form.

145 A BUILDING DESIGNED FOR SCENIC EFFECT

1. M. Pei's National Center for Atmospheric Research, its setting a mountainside high in the Rockies, is a direct response to its spectacular site and to a highly philosophical program.

155 RESIDENTIAL DEVELOPMENTS FOR HIGHER DENSITY AT HUMAN SCALE An oceanside resort complex and a group of apartments and townhouses, both in Florida, respond to two urgent contemporary problems; increasing density and preservation of human scale.

161 SOME NEW DIRECTIONS IN FRENCH ARCHITECTURE

A report on the current architectural scene in France by a young architectural graduate of Illinois Institute of Technology who has recently returned from nearly two years of work and study there.

169 NURSING HOMES DESIGNED FOR MORE THAN CUSTODIAL CARE Some changes in the character of the patient care requirements in nursing homes under the impact of Medicare are reflected in some new architectural solutions.

BUILDING TYPES STUDY 376

180

- 177 SOME CURRENT ANSWERS FOR URBAN SCHOOLS

sultants

- 178 THE ONE ROOM SCHOOL RETURNS AS DOME FOR TEAM TEACHING The Paul Klapper School (P.S. 219), Flushing, Queens Architects: Caudill Rowlett Scott
 - A BIG COMPREHENSIVE HIGH SCHOOL USES A NEW "300" PLAN Maine Township High School South, Park Ridge, Illinois Architects: Caudill Rowlett Scott; McCaughey, Erickson, Kristmann & Stillwaugh, Inc.—associate architects
- 182 PRIVACY AND QUIET HIGHLIGHT K-4 SCHOOL FOR URBAN RENEWAL The Timothy Dwight School, New Haven, Connecticut Architects: Schilling & Goldbecker; Eliot Noyes & Associates—design con-

ARCHITECTURAL RECORD, October 1967, Vol. 142, No. 4. Published monthly, except May, when semimonthly, by McGraw-Hill, Inc., 330 West 42nd Street, New York, New York 10036. CORPORATE OFFICERS: Donald C. McGraw, Chairman of the Board; Shelton Fisher, President; John J. Cooke, Vice President and Secretary; John L. McGraw, Treasurer, SUBSCRIPTION RATE; for individuals in the field served 56:00 per year in U.S., U.S. possessions and Canada; single copies \$2:00; further details on page 6. THIS ISSUE is published in national and separate editions. Additional pages of separate edition numbered or allowed for as follows: Western Section 32-1, through 32-6. PUBLICATION OFFICE: 1500 Eckington Place, N.E., Washington, D.C. 20002. Second-class postage paid at Washington, D.C. POSTMASTER: Please send form 3579 to Fulfillment Manager, ARCHITEC-TURAL RECORD, P.O. Box 430, Hightstown, N.J. 08520.

Architect: Harry A. MacEwen Tampa, Fla. Fabricator: Architectural Products Division H. H. Robertson Company



It had to be more than aluminum.

It had to be Alcoa.

In Tampa, the Exchange National

Bank Building had to be aluminum by Alcoa. The bankers decided they needed a new building—on the same site. The architect got together with Alcoa early in the planning. Through each phase of the building, Alcoa's total capabilities worked for him applications engineering, research facilities, process development and, most of all, the Alcoa people, who really know how to make aluminum work in architecture.

Since the bank building was to be occupied during the construction of the new facade, it was important to use a material that could be erected easily and fast, and one with "inplace" economy. For these reasons, Alcoa recommended Sol Dec II® Solar Screening. The architect liked Sol Dec for this project, especially because the panel system could be modified to suit the building's requirements. Yet it was standard enough to be economically advisable.

After the architect had chosen Sol Dec in a modified Carib design, Alcoa worked with the fabricator, customizing the panels to fit the architecture of the bank building. At every operation, the panels were inspected for quality. Alcoa's special alloys and technical assistance helped achieve the attractive color on the panels, which are finished in porcelain enamel to resist corrosion, fading and weathering.

On the job, the panels were easy to handle because of their light weight. The neat and simple joining method devised by Alcoa Applications Engineering made it possible for the Tampa Bank's new face to go up quickly. This custom wall system helps to avoid costly maintenance.

The Sol Dec application on the Tampa Bank Building is the largest on record, enclosing a nine-level parking garage at the base of the building. For air circulation and light, 34 percent of the solar screening system is open area. An aluminum curtain wall, with porcelain-coated extrusions for trim caps and window frames, covers the remaining 13 floors of the building.

Alcoa can help smooth the path for any architect, from concept to completion. Contact Alcoa early and receive all the benefits of their wide experience with aluminum and their innovative approach to architectural challenges. Call your local Alcoa sales office collect, and talk to Alcoa at the talking tissue stage.

Change for the better with Alcoa Aluminum



For more data, circle 4 on inquiry card

ARCHITECTURAL RECORD

CONTENTS: OCTOBER 1967

	184	COMMUNITY ACTION SETS CRITERIA FOR ZONED HIGH SCHOOL The New Eastern Senior High School, Detroit, Michigan Architects: Linn Smith, Demiene, Kasprzak, Adams, Inc.
Service and the service of the servi	186	A GYM INITIATES MASTER PLAN TO EXPAND AN OLD SCHOOL Washington & Lee High School Gymnasium, Montrose, Virginia Architects: Stevenson Flemer, Eason Cross, Harry Adreon, Associated Architects
	188	RENOVATION SCHEME ADAPTS OLD SCHOOL FOR FUTURE Joseph H. Wade Junior High School (P.S. 117), Bronx, New York Architects: Frederick G. Frost Jr. & Associates
	190	SCHOOLS CAN BE INTERWOVEN INTO FABRIC OF NEW TOWNS Two schemes for educational facilities in new towns by Paul Kennon and Robert Venturi

NOISE CONTROL-MORE ENGINEERING THAN ART ARCHITECTURAL 193 A broad look at new concepts of noise control and design techniques to **ENGINEERING** help architects and engineers anticipate noise problems and to "design out" some of these problems in the early planning stages. 209

	-17
_	
har	

PRODUCT REPORTS

- 210 OFFICE LITERATURE
- READER SERVICE INQUIRY CARD 315

THE RECORD REPORTS 9

10

81

BEHIND THE RECORD

"Architects And Drawings; Will There Be A Change?" By Emerson Goble

PERSPECTIVES

- THE RECORD REPORTS 35
- BUILDINGS IN THE NEWS 40
- 46 LETTERS
 - ARCHITECTURAL BUSINESS

Building activity83
Cost trends and analysis
Cost indexes and indicators
Practice/Office Management93

- 104 CALENDAR AND OFFICE NOTES
- 300 REQUIRED READING
- 312 ADVERTISING INDEX

ARCHITECTURAL RECORD STAFF

FDITOR

EMERSON GOBLE, A.I.A.

EXECUTIVE EDITOR

WALTER F. WAGNER, JR. MANAGING EDITOR

JEANNE M. DAVERN

SENIOR EDITORS

ROBERT E. FISCHER WILLIAM B. FOXHALL JAMES S. HORNBECK, A.I.A. MILDRED F. SCHMERTZ, A.I.A. HERBERT L. SMITH, JR., A.I.A. ELISABETH KENDALL THOMPSON, A.I.A.

ASSISTANT EDITORS

SIDNEY A. ABBOTT MARY E. ARENDAS JOHN SAMUEL MARGOLIES

EDITORIAL ASSISTANTS

IOAN F. BLATTERMAN NANCY LOU MOORE ANNETTE K. NETBURN

DESIGN

ALEX H. STILLANO, Director RUSSELL F. ETTER, Associate MARY LU ADELMAN, Assistant SIGMAN-WARD, Drafting JAN WHITE, Consultant

EDITORIAL CONSULTANTS

EDWARD LARRABEE BARNES, F.A.I.A. WALTER GROPIUS, F.A.I.A. ROBERT F. HASTINGS, F.A.I.A PAUL RUDOLPH, A.I.A.

INDUSTRY CONSULTANTS

GEORGE A. CHRISTIE, JR., Economics ERNEST MICKEL, Washington WILLIAM H. EDGERTON, Building Costs

McGRAW-HILL WORLD NEWS

IOHN WILHELM, Director DOMESTIC NEWS BUREAUS-Atlanta, Chicago, Cleveland, Dallas, Detroit, Los Angeles, Pittsburgh, San Francisco, Seattle, Washington, D. C. INTERNATIONAL NEWS BUREAU-Bonn, Brussels, Hong Kong, London, Mexico City, Milan, Moscow, Paris, Rio de Janeiro, Tokyo

PUBLISHER

EUGENE E. WEYENETH

ASSOCIATE PUBLISHER

BLAKE HUGHES

CIRCULATION MANAGER HENRY G. HARDWICK

ADVERTISING SALES MANAGER IAMES E. BODDORF

COMING IN THE RECORD

THE COMMUNITY COLLEGE: AN EMERGING BUILDING TYPE

For the first time next month, the RECORD will devote an entire Building Types Study on College Buildings to the "community college," that rapidly developing institution of higher education which provides two-year programs for (1) the high school graduate who intends to transfer to a fouryear college or university; (2) technical or vocational training; and (3) continuing education. Unlike the old "junior college," the new community colleges are located "where the students are," and are more generally nonresidential. Some of the new problems, and a variety of master planning solutions, will be presented in the Study.

ARCHITECTURAL OPPORTUNITIES IN 1968

The F. W. Dodge Construction Outlook for 1968 will provide the annual forecast of activity in building as well as nonbuilding construction-a preview of next year's architectural business trends.









ARCHITECTURAL RECORD (combined with AMERICAN ARCHITECT, ARCHITECTURE and WEST-ERN ARCHITECT AND ENGINEER), October 1967, Vol. 142, No. 4. Title ® reg. in U.S. Patent Office © copyright 1967 by McGraw-Hill, Inc. All rights reserved including the right to reproduce the contents of this publication either in whole or in part. Quotations on bulk reprints of articles available on request. Indexed in Reader's Guide to Periodical Literature, Art Index, Applied Science & Technology Index, Engineering Index, and the Architectural Index. Architectural Record is a McGraw-Hill publication, published monthly, except May, when semi-monthly, by McGraw-Hill Publications, a division of McGraw-Hill, Inc., 330 West 42nd Street, New York, New York 10036. James H. McGraw (1860-1948), Founder.

EXECUTIVE, EDITORIAL, CIRCULATION AND ADVERTISING OFFICES: 330 West 42nd Street, New York, New York 10036. Western Editorial Office: 255 California Street, San Francisco, California 94111. PUBLICATION OFFICE: 1500 Eckington Place, N.E., Washington, D.C. 20002; second-class postage paid at Washington, D.C.

OFFICERS OF McGRAW-HILL PUBLICATIONS: Joseph H. Allen, president; Bayard E. Sawyer, executive vice president; Robert F. Marshall, senior vice president—operations; vice presidents: John R. Callaham, editorial; John M. Holden, marketing; Paul F. Cowie, circulation; Angelo R. Venezian, production; Jerome D. Luntz, planning and development; Robert M. Wilhelmy, controller.

CORPORATION OFFICERS: Donald C. McGraw, chairman of the board; Shelton Fisher, president; L. Keith Goodrich, Robert E. Slaughter, executive vice presidents; Donald C. McGraw, Jr., senior vice president; John J. Cooke, vice president and secretary; John L. McGraw, vice president and treasurer.

Every effort will be made to return material submitted for possible publication (if accompanied by stamped, addressed envelope), but the editors and the corporation will not be responsible for loss or damage

SUBSCRIPTIONS: Available only by paid subscription. Publisher reserves the right to refuse nonqualified subscriptions. Subscriptions solicited only from architects and engineers. Position, firm connection, and type of firm must be indicated on subscription orders forwarded to Fulfillment Manager, Architectural Record, P.O. Box 430, Hightstown, New Jersey 08520. Subscription prices: U.S., Possessions and Canada: \$6.00 per year; other Western Hemisphere countries, to those who by title are architects and engineers, \$15.00 per year. Single copy price, \$2.00. Beyond Western Hemisphere, to those who by title are architects and engineers, \$15.00 per year for 12 monthly issues not including Mid-May issue. Subscription from all others outside U.S., Possessions and Canada et 12 monthly issues are including Mid-May issue. Canada for 12 monthly issues, not including Mid-May issue, \$24 per year

SUBSCRIBERS: Address change of address notice, correspondence regarding subscription service or subscription orders to Fulfillment Manager, Architectural Record, P.O. Box 430, Hightstown, New Jersey 08520. Change of address notices should be sent promptly; provide old as well as new address; include zip code or postal zone number if any. If possible, attach address label from recent issue. Please allow one month for change of address to become effective.

UNCONDITIONAL GUARANTEE: The publisher, upon written request, agrees to refund the part of the subscription price applying to the remaining unfilled portion of the subscription if service is unsatisfactory

OTHER McGRAW-HILL SERVICES TO THE BUILDING AND CONSTRUCTION INDUSTRY: Chicago Construction News—College and University Business—Construction Methods and Equipment—Daily Construction Revos—Conege and Oniversity business—Construction Methods and Equipment—Daily Construction Reports (Los Angeles)—The Daily Journal (Denver)—Daily Pacific Builder (San Fran-cisco)—Dodge Construction Statistics—Dodge Mailing Service—Dodge Reports—Dow Building Cost Calculator—Engineering News-Record—Home Planners' Digest—Hospital Purchasing File—House & Home—The Modern Hospital—Modern Nursing Home Administrator—The Nation's Schools—Real Estate Record & Builder's Guide—Sweet's Catalog Services—Sweet's Canadian Construction Catalogue Services

ARCHITECTS AND DRAWINGS; WILL THERE BE A CHANGE?

My architect friend's charge—next page, two months ago—that "architects are trained to draw, but not to think," has bothered me a little. You may remember that I parried his thrust by saying that architects were trained to draw in order to encourage creative thinking. But there are certain aspects of his thought that lead to further speculation.

It is difficult to imagine an architect who was not trained to draw. I am sure my friend, himself an architect, had no such thought. What he obviously meant was that an architect tends to substitute drawing for thinking. Or, to put it even more sharply, he tends to start drawing too early, before the thinking is properly rounded out. Here is where the questions begin: and the possibility of change.

How about the computer, for one thing? We all have heard about computers which will do actual drawing of plans in two dimensions; will turn a twodimensional drawing about and show you what the three-dimensional object drawn would look like from the other side; or will complete or refine a casual sketch. Or a computer might show you various alternatives, and cost them out for you. Or it might extend a drawing of some detail—like an egg-and-dart design —endlessly.

It seems obvious that, while these are present possibilities, they remain in the future for most architects' offices. But certainly one can expect that many of the reasons for the continual sketching or mechanical drawing will be obviated by computer techniques, or graphic developments of other kinds. It is difficult to imagine a complete set of working drawings made by a computer, or beautiful renderings, or presentation drawings, or what not. But mechanical devices will do—or already have done many of the preliminary visual tasks while the scheme is in design.

It is doubtful, in any case, if any mechanical gadget is ever going to dilute an architect's downright love of a good drawing. Whatever it be—perspective, isometric, plan, section, anything—an architect responds to a beautifully executed drawing. And my friend found a hazard here.

That fondness for drawings might tend to block mental processes. How many hours I have spent in architects' offices, through many years, looking at their wonderful drawings! An editor soon learns that his visit is the occasion for pulling out those handsome drawings. And that there is a ritual about it. Not that I regret it; that is what an editor calls on an architect for, to see what he is doing, so naturally he is soon looking at drawings. What I mean is that conversation takes some odd twists, when you must stop to admire drawing skill. It is like the conversational break when a grandmother pulls out the snapshots.

And the charge is that such breaks disturb the serious thinking processes about the design of a building. There is always the temptation to start drawing out some preliminary suggestion, which then tends to take on too much substance just because it is there in the drawings. When it becomes necessary to change something, the designer tends to save what he can of his drawings. Yes, we know all about that effort in an editorial office. I mean about writing. You get fond of anything you spend so much time over. You find yourself becoming committed, just by the act of setting it down. Reminds me of the lady chatterbox, who replied, when somebody asked her if she ever stopped to think, "How do I know what I think until I hear what I have to say?"

Architects have a block—I have complained about it before—on communication. They feel that communication is done with drawings; whereas what it amounts to is that you communicate by drawings with other architects, but not with clients. For clients you draw just to impress them, not to communicate with them. Try the telephone. And get things settled; then draw.

There is another fixation here: that you get paid for drawing. It is the making of drawings that takes time, and time is what you are selling. All very simple. True, you must draw when you get things agreed upon, but clients don't pay for drawings: they buy a building design.

What is different about it (neglecting the computer)? Why, it's the general speed-up in all communications. Clients have been wised up (or so they think) by reading or seeing or viewing pictures of everything around the globe. Your beautiful drawings are likely to be just one more example of today's graphic art, that is, unless they represent a real solution. It has been something more than 600 years since Giotto qualified himself as an architect simply by drawing a perfect circle in one grand swoop.

I hope architects will always do beautiful drawings—our magazine loves them—but it is a simple fact that their power to impress the world is shrinking. —Emerson Goble



"Of course I fed it the right data— Call IBM and hurry!"

Please don't file me away; at least while I'm alive

The gruesome thought suggested by that headline has always been, in a way, a guiding principle for my wife and myself in any selection of living quarters. We haven't always been confirmed suburbanites, but from earliest days together we have always agreed that "home" had to have something individual about it. And for all we have been hearing lately about megastructures and so on, one architect still believes in our theory.

He is Paul Rudolph, being interviewed by Art In America. He has this unique concept of an apartment house:

"Most apartments are thought of in terms of packages into which everything is shoved. Indeed most buildings today are thought of as packages. I don't think of them that way. I think that traditional housing has always shown the individual living unit, and quite often the individual room, very clearly. And this has broken it down in scale and made it quite human. You are able to relate yourself to, well, where you live. You don't live in a box. So the intent [he is describing his proposed Stafford Village, in Virginia] is that one sees the individual living units, which are put together in a multiplicity of ways."

Some architects still remember the word "scale," and still relate it to the word "human."

One-to-one-to-one windows and Mies is the only one

Still quoting Paul Rudolph, in Art In America, just for fun:

"We used to think in this country that the curtain wall, or the one-to-oneto-one-to-one arrangement of windows, which of course Mies van der Rohe has done better than anyone else, would become the vernacular of architecture, even the anonymous architecture. In point of fact, as far as I can see, only Mies has ever been able to handle it-almost no one else has. In a sense it becomes the most demanding of all systems, and even in Mies' hands, when you come to such things as getting a garage door into the Seagram Building, it looks as if the whole building is having hiccups, because the door size for the automobile entrance is very different from anything else. So actually, curtain-wall architecture is really the opposite of vernacular architecture."

It's all very confusing, in the vernacular, that is.

Condominium sets new status for living—or so it says

We have a long release from a Los Angeles builder who tells us in solemn terms that "professional people, executives and business owners are moving into condominiums and town houses in greater numbers than other income groups." Great, great news! It's like saying that people with more money spend more money.

The release is an obvious attempt to put condominum living on a status plane. It is billed as a joint study by the National Association of Home Builders and the Urban Land Institute, and they do seem to make a fact of the rising status of such developments, especially those complete with recreational facilities, and care-taking services. One interesting point was that distance to work didn't seem to be much of a factor. People go to the best condominium just like they go to the best suburbs.

New York to study spaces, but how about getting paid?

New York City is nicely snarled up over some determined efforts by the city administration to improve parks and other outdoor spaces. The city is planning a \$55,000 study by Lawrence Halprin & Associates, of San Francisco, for which Mayor Lindsay announced the objectives:

"We have given new emphasis to the quality of living in New York by stressing the vital necessity for highquality design. The careful placement of buildings, tree planting, lighting and 'street furniture' will create a more intimate and beautiful environment. The study will assist us in meeting these goals."

The trouble is that the announcement was somewhat diluted by the City's controller's office, which refused to pay for previous services of Halprin, Marcel Breuer and Kenzo Tange. It seems two of them are not registered architects in New York. And that the silly fellows started work before the contracts were properly signed, and seem to expect to be paid for this early work. Or, maybe the Mayor's office just did not clear all the red tape with the controller's office.

If you just happen to smell a bit of politics around here somewhere, you are so right. And I personally am afraid my cynic's badge is again coming out of the drawer. —E. G.



SONICWAL®

Silently at work in your church, classrooms, office, club, dining room...wherever you need space divided Acoustical class 38 in wood or Formica® clad



PANELFOLD WOOD FOLDING DOORS AND PARTITIONS, 1090 E.17 St., Hialeah, Florida SEE SCALE/4 SCALE/8 SCALE/12 SONICWAL STC 38 IN SWEET'S 17j Pa AND 13d Pa





Key Savings & Loan Association, Denver, Colorado Architect: Charles Deaton

© American Saint Gobain 1967

A curving concrete shell pierced for

ASG Bronze plate glass and Starlux® clear plate glass serve functional roles in futuristic bank. • Denver architect Charles Deaton conceived this striking building as a free-form sculpture. After modeling the basic

spiral shape in clay, he sliced off part of the shell with a knife to create a large oval window. A twist of the modeling loop produced a small "V"-shaped window on one side. Still another cut, and a curving soffit took shape over the entranceway. • When the building was realized in concrete, the oval aperture (below), because of its southern exposure,

was glazed with ASG Bronze plate glass. Its subtle hue significantly reduces glare and brightness and adds

light and views with glass by ASQ

warmth and richness to interior colors. • The rest of the building is glazed, inside and out, with ASG's clear Starlux twin-ground, polished plate glass. Walls of Starlux two stories high follow the curve of the con-


> crete shell and bring natural light to the main banking floor. Interior offices on the main and upper levels are walled with Starlux, creating an unexpectedly light and airy look in this sculptured building. • If you would like complete information on Starlux clear plate glass.

ASG Bronze plate glass and the complete line of architectural glasses manufactured by ASG, write: Department D10, American Saint Gobain Corporation, P.O. Box 929, Kingsport, Tennessee 37662.





LACLEDE JOISTS HAVE CHIEF SUPPORTING ROLE IN LARGEST FOOD STORE EQUIPMENT PLANT



This is the new home of Hussmann Refrigeration, Inc., Division of Pet Incorporated, the world's largest manufacturer of food store equipment-coolers, shelving, check-outs and refrigeration machinery.


The new plant and office, biggest in the industry, covers more than 800,000 square feet—almost 22 acres—on a 75-acre site that includes parking space for 2,000 automobiles.

To obtain maximum economy in the roof and floor spans of the structure, which is a quarter mile on each side, the builder used Laclede Straight Chord Steel Joists, both standard and composite types. Reduced construction time resulted from the easy handling and placement of the joists.

Austin Co. of Des Plaines, III., engineered the big project in suburban St. Louis. Stupp Bros. Bridge and Iron Co. was the structural steel contractor.



For more data, circle 8 on inquiry card



FLUROPON[®] By DeSoto

Long-Life Architectural Metal Finish... beautifies, shields exterior metal surfaces 20 years or longer




1700 S. Mt. Prospect Rd., Des Plaines, Illinois 60018




Fluropon coated metal building shapes and panels are currently available to fulfill any design requirement...including snap-on window trim shown at left. FLUROPON gives color and long life under even the toughest exterior conditions.

Take a good look at **FLUROPON** if you want your building to look the way you designed it... for a long time...20 years or longer.

Fluropon is a colorful fluorocarbon coating which sheds dirt, is impervious to most corrosive atmospheres. Rain cleans it—detergents can't harm it. You can specify Fluropon with the knowledge that your client will be enthusiastic about your selection for many years to come. Colors to meet any design need. Applicable to many uses where other coatings are inadvisable. Write for all the facts—take a long look.



Window walls, sliding glass doors and frames, balcony railings and all exterior metal surfaces of Three Rivers apartments (shown at left) are coated with Fluropon to assure long life and provide design highlights on an otherwise unrelieved expanse of masonry.



Fluropon is a fluorocarbon coating fused to steel or aluminum to form a highly protective, durable finish. Other examples of metal buildings components that can be Fluropon beautified and shielded for long life include: louvers, fascia, trim, gravel and insulation stops, gutters, expanded and perforated metal, roofing and many, many more.

SPECIFICATIONS:

All exposed exterior metal (aluminum and/or HDG steel)including panels, spandrels, columns, supports, mullions, leaders, fascias, copings, louvers, battens, screens, flashing, jambs, sills, fenestration and hardware as applicable and as detailed—shall be chemically cleaned, pre-treated (primed in the case of HDG steel) and coated with Fluropon as manufactured by DeSoto, Inc. Fluropon must be applied by an experienced processor in accordance with Fluropon fusion process instructions printed by the manufacturer. Colors as selected by the architect. (Long-form specifications available on request.)

Fluropon coated aluminum or hot dipped galvanized steel panels, louvers and window wall components are commercially available from:

BUILDINGS & BUILDING PANELS Aluminum Company of America Alply Products Division 1501 Alcoa Building Pittsburgh, Pennsylvania 15219 Aluminum Company of Canada, Limited P. O. Box 6090, Montreal 3, Quebec, Canada The Binkley Company Building Products Division P. O. Box 70, Warrenton, Missouri Inland Steel Products Co. P. O. Box 393, Milwaukee, Wisconsin 53201 Kaiser Aluminum & Chemical Sales, Inc. 300 Lakeside Drive, Oakland, California The R. C. Mahon Co. **Building Products Division** 6565 East Eight Mile Road, Warren, Michigan 48091 Pasco Steel 1301 Lexington Avenue, Pomona, California 91766 Plasteel Products Corporation McAdams Avenue, Washington, Pennsylvania Rheem Dudley Buildings A Division of Rheem Manufacturing Co. A Division of Rheem Manufacturing Co. 14001 South Garfield Avenue, Paramount, California H. H. Robertson Company Architectural Products Division Pittsburgh, Pennsylvania

Elwin G. Smith & Company, Inc. 100 Walls Street, Pittsburgh, Pennsylvania 15202 Soulé Steel Company 1750 Army Street, San Francisco, California 94119 Stran-Steel Corporation P. O. Box 14205, Houston, Texas 77021 Walcon Corporation 4375 2nd Street, Ecorse 29, Detroit, Michigan George D. Widman, Inc. 17823 Evelyn Avenue, Gardena, California 90247

WINDOWS, LOUVERS AND ACCESSORIES The William Bayley Company 1200 Warder Street, Springfield, Ohio Blomberg Building Materials 1453 Blair Avenue, Sacramento, California Construction Specialties 55 Winans Avenue, Cranford, New Jersey 725 Twin Oaks Valley Road, San Marcos, California 895 Thermal Road, Port Credit, Toronto, Canada 0. 0. McKinley Company, Inc. P. O. Box 55265, Indianapolis, Indiana 46205 Metal Trim, Inc. Box 632, Jackson, Mississippi Porce-Len Incorporated 31 Haig Street, Hamden, Connecticut 06514 Contact your Fluropon

Contact your Fluropon Representative At DeSoto, Inc. Offices : 8600 River Road, Pennsauken, New Jersey 08110 609-665-6700 1034 S. Kostner Avenue, Chicago, Illinois 60624 312-632-3700 Fourth & Cedar Streets, Berkeley, California 94710 415-526-1525 Forest Lane & Shiloh Rd., Garland, Texas 75041 214-276-5181 10 East 40th St., New York, New York 10016 212-689-7717



Chemical Coatings Division 1700 S. Mt. Prospect Rd., Des Plaines, Illinois 60018


4 wheel drive

Each Grant 7000 Sliding Door Hardware carrier has four wheels. Eight per door. Sixteen wheels supporting a pair of by-passing doors. Just one uncommon feature in a very unusual line of hardware.

The 7000 line boasts innumerable other characteristics which help make it the most specified sliding door hardware. These include: rocker arms insuring constant wheel-track contact, non-dust collecting tracks, balanced load distribution, nylon wheels, ball-socket suspension principle for misalignment compensation.

More features are shown in the Grant catalog. It's yours for the asking.

GRANT PULLEY & HARDWARE CORPORATION / 9 High St., West Nyack, N.Y. / Los Angeles, Calif.



For more data, circle 10 on inquiry card

SEAMLESS FLOORING By Sonneborn

Long Lasting · Manufacturer Installed · Economical Assured Quality · Minimum Maintenance · Non-Slip







Why your clients will be impressed when you specify SEAMLESS FLOORING by SONNEBORN

A. Easy to maintain—Less maintenance than any other type of flooring you can specify . . . lower maintenance costs.

Because it's seamless, Sonneborn flooring gives your client unbroken, easy-to-keep-up beauty. No seams to trap dirt.

There's no problem keeping Sonneborn Seamless Flooring shining clean. Sweeping or clear water rinsing will restore the floor after even the heaviest daily traffic, with occasional cleaning or brightening.

B. Easy to use - Sonneborn Seamless Flooring has such over-

all versatility that you can design with effective beauty for any decor.

With a range of 22 basic colors that can be mixed in any proportion and accented with colored or metallic highlights, you can design a floor that's compatible with any decor.

C. Easy to live with—The finished floor takes heavy traffic in stride—even stiletto heels—no bothersome permanent indentations as with other resilient flooring. If floors are accidentally gouged or damaged, repairs are easily made.



Seamless Flooring's elasticity gives cushion-comfort underfoot. Acoustical effect muffles and reduces noise. The inherent resilience plus pleasing texture promotes firm footing and slip resistance. Its thermal insulating quality is another aid to foot comfort.

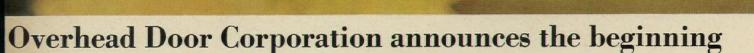
D. Manufactured and installed by Sonneborn—From raw materials to manufacture to final installation, Sonneborn controls the entire Seamless Flooring operation. We take full responsibility for the installed job. All Seamless Flooring work is under complete supervision of our full-time staff of specially trained Sonneborn Technicians. This is your single source of undivided responsibility.

To make it completely clear on our responsibility, you have it in writing as to where we stand concerning the final flooring installation. It's all spelled out with no problems of "who's responsible for what." Sonneborn takes responsibility for the complete job—*installed*.

E. Easy to get—Sonneborn Seamless Flooring can be applied at a cost competitive with any other fine flooring . . . your clients' best long term value.

For a free illustrated brochure in full color on Sonneborn Seamless Flooring plus more information on our "single point of responsibility" contract, write today.







Solid state, portable transmitter opens and closes garage door automatically by radio control from your car.

Think about how your custom home designs can be improved by including a garage door that can actually contribute to the overall beauty of the home. The "OVERHEAD DOOR" electric, the door that opens and closes by remote control can do this for you. The "OVERHEAD DOOR" is available in literally hundreds of beautiful designs encompassing every architectural style and treatment. That's why we call it the

"gracious" garage door. They are available in standard widths up to 18 feet and custom-engineered in special sizes, giving you greater design flexibility. Give your imagination free rein; we can supply the perfect garage door for any home you design! You can specify The "OVERHEAD DOOR" electric with total confidence. It's rugged. No other door in the industry has so many quality construction features. Of course,



of the gracious garage door era.

it's only natural that we build the best garage doors in the world; we invented them. Every door we sell we also install. To make sure it's done right. Then we back it with a full one-year warranty on both workmanship and material. When you specify The "OVERHEAD DOOR" you can count on fast, reliable installation and service. There's a factorytrained distributor of The "OVERHEAD DOOR" within minutes of almost any job site in the country. You're in the gracious garage door era. Why not take full advantage of it? The "OVERHEAD DOOR" electric can lend an inspiring new latitude to your design possibilities. Worth investigating, don't you think? For more information about the men who stand behind The "OVERHEAD DOOR", please turn the page.

For more data, circle 12 on inquiry card

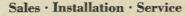


OVERHEAD DOOR CORPORATION General Offices: Dallas, Texas 75202 Manufacturers of The "OVERHEAD DOOR" and electric operators for residential and commercial buildings



The men standing in back of The "OVERHEAD DOOR" also stand behind it.

Next to the product we sell, these men are our pride and joy. They're door men, factorytrained specialists who are eminently qualified to help you select the door or doors best suited for any application; commercial, industrial, or residential. We make doors of wood, steel, aluminum, and fiber glass in any size to fit any opening. Specify The "OVERHEAD DOOR" electric and you put the vast technical knowledge and experience of these men to work for you. Your client will appreciate it. And he'll remember it. Always specify The "OVERHEAD DOOR". It's the door you can stand behind, because we do. For full details call your local distributor. He's listed under "OVERHEAD DOOR" in the white pages of your phone book. Or, refer to our catalogue in Sweet's Architectural File. Another open and shut case for The "OVERHEAD DOOR". For more information about The "OVER-HEAD DOOR", please turn back one page.





OVERHEAD DOOR CORPORATION • General Offices: Dullas, Texas 75202 • Manufacturers of The "OVERHEAD DOOR" and electric operators for residential and commercial buildings

FOR THE BOLD LOOK, THE CROWNING TOUCH: NEW FLAIR FITTINGS BY KOHLER

Flair...far and away the most elegant fittings ever offered as part of a regular line. *Flair*...a gem-like blending of acrylic and brass. *Flair*...now available from Kohler in four decorator choices: amber with polished brass; charcoal, white or clear with chrome.

> Flair fittings provide the crowning touch for Kohler's "Bold Look" color schemes, vividly portrayed in this year's consumer advertising. Here is Flair trim in white and chrome, fitted to an Antique Red lavatory.

Charcoal against blue, a handsome pairing. Used with Kohler Accent Color lavatories—in any of five sprightly shades—Flair fittings afford the "just right" finishing touch.


Here's a rich combination: amber on polished brass. Particularly effective when matched with Kohler's "go-with" color of the year...Avocado! Flair fittings boast traditional Kohler excellence all the way. Diamond-bright acrylic. Highest quality brass. Superb craftsmanship. Pictured: clear on Blueberry.



KOHLER OF KOHLER

the Bold Look for '67/Kohler Co., Kohler, Wisconsin For more data, circle 13 on inquiry card





Manufacturers and Traders Trust Company Bank Building, One M & T Plaza, Buffalo, N. Y. Architect: Minuro Yamasaki, Detroit, Michigan General Contractor: John W. Cowper Company, Buffalo, N. Y. Subcontractor: Buffalo Acoustical Corporation.

Can there be empathy between ceiling tile and unique architectural design?

This new bank building presents visual delights to the viewer through the delicate beauty of the facade. But step inside. The continuity of design manifests itself in every aspect of spatial control including the acoustical ceilings.


Gold Bond[®] Travacoustic in the fine-fissured "Abbey" style identifies itself with today's architectural design. The exclusive Travacoustic[®] production process was easily adapted to meet the architect's requirements for custom sizes. The effect is a blend of function and subtle texture in concert with the architectural theme.

The freedom to create through the medium of building products depends on product flexibility. So meet Travacoustic Abbey, the empathic ceiling tile.

Write today for the Gold Bond Changing Spectrum of Ceiling Systems, Travacoustic Abbey issue. National Gypsum Company, Department AR-107C, Buffalo, New York 14225.



For more data, circle 14 on inquiry card



Give me a room with some guts



Give him PACE by Simmonsit'll handle the pre-game calisthenics

"Horse" Fitzgibbons doesn't know much about interior design. But he knows what he needs in his room —tough furniture—the kind that can hold its own day after bruising day.

So give him new Simmons PACE, the dormitory furniture designed to take on the "Horses" for years to come, while providing all the comfort, room and practical working area a student needs.

PACE systems capitalize on every

inch of floor space, often freeing up enough for additional rooms. The Wall-a-Bed[®] is a real space saver and features the famous Beautyrest mattress for full comfort and longterm durability.

Seven standard wardrobes can be used individually or in a variety of combinations. They can be assembled by unskilled laborers in minutes for a considerable savings in labor costs. Available in Contemporary, Traditional or Elite styles, PACE cabinets, dressers, desks, bookcases and chairs are both functional and comfortable for the student. They're tough, built to take abuse for years.

Simmons PACE represents true value for the school and freedom for the architect/designer.

Call your Simmons representative for full information, or write directly to us.




For modern hospitals with critical traffic flow

NORTON CLOSERS CONTROL DOORS -

Hospital doors with complete functional control can also be attractive. With Norton[®] Closers you can select control for the particular hospital need and traffic flow and still need not compromise architectural esthetics.





EASY MOVEMENT OF PATIENTS AND SUPPLIES

with Norton Delayed Action Door Closers. When a door is opened, it remains open for an adjustable period of time, 15 to 60 seconds. Patients can be moved through with ease. Employees can move supplies, food, and medicines quickly. In many cases, the need for two employees is eliminated. For patient rooms, wards, supply rooms, kitchens, corridors, therapy, and X-ray rooms.

AUTOMATIC RELEASE FOR MAXIMUM FIRE SAFETY

with Series 6900 electromagnetic door holder. Wings, corridors, wards or any area can be sealed automatically with the automatic door release. Listed with Underwriters Laboratory, this unit is compatible with all approved fire and smoke detectors. When smoke or fire exists, all doors close; if power fails units fail safe. Series 6900 for 12, 24, or 120 volt systems.

NOT DESIGN



EXTRA SAFETY FOR TRAFFIC AND DOORS


with Norton Series 6100 Uni-Trol Controls. Safety for door and frame from the shock-absorber spring in the soffit plate; this combination door closer and door holder absorbs the shock of repeated openings. Safety for normal traffic by completely controlling the door during opening and closing. And when holder is engaged, keeps the door out of the way of heavy traffic. Ideal for main entrances, cafeterias, emergency wards, service entrances or wherever traffic is heavy.



PATIENT SURVEILLANCE FROM THE CORRIDORS

with Norton Hospital Hold Open Closers. You know what your patients are doing without entering the room. No need to open the door and disturb them. Patient room doors are held open at 45 degrees for observation, 15 degrees for ventilation, and 90 degrees for easy entrance and exit. Regular Surface Closers; Two-Point Hold Open at 15 degrees and 90 degrees with Series 1600.

The features described above are available with most of these popular Norton Closers. See your Norton Representative or write for Manual HC.



SERIES 1600 CLOSERS



SERIES 7000 CLOSERS



REGULAR SURFACE CLOSERS



SERIES 6900 DOOR HOLDERS

1153



NORTON[®] DOOR CLOSER DIVISION 372 Meyer Road, Bensenville, Illinois, 60106 77 Carlingview Drive, Etobicoke, Ontario, Canada

For more data, circle 16 on inquiry card

make your facades impressive and inviting with MEDUSA WHITE





Lord & Taylor Department Store, Falls Church, Va. Architect: Michael G. Kasin, Annandale, Virginia. Planners & Designers: Raymond Loewy & William Smith Assoc., New York, N. Y. Gen. Contractor: Allen Bros. & O'Hare, Memphis, Tenn. Medusa StoneseT Masonry Cement: Hudson Supply & Equip. Co., Washington, D.C. Split Block By: Baltimore Concrete Corp., Baltimore, Md. The modern, popular split block facade of this fashionable department store imparts a feeling of dignity and welcome to approaching clientele.

Concrete masonry units made with Medusa White Portland Cement like this split block provide you with free design versatility in color — shape — texture and size to interpret better the purpose of the building. And at the same time you give your client economy — reduced maintenance — complete fire safety — and beauty that increases with age. Ask your concrete products producer about Medusa White units or write us direct at P. O. Box 5668, Cleveland, Ohio 44101.



Hot and bothered over which air conditioning to specify? **Cool it – with Payne**

AS SPECIFIED — Quality that protects your reputation! Payne's superior design combines with reliable components and careful assembly to assure each Payne unit performs as promised. Backing this up, a strong, reliable warranty from a company in business to stay.

AS SPECIFIED – Installation by professionals with service back-up! Payne dealers are Air Management Specialists. Men who are in the air conditioning business full time ... who know their equipment and how to install it to save you time and money. Men who are prepared to provide back-up fast



and competent service you can count on.



PECIFIED - Equipment each job, for a lete-choice line! compact units tween sizes - or units nough (alone or in ples) to handle almost ind of job. Split ms, all gas, all electric, electric combination that cool and heat. e it - Payne has it.



AS SPECIFIED — A name brand that commands customer acceptance! Payne is a name that's respected — by both builders and their customers. They've seen Payne advertising, they know Payne's reputation. When you specify Payne, you make the builder's selling or rental job easier — and his customers or tenants happier.

Want more reasons to pick Payne? Just fill in the coupon and we'll rush all the facts about Payne heating and air conditioning to you.




To: The Payne Company Department Number J 855 Anaheim-Puente Road La Puente, California 91747

Send full information on Payne Heating & Air Conditioning - its adaptability and its reliability.

Name	APR-A		
Company Name		1000	
Address			
City	State	71	

For more data, circle 18 on inquiry card

Zin



Lower initial cos in Union Bank Square?

Union Bank Square, in Orange, California, is a dramatic example of the economy of All-Electric buildings.

The All-Electric Central Tower is a six story office building, steel curtain wall construction, with 84,000 sq. feet of gross space. It was completed in August of 1966.

Right next door is the North Tower, a non-All-Electric building of similar construction and the first building in the complex to be erected.

Calculated on a per-square-foot-basis, the combined overall initial, operating and maintenance costs for the All-Electric Central Tower are lower. Electric strip heaters in the ducts and refrigerated electric air conditioning accounted for significant savings in first cost. Annual operating costs are just under 25 cent per sq. ft. per year. Maintenance time on the spac conditioning system in the Central Tower is two thirds less than in the North Tower.

Canal-Randolph Corporation, owner and oper ator of Union Bank Square, has found that claims for All-Electric buildings are proven in practice

That's why the third building in the complex the twelve story South Tower, will also be all elec tric. Scheduled completion date is July of 1968 and leasing operations for space in this luxury office building have already begun.

We can give you hundreds of other case histo ries of low annual cost of All-Electric buildings Write Marketing Engineering, P.O. Box 62, Ter minal Annex, Los Angeles 90051.

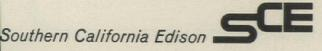
and total annual cost All-Electric Central Tower

Central Tower, Union Bank Square, Orange, California. A Canal-Randolph Property

Building Profile

GENERAL DESCRIPTION Six-story building 84,000 square feet office tower Steel curtain wall construction


OPERATING COSTS Total electric Operating Costs – 25¢ per sq. ft. per year



ELECTRIC LOAD

Connected lighting and miscellaneous load – 250 KW Electric space conditioning equipment – Cooling – 300 Tons Heating – 374 KW Electric Water Heating – 15 KW

SPACE CONDITIONING Double-duct electric heating and cooling system



SPECIAL INTRODUCTORY OFFER

Home owner's Record Book & Guide

GIVE THIS HANDSOME, LOOSE-LEAF BOOK TO YOUR NEW HOME-OWNERS — IT'S DESIGNED TO HELP THEM WITH DAY-TO-DAY MAINTENANCE PROBLEMS AND WITH ESSENTIAL RECORD KEEPING.

IT INCLUDES-

CONVENIENT FORMS FOR RECORDING HOME PURCHASE DATA ... REPAIR AND IM-PROVEMENT COSTS ... TAX AND MORTGAGE PAYMENTS ... WARRANTY DATES ... YEAR-TO-YEAR UTILITY CHARGES ... INSURANCE DATA, ETC.

★ USEFUL INFORMATION ON HOME MAINTE-NANCE PLUS REPAIR TIPS ON LAWN, TREE AND SHRUBBERY CARE ... IDEAS FOR PRE-SERVING AND IMPROVING THE VALUE AND BEAUTY OF A NEW HOME.

IT HELPS YOU-

- · CREATE GOOD WILL
- ADD A PERSONAL TOUCH TO YOUR MER-CHANDISING

THIS UNIQUE BOOK IS YOURS ON A FREE EX-AMINATION OFFER FROM

HOUSE & HOME PLANNER'S DIGEST

A unique publication distributed daily to new home-planning families reported by F. W. Dodge giving manufacturers an opportunity to offer their product literature to over 50,000 prime prospects annually.

To obtain a
copy of the
HOMEOWNER'S
RECORD BOOK
& GUIDE
for FREE
examination
and approval,
fill in and mail
this coupon

HOUSE & HOME PLANNERS' DIGEST 330 West 42nd Street, New York, N.Y. 10036
Please send me the HOMEOWNER'S RECORD BOOK & GUIDE for 10 days free examination. In 10 days I will remit \$6.95 plus any local tax and postage. Otherwise, I will return the book postpaid.
NAME
ADDRESS
CITY CTATE 71D


For more data, circle 19 on inquiry card

AMES CON

SHELVING DIVISION 1001 Dempsey Road • Milpitas, California 95035 SPECIALISTS IN STEEL LIBRARY SHELVING

Since 1910

A SUSPENDED ROOF OF CONGRETE



OAKLAND STADIUM COLISEUM COMPLEX—Oakland, California Architect & Engineer: Skidmore, Owings & Merrill, San Francisco General Contractor: Guy F. Atkinson Company, South San Francisco Concrete Supplier: Pacific Cement and Aggregates, Oakland

A distinct highlight of the new Oakland-Alameda sports coliseum complex is this unique suspended roof system used on the arena. The roof is comprised of ninety-six 2½" diameter steel cables radiating from a 45' diameter steel tension ring, at the center, to a 420' diameter concrete compression ring. Each cable supports a lightweight concrete stiffening rib manufactured with Basalite lightweight expanded shale aggregate. The ribs were precast in segments, lifted into place and joined with cast-in-place lightweight concrete closures.

In addition to the effect of dead load reduction on the entire structure, achieved through the use of Basalite lightweight aggregate, there is the distinct construction advantage of allowing the ribs to be cast in larger segments without exceeding the load capacity of erection equipment and requiring fewer closure connections; all adding to the cost saving advantages of Basalite.

Write or call Basalt for technical assistance and data. Basalt Rock Company, Inc., Aggregate Division, Napa, California 94558. Phone 707/226-7411.





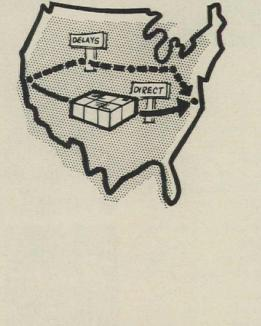
QUALITY through Research and Control

"Basalite"-trade name of Proven Quality




For more data, circle 20 on inquiry card

ZIP CODE SPEEDS YOUR PARCELS



- 1. Packages are shipped by more direct route.
- 2. They are handled fewer times.
- 3. There is less chance of damage.





Three cheers for the elderly...

and their nurses.

Elderly patients sometimes have trouble using bathroom fixtures. As nurses who have to help them know. Now American-Standard offers three special fixtures—designed for the needs of older people.

Chair-height Cadet* toilet.

This elongated-bowl toilet is 18" high, which is about 4" higher than usual toilets. A boon to patients who have trouble raising their bodies. Permits direct wheelchair transfer with minimum risk. Extralong bowl design puts more area under water for increased sanitation, allows for a larger, more com-

+ TRADEMARK AR&SS CORP. PATENT PENDING

fortable seat. Quiet siphon-jet flushing action; available in six decorator colors plus white.

Wheelchair lavatory.

The chair with seated patient rolls right under this big 20" by 27" lavatory of easily sanitized vitreous china. Water on the side and front edges drains back into the concaveshaped bowl. Flat back ledge is punched for 12" centers (for wrist handles) and 4" centers for Push-Pull* single-control fitting.

Perineal Bath[†].

Bathes the patient in clean, running

water of predetermined temperature. Has the back, arms and contoured seat of a chair—the patient sits comfortably and securely without need for constant supervision. Easily sanitized vitreous china. Obsoletes the old-fashioned sitz bath with its awkward crouching and rapidly cooling pool of soiled water.

Look to American-Standard for products that make life a lot more cheerful for both patient and staff. See your American-Standard representative for more information, or write American-Standard, 40 West 40th Street, New York, N.Y. 10018.



Executone is in Labor.

And in Surgery. And in Central Supply. And in the Boiler Room. And, of course, in the "Where's my nurse?" Department.

There's more to Executone hospital communications than two-way intercom between nurse and patient.

There's instant communication with other nursing areas and all hospital service departments.

And pocket paging, hospital sound systems, administrative and departmental intercom.

And doctor's register, physiological monitoring, patient entertainment, security monitoring.

With Executone, your client gets advanced engineering concepts plus the experience that comes with installations in thousands of hospitals. The man from Executone helps you plan the system and takes full responsibility for installation. And he provides local service around the clock. Call him for consultation on all phases of hospital communications.

Or, write Executone Inc., Dept. Austell Place, Long Island City, N.Y. In Canada: 331 Bartlett Ave., Toronto.

Insurance companies pledge \$1 billion for capital investment in ghettos

Responding to a plea from President Lyndon Johnson urging that the private sector of the economy involve itself in helping to solve urban problems, the Institute of Life Insurance, a trade association of 348 companies, announced last month that it will make available through individual companies, on a *pro rata* basis relating to assets, \$1 billion for capital investments to be used for "housing and getting industry into the hard-core ghetto areas of our country."

The funds will be used for capital investments that the insurance companies "would not otherwise be making" in housing, industrial enterprises and hardcore ghetto areas. The new money will be in addition to the normal investment of the insurance companies and, with FHA support, is intended for investment in "high risk areas."

The funds will be dispensed at the outset within existing programs, largely through FHA, with emphasis on rent supplement programs. The funds will be invested on a decentralized basis, with each insurance company working with each individual sponsor or project builder under such terms as section 221 (d) (3) and 221 (d) (4) of the housing act.

Just eight days after the insurance company participation was announced at

Architects receive grant to study "humane" urban design

Architects Paul Rudolph, Ulrich Franzen and I. M. Pei, as a result of a grant from the Ford Foundation, will each undertake "to explore the esthetic and humane—as distinguished from the primarily technical—dimensions of a major—and actual —problem in urban design."

The two-year studies by Mr. Franzen and Mr. Rudolph, of two real areas in New York City, will be assisted by a Ford grant of \$488,000 to the American Federation of Arts, Inc., while Mr. Pei's plans for his project are now under discussion with the Foundation. The purpose of the grants will be for the architects "to search out new concepts of physical form that are more livable and workable than those produced by traditional practice."

Mr. Franzen's project will be a study of the entire length of Lenox Avenue in Harlem, a 200-foot wide, 35-block-long boulevard which serves as a commercial and institutional focus for a large segment of the community. His purpose will be to seek ways of making it a more vital and integral part of the residential areas that adjoin it.

Mr. Rudolph will study the area along and adjacent to Canal Street, in Lower Manhattan, a proposed route for a Lower Manhattan Expressway. He will explore how such a highway, properly conceived, could complement and reinforce the quality of adjoining areas rather than having a blighting influence as is too often the case.

The bulk of the funds will go towards preparation of large-scale models, renderings, photographs and explanatory materials, which will be presented as an exhibition at the Whitney Museum of American Art in New York City, which will later be circulated for four years throughout the nation, and towards publication of the materials.

Potomac task force calls for unified conservation effort

A multi-disciplinary task force headed by Arthur Gould Odell, Jr., past president of the American Institute of Architects, has called for Congress to establish a Potomac Development Foundation. The Foundation, which would be funded by Congress over a five-year period at \$50 million per year, would be responsible for restoration of the Potomac river basin in Washington, D.C., as a national treasure and as a model for the entire country.

The task force, assembled two years ago by the A.I.A. at the request of Secretary of the Interior Stewart L. Udall, urges that the entire valley and its resources be considered as a unified, living entity, rather than a "random grab-bag of distantly related values."

A method of design analysis, which

the White House on September 13, the first eight projects under the program were announced by Secretary Robert C. Weaver of the Department of Housing and Urban Development. The projects, selected because they were ready to start immediately, will include two in Cleveland, and one each in Pittsburgh; Pasco, Washington; Albuquerque, New Mexico; Jacksonville, Florida; Sumter, South Carolina; and Lake City, Florida. The insurance companies will buy the mortgages on these rent supplement projects, investing \$7.7 million for 695 housing units. Review process has also begun on 30-odd other projects in 30 cities.

considers suitable approaches to development of the river basin landscape, parcels the land into three distinct geological settings beginning at the river's edge. These settings are treated in depth to illustrate suitable visual characteristics, fundamental erosion, pollution and water conservation principles. The case is also developed for lands that should not be built upon.

RECORD HOUSES wins citation from printing industry

RECORD HOUSES of 1967, the mid-May issue of ARCHITECTURAL RECORD, has been presented a Certificate of Award in the Graphic Arts Awards Competition sponsored by Printing Industries of America. The award, in the category of "magazines and house organs," was accepted by Herbert L. Smith Jr., editor-in-charge of RECORD HOUSES, in ceremonies at the P. I. A. convention in Washington. D.C., on September 19. The award, for "outstanding design, quality of production and uniqueness of presentation" was given to McGraw-Hill, Inc. and Judd & Detweiler Inc., printers, for ARCHITEC-TURAL RECORD, and cited the following participants: Lanman Lithoplate Company; Jan White, designer; Alex H. Stillano, art director; Joseph R. Wunk, production manager; and James E. Boddorf, advertising manager.

THE RECORD REPORTS



Chicago's Auditorium Theater will reopen after restoration

The Auditorium Theater in Chicago, designed by Dankmar Adler and Louis Sullivan and first opened in 1889, has undergone a restoration costing nearly \$2 million, and will have a grand reopening on October 31 with a performance of "A Midsummer Night's Dream" by George Balanchine's New York City Ballet. This will be the first musical production performed in the Auditorium since 1941. The structure was then turned into a U.S.O. center, after which it fell into disuse.

Architects in charge of the restoration were Harry Weese and Associates (assisted by Crombie Taylor, architectural historian and George Izenour, theater consultant), whose aim was to restore the building "as closely as possible to the same condition it was on opening night, December 4, 1889."

Restoration work included: much replastering, including ornamental plaster; new seats (cast from one of the original seats) installed on the main floor; electrical wiring updated; new carbon filament bulbs (as in original) throughout; new carpeting in foyers with reconstructed Sullivan pattern; new red aisle carpeting; new toilet facilities and lounges in basement; remodelling of dressing rooms; new ventilation in dressing rooms; new electric coils for heating with cooling cycle to be installed in the near future; and a new air supply and return system for the foyer area.

General contractor for the project was Sumner M. Sollitt.

RECORD senior editor will be honored with C.C.A.I.A. award

Elisabeth Kendall Thompson, senior editor of ARCHITECTURAL RECORD, who is based in San Francisco, will receive this year's Public Information Award of the California Council, American Institute of Architects. The award, established in 1965 to recognize outstanding performance in the field of public information in the areas relating to or in the interest of the architectural profession in California, will be presented to Mrs. Thompson at the C.C.A.I.A.'s 22nd annual convention to be held from October 5-8 in San Diego.

In announcing the award, the California Council reported that her "many years of perceptive reporting and analysis of architecture and design and her valuable public service as a member of civic and professional committees concerned with improving man's environment led to her selection."

The citation will read: "To Elisabeth Kendall Thompson, editor, author and educator whose many years of knowledgeable architectural journalism and service to the profession have created understanding, for both architect and layman, of the heritage, goals and unlimited future potential of architecture."

Obituaries

Irving W. Hadsell, former president of the F. W. Dodge Company, now a division of McGraw-Hill, Inc., died September 11 at age 74. After graduating from Columbia University in 1914, Mr. Hadsell joined F. W. Dodge as a copywriter for Sweet's Catalog Services in Chicago in 1916 and later switched to sales. In 1929 he was named vice president in charge of F. W. Dodge's Construction News & Statistics Division, and was named vice president of the company in 1953. Mr. Hadsell was named president of F. W. Dodge in 1959, and when the firm was acquired by McGraw-Hill, Inc. in 1961, he was elected to the Board of Directors of the parent company. He retired in May, 1963.

Dennis O'Harrow, executive director of the American Society of Planning Officials since 1954, died suddenly in Berlin on August 29 at age 58. Mr. O'Harrow was elected president of the International Federation of Housing and Planning in 1966, the second American elected to that office, and, at the time of his death, he was presiding over the International Congress of that organization. Mr. O'Harrow received a Bachelor of Science degree in civil engineering from Purdue University in 1931. He came to A.S.P.O. in 1948 as assistant director. He was one of two Americans ever to be named an honorary member of the Town Planning Institute of the United Kingdom. In 1965, Mr. O'Harrow received the American Institute of Planners' Distinguished Service Award for "outstanding professional service to urban and regional communities through outstanding quality of practice of the art and science of planning."

Henry Hodgman Saylor, first editor of the Journal of the American Institute of Architects and editor of several other professional architectural magazines in a career that spanned over half a century, died August 22 at age 87. Mr. Saylor, who completed a special course in architecture at the Massachusetts Institute of Technology in 1901, was associated with the following publications: editor of The Architectural Review, 1904-06; editor, Country Life in America, 1906-09; editor, American Architects, 1909; editor, House and Garden, 1909-11; editor, Architecture, 1926-36; associate editor, American Architect and Architecture, 1936-37; founder, editor and publisher, The Architect's World, 1938; associate editor, Architectural Forum, 1938-41; and first editor of the A.I.A. Journal, 1944-56. Mr. Saylor joined the American Institute of Architects in 1926, was elevated to Fellowship in 1952, and received the Kemper Award of the Institute for distinguished service by a member in 1954. Mr. Saylor participated in the planning of the present garden of the A.I.A.'s Octagon headquarters and was always thereafter its solicitous and creative curator. Following his retirement in 1956, he served the Institute as historian, preparing several reports on the history of the garden and the Octagon restorations.

more RECORD REPORTS on page 293

Vollrath walked in to the walk-in business...

0

We walked into the walk-in business...

with our eyes wide open

We're now manufacturing modular walk-in cooler/freezers.

How come?

After a thorough examination of the food service equipment industry and our role in it, we decided that the modular walk-in is a natural extension of our already large line of mobile equipment. So we walked in.

Frameless construction.

Rather than produce just another walk-in, we're offering units which incorporate the latest, most modern features. For example, we use foamed-in-place urethane insulated stainless steel modular panels for maximum rigidity and insulation qualities. (We use other metals, too.) This eliminates the need for wooden frames and braces. Tongue and groove panel ends insure a positive seal between modules.

The full measure.

Unlike other manufacturer's units, Vollrath walk-ins measure out to the full stated size. We don't short you a few inches on nominal dimensions. Not only does this simplify your own space calculations, but it actually gives you more refrigeration for your dollar.

Package refrigeration system.

Vollrath's compact package refrigeration unit is entirely self-contained. Ready to plug in, ready to operate in one-tenth the time required for the average remote system. Includes compressor, fan, coil and condenser.

It's convertible and expandable!

The Vollrath modular walk-in cooler is identical to the freezer except for the refrigeration unit. So you can convert back and forth at any time, simply by changing the refrigeration unit. The four-inch urethane foam insulation is more than sufficient for any type of food freezing operation. And, as your business grows, you can increase your cooler capacity simply by adding on more modular panels. Or you can even add an entire freezer section onto your Vollrath cooler.

NSF construction.



Full four-inch-thick floor and ceiling sections have coved corners to elevate the seams above the floor. This exceeds NSF requirements; makes it easy to clean.


Available in a wide variety of sizes; the modular panels permit simple, inexpensive customizing. For full details, contact your Vollrath Representative or write for a new catalog.

Manufactured by Vollrath-Erickson, a subsidiary of The Vollrath Company, Sheboygan, Wisconsin, Dept. AR-10.



BUILDINGS IN THE NEWS

Architects propose new housing concepts to improve the quality of life in the city



A Graphic Arts Center proposed for a site on the Hudson River, New York City, designed by Paul Rudolph, is intended to utilize prefabrication techniques to create as a multifunctional, multi-use building complex. The scheme, intended to provide high-quality industrial space for New York's legal and financial printers and color lithographers, would devote 12 levels to: a trucking-service floor; parking for 2,100 cars; a plaza level with elementary school; recreational facilities; five floors for use (starting at plaza level) by the color lithographers terraced back over the plaza; and seven floors for use by legal and financial printers. Total square footage for these functions would be 3,285,000.

This industrial complex is intended to serve as a "man-made hill" terraced for residential and commercial use above. Two office towers, one 31 stories and the other 17 stories, providing 1,455,000 gross square feet, would complete the concept.

The community would include 4,050 apartment units. This housing would be made of light-weight prefabricated units, similar in construction to those used in the mobile home industry. These units would be supported by cables hung from large trusses cantilevered from vertical towers. These cores are placed at right angles to each other, thereby allowing one to brace the next. The apartments would be arranged in an overlapping manner, so that the roof of the lower units would form a terrace for the units above.






The West Yard middle income apartment complex, New York City, designed by Philip Johnson with Samuel Paul & Seymour Jarmul, will consist of four apartment towers containing 1,600 units plus penthouses. Two of


the towers will have 25 stories and the other two will have 38 stories. Apartment sizes will vary from one-room studios to threebedroom units and penthouses. Balconies, available to 80 per cent of the apartments,



will be placed "at random" with tenants specifying size and placement. Also included in the \$60-million complex will be a five-level, 830-car underground garage, enclosed twostory shopping mall and a two-acre park.

New housing with a minimum of relocation has been proposed by Frederick G. Frost Jr. & Associates, Architects. In the Frost proposal, 30-story towers containing elevators, fire stairs and other facilities would be constructed on a block, with only two houses being initially demolished to make room for the towers. Once a tower is in place, manufactured modules containing the dwelling units would be suspended from carrying members attached to it. The modules, with all interior and exterior surfaces prefinished, would be equipped for lighting, heating, cooling, ventilation, plumbing and communications ready for connection to distribution lines in the towers. As each unit is installed, families in adjacent dwellings would move in, with the old houses being razed for space for support facilities. Inventor of the "Suspended Module Buildings" system used in the plan is Christian Frey, and Lev Zetlin & Associates is consulting engineer.





New concepts in mobile homes, designed by Dalton-Dalton Associates, Architects, under commission to the Jones & Laughlin Steel Corporation, are intended, say the architects, to "show that technology and materials used in mobile home manufacture can be applied to the solution of housing problems plaguing urban America." The town house scheme, below, stacks steel-framed units atop and alongside each other in a preassembled stairway structure. The high-rise solution at left is a steel skeleton frame containing individual residence units which would be hoisted in place and plugged into a permanent core. The designs were first shown at the Mobile Homes Manufacturers Association Suppliers's Show held last month in Chicago.




BUILDINGS IN THE NEWS



The master plan for Sands Point Fetsch College, Sands Point, New York, designed by Melvin Beacher, proposes construction in three phases for a projected enrollment of 1,200. The buildings, of reinforced concrete and concrete block construction, will be organized around an elevated ceremonial plaza. The first phase of construction will be rehabilitation of two existing buildings on the site and a new co-educational dormitory for 300 students. Other buildings will include administration, faculty lounge, maintainance, student union and dining, science, faculty housing, boathouse, library and visual arts center, classroom, gymnasium, chapel and six dormitories.

The Federal Bureau of Investigation Building, Washington, D.C., designed by C. F. Murphy Associates—Stanislaw Gladych, designer in charge—is the first major government building set to go under construction along the newly planned Pennsylvania Avenue (July, 1964, page 23). The FBI Building will be organized around a courtyard which will be open to the Avenue by a 78-foot wide aperture. Construction of the building, which will contain 2.3 million square feet, will be of reinforced poured-in-place and precast concrete. It will have 11 floors above grade and three levels below, including a 700-car garage.






The Cafeteria Building for California State College at Hayward, designed by Campbell & Wong & Associates, will be a two-story structure with basement which will serve as a temporary student union area. The main floor will be used for snack dining with the upper floor for full-course dining. Cooking preparation facilities will be in the basement with dishwashing facilities located adjacent to dining areas. All columns and 10-foot-wide channel slabs will be precast, prestressed concrete. Redwood slat grille treatment will be used in the spaces between the channel slabs and in the U-shaped columns, integrating lighting and acoustical treatment.

An industrial and office building for the Cicoil Corporation, Canoga Park, California, designed by Dorman/Munselli Associates, will include facilities for small electronic parts assembly, raw material processing, storage and main offices. The building will contain 24,000 square feet. Construction will be of precast concrete, with precast sunshields to give sun protection to second floor executive offices. The building provides for future expansion of 60,000 square feet. Construction is scheduled to begin this fall. A rehabilitation center for Manhattan State Hospital, Ward's Island, New York City, designed by Caudill Rowlett Scott, will expand programs now under way at the mental hospital, preparing patients for their return to normal living. The building, with a capacity of 500 to 1,000 patients, will be composed of one-, two- and three-story elements developed down a sloping site. The white concrete structure will be exposed in all areas and will be integrated with mechanical and heating systems. Other exterior materials are dark buff colored brick and black gasketed curtain wall detailing. The \$3-million project is being erected under the Mental Hygiene Facilities Improvement Fund.






Number One Corporate Center, the first in a complex of office buildings at Moorestown Corporate Center, Moorestown Township, New Jersey, designed by Tofani and Fox, will provide approximately 30,000 square feet of office space. Building materials will be brick and steel and windows will be deeply set to provide sun control. Developers of the project are Gross and Kowit.

The Library of Congress James Madison Memorial Building, Washington, D.C., designed for the Architect of the Capitol by Roscoe DeWitt, Alfred Easton Poor, Albert Homer Swanke, Jesse M. Shelton, and A. Pearson Almond, associate architects, will be a \$75million structure with six levels above grade and three below. After disclosure of the design, the Madison Memorial Library Committee of the American Institute of Architects issued a report calling for a new set of design requirements to be formulated by Congress as part of a new master plan for Capitol Hill, and calling the building "visually unsatisfying and functionally inadequate."



The Classroom, Laboratory & Office Building, University of Massachusetts, Amherst, designed by Coletti Brothers, will have a two-floor classroom section connected to a lecture hall section, both of poured-inplace concrete, topped by five floors of offices. The office floors will have no columns—prestressed concrete tees supported on the exterior by precast, post-tensioned concrete loadbearing panels form the floor and roof system.





The Psychology, Laboratory, Classroom & Office Building, University of Massachusetts, also designed by Coletti Brothers, is a six-level, \$4million project using the same type of structural system as the project at left. The upper three floors contain laboratories with offices on the periphery. The lower floors contain classrooms, teaching laboratories and clinic. Acoustical consultants are Bolt, Beranek and Newman, with doors, walls and floors to be acoustically treated.



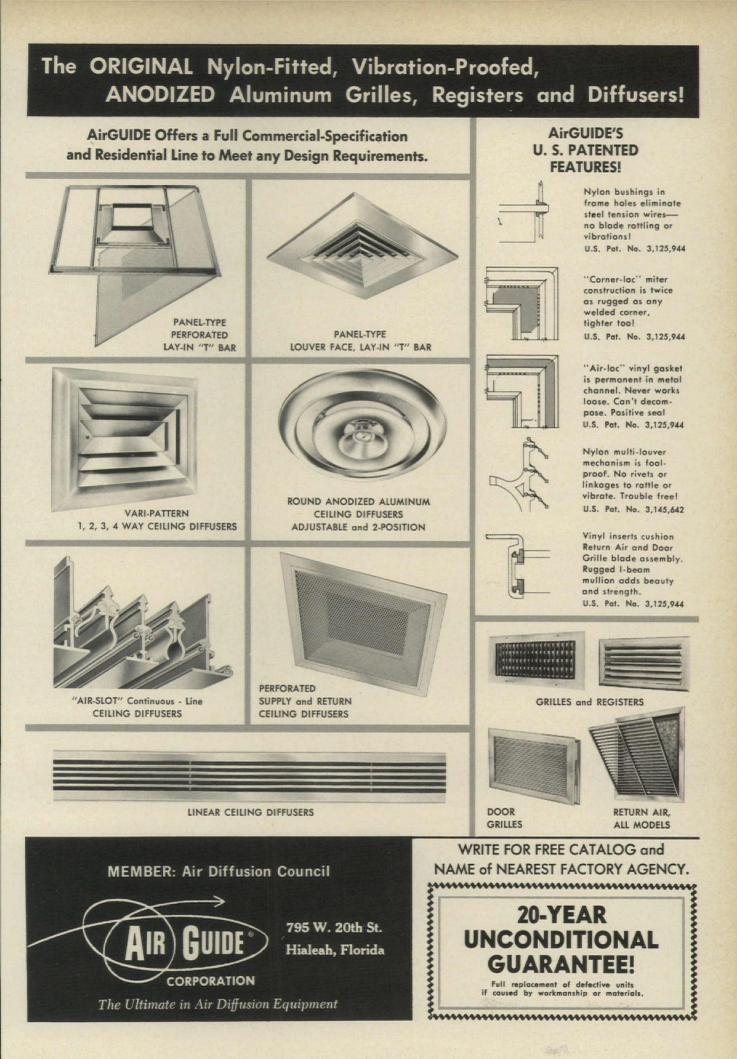
A cultural and convention center for Norfolk, Virginia, designed by Williams and Tazewell & Associates with Pier Luigi Nervi and Antonio Nervi as architectural consultants, will contain a coliseum seating up to 12,000, a theater building with a main hall seating up to 2,500 and a rehearsal hall seating 400, an underground exhibition space of 80,000 square feet, and an underground garage for 600 cars. The coliseum will be covered by a dome 440 feet in diameter and 100 feet high supported by 24 V-shaped concrete buttresses. Construction on the \$18-million complex is scheduled to start this fall.

The Annenberg School Center for Communication Arts and Science, University of Pennsylvania, Philadelphia, designed by Vincent G. Kling and Associates, will contain three major theaters and their support facilities. Included will be a main theater seating 950, with a proscenium variable in width from 30 to 60 feet, which also converts to a thrust stage; a laboratory theater seating 220; and a workshop theater seating 140. The fourlevel building, which will cost \$4.1 million, will have as building materials deep-colored red brick, bronze-colored exposed roofing surfaces, bronze-colored window frames and trim and solar bronze glass.





The Coliseum and Convention Center, New Haven, designed by Kevin Roche John Dinkeloo and Associates, will have a four-story, 2,400-car garage structure located on the roof, providing the spanning structure for an arena. Below the garage will be the arena containing a 17,000-square-foot ice rink surrounded by four banks of seating for 9,000. The arena will seat 10,200 for basketball and 11,500 for conventions. Also contained in the structure will be an exhibition hall of 38,000 square feet, with an additional 30,000 square feet of exhibit space available by converting the arena. The \$15-million building, located adjacent to the Knights of Columbus International Headquarters designed by the same architects (September, 1965, page 43), will have supporting columns of reinforced concrete covered with plum-colored tile similar to that used in the headquarters building. The garage will be constructed of a steel which will oxidize naturally to a dark cinnamon brown.



For more data, circle 24 on inquiry card

LETTERS

A.I.A. headquarters: pros and cons

Regarding your comments on the new design for the headquarters building of the A.I.A. in Washington, I congratulate you on being bold enough to say publicly what many of us have thought privately. I liked especially your analogy of the "little old lady." Just what the A.I.A. can do now is anyone's guess, but if they do decide to start all over again with another competition, you have my vote as a member of the jury.

Henry Hardinge Menzies, A.I.A. Boston

It is a mockery to the profession and an insult to its leaders that the Washington Fine Arts Commission disapproved the design for the A.I.A. headquarters that was selected through competition by the A.I.A. board of directors.

How can an agency or commission disapprove a product of a profession that was selected by the very governing body of that profession. By definition the A.I.A. headquarters in Washington represents the supreme decisions in the profession of architecture, the mother art. It is recommended that any architects on the Washington Fine Arts Commission who voted against this design be suspended from the Institute.

> Wallace D. Jeong, A.I.A. Los Angeles, California

Your voice, added to the Fine Arts Commission of Washington, slowly, but ever so surely portends the doom of fine architecture for Washington. The stylized Appian Way which was synthesised so beautifully in Washington is sad commentary on the state of American architecture. The neo-classic, the imitation classic and federal styles designed by architects and non-architects have too long prevailed on the Washington scene.

Truly, we have not done much to preserve our heritage, limited though it may be. However, a building such as the Octagon, which has represented the Gentlemen's Club architectural approach for all too many years, must be replaced with the Mitchell and Giurgola building. The M & G building may not be compatible with the garbage so prevalent on Washington's landscape, but it is a fine building nevertheless and the architectural publications and the A.I.A. must make a stand—a stand much overdue.

The day-to-day practice of architecture and the efforts to convince clients that we cannot rely on applied archaeology is difficult enough. However, when the architects design a building for themselves and it comes under the scrutiny of a body of people who can then qualify the architects, the profession is seriously damaged. I have never heard of a surgeon being criticized for his method of stitching if the patient lived, nor an attorney criticized for his methods in court if his client was acquitted.

Therefore, as a body, we must stand and let the public know that we are one as a unified group. Please stay with your comments which have been extremely well conceived over the past years and do not indulge in criticism again.

E. Abraben, A.I.A. Fort Lauderdale, Florida

When you finally get round to saying it, you say it right. What you say about the A.I.A. Mitchell-Giurgola project needed saying exactly as you have done.

> Roger Montgomery, Director Urban Renewal Design Center School of Architecture Washington University St. Louis

My congratulations on your "Behind the Record" editorial criticism concerning the A.I.A. office building. Your comments were well conceived, to the point, and well deserved by the architectural profession. Perhaps your fortitude will encourage others to take a more critical look at the aesthetic and planning (or lack of it) attributes of this solution for our national headquarters. Maybe some will even "see" the monster in the back garden!

Edward L. Verkler, A.I.A. Associate Professor of Architecture Texas Technological College Lubbock

From mole hills: mountains

Your editorial and your statement in "Perspectives" in the May issue is to be commended. Anyone whose sole knowledge of architectural practice was derived from reading the professional publications would assume that only Taj Mahals and Lever office buildings are designed by architects. Unfortunately, this is the literature read by the architectural student, and this is the impression given by the architectural schools, so that the student enters an office with grandiose ideas and is ill-equipped psychologically and technically for the work he will have to do.

The tendency of architects to scoff at the small project is detrimental to the profession. From the point of view of public relations, it is catastrophic. On the one hand our professional organizations pressure the state legislature to restrict the practice to licensed individuals. On the other, we refuse small jobs, frustrating the small home owner. Many read the publicity statements we put out and have their appetites whetted for an architect's assistance. I have received many calls stating, "I have called four architects, and they said this job is too small for them; do you handle small alterations like this?"

Alteration work is a tremendous field and the national manufacturers are just becoming aware of the potential. The number of private dwellings being increased in size or modernized is stupendous. The contractors are learning how helpful an architect's services can be and the home owner, too, is becoming more conscious of our professional ability. Their contacts, in turn, lead to many larger projects. This is also true of small house work as well as smaller industrial and commercial structures. The profession has an opportunity to alleviate the blight on our landscape created by builder-originated monstrosities and should not hesitate to accept its responsibility.

Leon Rosenthal, AIA Babylon, N.Y.

One more consideration

On pages 87 and 88 of your July issue is an article by Lawrence C. Jaquith, economist, concerning imported building materials. His first paragraph gives an estimate of a half-billion dollars worth of imports going into construction of domestic projects in 1966.

Although Mr. Jaquith points out the effect which foreign steel products, more letters on page 50



ARCHITECT: S. THOMAS STATHES, A.I.A., KENSINGTON, MD.

"MONUMENTAL" - LARGE SCALE BORDEN DECOR PANEL

The aluminum facade shown on the eye-arresting Washington, D.C. building which houses Hennage Creative Printers is a special custom design, using Deca-Grid style Borden Decor Panel in one of Borden's bold new large-scale patterns known as "Monumental".

Using "T" bars for greater spans and greater strength, these large patterns allow as much flexibility in design as do the smaller versions of Deca-Grid, but add greater scope to the architect's creative design and provide strong visual impact at greater ranges.

The facade illustrated is the result of close cooperation between Mr. Joseph Hennage, head of the printing firm, and Borden's architectural department. This new design uses structural tees at 12" o.c. and large 7" reversing tabs which give approximately 80% closure to the screen. The resultant strong shading effect nearly eliminates vision of the building behind the screen.

Write for latest full-color catalog on Borden Decor Panel

another fine product line of

BORDEN METAL PRODUCTS CO.

MAIN OFFICE: 822 GREEN LANE, ELIZABETH, NEW JERSEY • Elizabeth 2-6410 PLANTS AT: LEEDS, ALABAMA; UNION, NEW JERSEY; CONROE, TEXAS

When in New York City, see our exhibit at Architects Samples, 101 Park Avenue

For more data, circle 25 on inquiry card

0000000 \$ \$ 5000 DRUM (#) # 206 END 6057 \$ ONE (1) 1 18765/ 13/4 $X = \left(\frac{P}{1-c}\right) \left(\frac{B}{A-c} + C\right)$ 2.3= $\left(\frac{6.2}{.85}\right) \times \left(\frac{.15}{.85} + .707\right)$ 4 12×9 NGS 45 32 85 115

Raynor custom winds springs for each overhead-type door? Why doesn't everyone?

Amazing, but true. Raynor calibrates each spring to within a half pound of the finished door weight! (Even including paint, glass and hardware). Costly? Sure. It also takes etxra time and special machines to custom wind and load test every single spring. But, Raynor knows it's the only way to assure perfect balance and longer life in overhead-type doors. That's another reason why all Raynor doors — wood, Raylon (fiberglass), aluminum or steel — give extra years of smooth, trouble-free operation. And, to top it all off, every Raynor door is permanently registered on data film for positive identification and quick replacement of damaged parts years from now. Specify Raynor — it's the brand you can depend on.



Raynor Manufacturing Co., Dept. H, Dixon, Illinois Please send me free literature on Raynor garage doors.

NAME		and the second second
ADDRESS		19 Acres 19
CITY	STATE	ZIP

For more data, circle 26 on inquiry card

Royal Stoneglow by Ruberoid...most durable vinyl asbestos made

flowing stone design goes all the way through



Turned down sample shows the pattern at 3 depths,

loyal Stoneglow is an exclusive luberoid formula that surpasses very other vinyl asbestos! Not nly meets but exceeds Federal pecifications.

ts classic beauty won't wear off n unsightly traffic lanes. Chips of oure color that form the pattern to right down to the base.

Royal Stoneglow is resistant to neaviest traffic—wheels as well as neels...to grease and stains...to ading. Easy and economical to nstall and to maintain. Choice of colors, in 12" x 12" tiles, 3/32" and 1/8" gauges. Ideal for instalation on, above or below grade.

Ask your Ruberoid dealer for new Samplers showing the entire vinyl asbestos line of high style patterns n architectural gauges. For more letails, write to The Ruberoid Co., a division of General Aniline & Film Corporation, 733 Third Avenue, New York, N.Y. 10017.



nother fine product from





For more data, circle 27 on inquiry card

Worsted Gray

5553

Smoky Beige

5555

Walrus Brown 5557 Verde Antique

5554

Taffy Beige 5554

French Green 5552

Arctic White 5551

continued from page 46

ceramic tile, lumber and glass have had on American industries, he then makes this statement at the bottom of page 87: "Competition in building materials from imports has a most obvious benefit to the architect and his client—lower costs." He goes on to say that domestic producers may regain their competitive position by "more intensive research" and "new productive methods."

This sounds plausible on the surface, but analysis reveals other factors which were not mentioned as affecting the price of building materials manufactured here vs. abroad. For example, labor costs in the U.S. are upwards of 40 per cent of the selling price for flat glass products. Labor and management costs for a domestic flat glass manufacturer are over 50 per cent of selling prices. Any economist should not ignore this simple fact: when labor and management costs abroad are from one-seventh to onethird of those in America, total operating costs for a foreign firm are approximately 58 per cent to 67 per cent of a U.S. manufacturer. Economists frequently are very facile in avoiding the powder keg issue of the higher wages which U.S. manufacturers have to pay in their factories than do their foreign competitors.

There is little likelihood they will ever be on a down escalator any more than taxes.

While it behooves an architect to invest his clients' money wisely by specifying quality products at a favorable price. architects and their clients are still dependent on American purchasing power for their own future livelihood. Libbey-Owens-Ford's two window glass plants in Charleston, W. Va. and Shreveport, La. have operated at 47 per cent of capacity during the first six months of this year. We have 1,196 fewer hourly workers in these two factories than in 1956. Nine hundred of them live in Charleston which is in Appalachia where the past two administrations have spent vast sums and wept buckets of tears over the plight of the people. Getting down to basics and not theory, these 900 workers would have received over \$7 million annually, based on the U.S. Chamber of Commerce statistics showing that for each 100 industrial jobs a community gains \$803,000 more local income per year.

If architects continue to be a party to the wholesale exporting of jobs to foreign plants, there eventually will be no need for them to design new factories, office buildings, schools, churches, and other buildings, as the greatest country on earth and in history may become a vast Appalachia. They have the allegiance of our representatives who worked in the dark of the Geneva moon on the favorable-to-foreigners further tariff reductions.

> Franklyn R. Hawkins Advertising Manager Libbey-Owens-Ford Glass Company Toledo, Ohio.

The decision of whether to support foreign industry at the expense of our own industry is one that must be made by each architect and his client depending on all the quality and cost considerations that you suggest. I agree that "new productive methods" are an over-simplification of the possible solutions. We, as editors, do not underestimate the seriousness of the problem facing you and other manufacturers, but we do feel we must give our readers all the information possible with which to make their decisions. —WW

Air conditioning and architecture

I have just finished re-reading the two parts of your excellent survey on air-conditioning, and I want to congratulate you on this really superior presentation. The text is clearly written and technically cor-

new narrow-beam floodlight

delivers biggest return on lighting investment

Cost comparisons with three of the industry's most popular high-intensity floodlight types prove GE's new Powr•Spot luminaires, equipped with 1000-watt Multi-Vapor™ lamps, deliver the greatest return per lighting dollar. Regardless of annual usage—200 to 4000 hours.

Unique reflector design produces

minimum overlap from remote mountings; now fewer Powr•Spot units do the job it once took many more conventional fixtures to do.

One of the big factors in the Powr•Spot economy story is GE's exclusive charcoal-filtered optical assembly that prevents efficiency-reducing dirt build-up on reflector, lamp, and inside door glass.

And Powr•Spot floodlights let you use the modern light source best-

suited to your application: 1000-w Multi-Vapor, 1000-watt Mercury-Vap or 400-watt Lucalox™.

See your GE Sales Engineer or fr chised distributor for complete cost light comparison and other details. write for Bulletin GEA-8554. Outd Lighting Department, Hendersonvi North Carolina 28739. 460

GENERAL 🍪 ELECTRIC

LETTERS

rect, and the illustrations are excellent. All in all, it is a first-rate job, and every architect could profit by a careful study of this material.

I lecture in the College of Architecture at Arizona State University, giving the course which is called Mechanical and Electrical Systems. Most of our first semester is taken up with air conditioning, and I would like very much to be able to use your articles as supplementary text material. They are far better than the textbook that we are currently using. My students are fourth-year architects, and a good proportion of them work part-time in the architectural offices here in the Phoenix area. I make a practice of giving copies of ARCHITECTURAL RECORD as prizes to my students when they do exceptionally well on quizzes, term projects, and examinations. The man who gets the highest score receives the current issue-but I do not want to give away the July and August editions, because this material is too important.

> John I. Yellott, President John Yellott Engineering Associates Phoenix

Money: a point missed

I would say that the only point missed in an otherwise excellent article on Mont-

gomery Village (July, pages 134-141) was the complications involved for the developer and his team in working under this town sector ordinance. These are not only technical but monetary. It is obvious that a great deal of front money for both design and development is necessary to achieve the desired goals under this procedure; more than under the normal development pattern.

You may want to go into this point, and I think it is an important issue, as many developers have had serious trouble getting into projects and not realizing the depth of the water.


In the July, 1965 zoning application document, this cost is partially spelled out. The investment in planning is not covered in the report, but on page nine of the Dewberry portion of the report, it indicates that 18 months went into preparation of the documents and exhibits. Naturally a substantial amount of time and money has been spent since then and only now is it evident that construction is underway.


> George E. Kostritsky Rogers, Tailiaferro, Kastritsky, Lamb Baltimore, Maryland

So much praise and so little space Like other Canadian architects, I was pleased by RECORD's generous coverage of Expo '67 in the July issue and particularly flattered by the inclusion of the Ride Center and its buildings, representing the La Ronde Amusement Area.

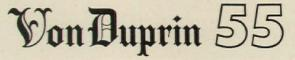
Perhaps it could have been noted that La Ronde is much more than the Ride Center including such attractive projects as Fort Edmonton, an old west village; Children's World; the Carrefour, an international shopping bazaar; the Garden of Stars theater; Le Village, a beautifully scaled version of old Quebec; and more. It has been compared with Tivoli in Copenhagen, but it has an up-to-date bezaz all of its own. All of this work was planned and designed by private architectural firms, landscape architects, site planners and industrial designers with co-ordination by the chief architect's staff. It is unfortunate that in general reportage or even in the official Expo guide, little or no credit has been given for the work at La Ronde.

Like a number of popular magazines, RECORD photographed the Ride Center and its gateway as typifying the "fun" of La Ronde. You will therefore excuse my small display of chargin when I observed in relation to this photograph, the sole attribution to Mr. Sean Kenny and his more letters on page 58






As you can see, Von Duprin 55 exit devices were designed with narrow stiles in mind. The cases are a mere $1\frac{3}{6}$ wide, for stiles as slim as $1\frac{3}{4}$. But they're ruggedly built, with walls fully $\frac{1}{8}$ thick. Rim and concealed vertical rod devices, in stainless steel, bronze or aluminum. We invite you to write for Bulletin 675. And we urge you to compare the Von Duprin 55 rim and vertical rod series with *any* other narrow



stile devices made. You'll see: no other narrow stile devices "measure up" to the style or strength in the 55 series. VON DUPRIN, INC. • 400 WEST MARYLAND STREET • INDIANAPOLIS, INDIANA 46225 VON DUPRIN LTD. • 903 SIMARD ST. • CHAMBLY, QUEBEC

Strong joints. Smooth walls.



Small wonder.

New SHEETROCK[•] SW[†] Gypsum Wallboard features unique eased edges. New DURABOND[•] -90 Compound bonds these edges together into Super-Weld joints, strongest wallboard joints ever developed.

This system virtually eliminates joint imperfections caused by twisted framing, offset joints, poor framing alignment, damaged board edges. Now, for any drywall system you specify, walls strong and smooth as a billiard table. Of course, new SHEETROCK' SW Wallboard meets code requirements.

To realize the full benefits of this major advance, see your U.S.G. representative, or write to us at 101 South Wacker Drive, Department AR-74, Chicago, Illinois 60606.

UNITED STATES GYPSUM

*Reg. U. S. Pat. Off. †Patent Pending

For more data, circle 164 on inquiry card

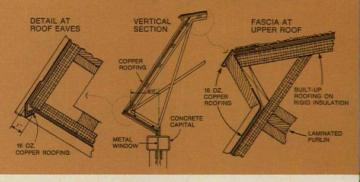


New Field House, University of California at Santa Cruz. Copper encloses the terminal chords of the two-way steel truss that spans the large main area of the building. Repetition of copper above an open stairway unites the design. The unusually prominent drip created at the eave gives strong definition to the roof.



The workability and rich color

of sheet copper were used to good advantage by architects Callister, Payne and Rosse in the design of this college athletic building. Copper combined perfectly with the buff of the concrete and deep color of the redwood. A few years of weathering should make them harmonize even more beautifully. The ease of joining and forming sheet copper simplified the installation. And the enduring copper roofing, flashing and fascia should require no maintenance for many, many years.





Details of the roof eaves and upper roof fascia are shown above. For a new 96 page handbook of sheet copper fundamentals, design details and specifications, write for "Contemporary Copper".

Copper Development Association Inc., 405 Lexington Avenue, New York, N.Y. 10017

407/7

Pile Vinyl. 12 colorful ways to floor your clients.

In simple black and white, we think we've come up with a pretty unusual new kind of floor covering. The name is Powerbond*.

It's unusual because it combines the luxury of pile with the practicality of vinyl. Without the disadvantages of either.

The Unique Powerbond Sandwich. Powerbond is constructed like a sandwich. With 4 distinct layers of materials fused together. (Fused, not simply glued.)

There's a super-dense pile of Allied Chemical commercial nylon with a circular cross-section. Over 168,000 tufts a sq. yd. More than twice as dense as normal commercial carpet.

Next, a polypropylene primary back. Then a pure vinyl precoat. Finally, a secondary vinyl cushion backing. Or a solid vinyl back plate, where extra cushioning isn't necessary. (Note the total use of vinyl. For ultimate stability.)

Powerbond is powerful. It anchors pile loops for life. In fact, they'll have to break before they can loosen or unravel.

Another thing. The vinyl backing allows Powerbond to be cemented to any type of floor. Permanently cemented. Not even moisture can affect it.

The Beautiful Wear Plan. There isn't a commercial application where Powerbond couldn't be used. Including hospitals, offices, schools, supermarkets, etc.

Its 12 colorful tweed combinations are easy on the eyes. While the super-dense pile is easy on the feet. It also muffles noise. Prevents expensive product breakage. And won't ripple or buckle. Ever. So anything on wheels rolls easily on its smooth surface. But people won't slip.

And talk about wear. Powerbond is rugged and abrasionresistant. Scuff marks won't scuff. Or mark. Spiked heels won't spike. And traffic patterns won't show. Maintenance is Last. And Least. The super-dense cylindrical-shaped pile is so super-dense it holds spills, dust and dirt right on the surface. So they can be vacuumed or sponged off. Quickly, easily. Without special know-how or special

> cleaning aids. So maintenance takes less effort, time and money. Which will really

Send more facts and swatches on new Powerbond Pile Vinyl. Name
Title
Company
Address
City
StateZip
COLLINS & AIKMAN

floor your clients.

Contract Division Dept. 14


*TM of Collins & Aikman

What do architects and Eljer have in common? Our reputations. And we can't afford to lose them.

Let's face it. Every time you design a building, you put your reputation right on the line.

We know. Because we do the same thing when it comes to designing plumbingware. That's why, for the past 63 years, we've put an extra measure of effort into the Master Crafting of our fine fixtures.

And it pays off. Especially when you can point with pride to a unique structure such as this 28-story Houston



Natural Gas Building, which is completely equipped with our fixtures—466 to be exact. It's Houston's first total-energy building,

> and its unique power system for all heating, cooling and electrical needs is provided by gas-fueled turbines.

When designing your next building, specify Eljer. Likeyou, we build a product as though our reputation depended upon it.

For further information call your Eljer representative or write: Eljer, Dept. AR7, P.O. Box 836, Pittsburgh, Pa. 15230.

Houston Natural Gas Building / Architects: Lloyd, Morgan and Jones, A.I.A., Houston, Texas / General Contractor: H. A. Lott, Inc., Houston, Texas / Mechanical Contractor: Keith Plumbing and Heating Co. / Owner: Century Properties and Gulf Interstate Co. / Wholesaler: Thermal Supply Co., Houston, Texas



Eljer Plumbingware Division/Wallace-Murray Corporation



Dark Night by Robert Pierron-a sculptured wood relief from the private collection of WOODWORK CORPORATION OF AMERICA

REEDOM TO CREATE IN WOOD... The promise of wood in the hands of a sensitive designer adds beauty to structure ... form to function... feeling to flexibility. For more than two generations our single-source custom service has nabled architects and designers to unleash their total creativity on the wonderful warmth of wood. We invite you to hink of wood as the medium ... freely... unconcerned with construction and installation. We can produce it.



1432 WEST TWENTY FIRST STREET, CHICAGO, ILLINOIS 60608

RCHITECTURAL WOODWORK : anelling • Wainscoting • Partitions • Building Trim

Custom Furniture • Merchandising Equipment

INDUSTRIAL WOODWORK: Wood Components • Special Plywood

AIA members, please check.

Your complete new file of designed-for-distinction business furniture is ready. Shall we mail it all? Or just the items you've checked?



LETTERS

continued from page 51

associates, the designers of the Gyrotron. The Ride Center was planned and designed by this office as were the building block structures that house games and food concessions.

Our work formed part of a collaboration by Norman Slater, architect and industrial designer, Francois Dallegret, designer inventor of weird automobiles and electronic sculpture and Len Levitan, industrial designer.

The task was considerable and involved researching the nature of fun in design terms, in a limited time.

> Joseph Baker Architect Montreal, Quebec

The credits given for the pictures in our July issue were the only ones we could find in the massive Expo Information Manual. We are sorry if the pictures were not credited properly.

Please realize, however, that it would be impossible for us, in the space we have, to list every architect, planner and designer involved in La Ronde.



A healthy perspective

Some months ago, a friend of mine cleaned out the attic of an old house and came across a pile of RECORDs, dating from 1923 into the early 1930's. I have enjoyed leafing through them and am beginning to feel that my attitudes towards architecture are developing a healthy perspective through these old magazines. Particularly interesting are the articles concerning "modern design." I noticed one illustration from the October 1930 issue (above left) of a handsome -and imaginative-design of an office building by Mies and was reminded of an apartment tower in Chicago (right) now under construction which is shown in a current issue of one of the concrete industry magazines. What is the saying about a prophet not being honored in his time?

> Fielding L. Bowman, A.I.A. New Canaan, Connecticut

P.S. RECORD is doing a fine job; each issue is interesting and informative.



automatic projection screens. Systems Missile Corporation's two Da-Lite®

ta Mesa, California, utilizes two projection fully automatic. And both made by Da-Lite, of the first electrically operated screen. ite? Fully automatic operation—goes down Costa Mesa, Californ Both fully automatic. Research Atlantic the originator Division, screens. The

Missile selects

automatic operation-goes down f the button • Ease Built-to-last conat the touch of the . conservation d out of sight, at g • Space con: And sensible p Da-Lite? and up, and handling Why I of

dels in al models wall, (4 screens (4 on on the v d Da-Lite screener prices. operated I for easy in • And • ectrically designed struction

Da-Lite screens

The

Milliron Co., a franchised L

all) 10

within the ceiling.

For more data, circle 34 on inquiry card

A members, please note. Ie have designs on your

office, school, hospital, library, dormitory, nursing home, etc.


jobs.

Only the furniture, of course. Designs to make the most of every job on your drawing boards. In luxury woods or easy care metal. Handsome, durable, functional furniture. Take a look. Call or write Royalmetal Corporation, Architectural Dept., One Park Avenue, New York, N. Y. 10016.





ROYALMETAL



how it shapes light to reveal color, texture, form

olor, texture, form—these are the lements you design with. The ighting you specify must reveal hem fully and faithfully. How vell lighting performs this task deermines the success or failure of ny job. Here are some facts you hould know about a lighting tool hat brings out all the color, texure and form you put into your esign—the Holophane prismatic CONTROLENS.®

Controlling light

he Holophane Controlens, as its ame indicates, is a *lens* designed to *ontrol* light. Like a louver, frosted lobe or diffusing panel, it is placed etween the raw light source and the ye. Unlike these other enclosures, owever, the Controlens has a surface I prisms precision-engineered to dict light rays where they work most fectively to reveal texture, define orm and enhance color.

How the Controlens reveals texture

textured surface consists of peaks ad valleys. Excessively directional umination floods peaks with light, aves valleys in dense shadow. Totally flused light illuminates peaks and




exture is fully revealed under Controlens umination.

valleys equally. Definition is lost, appearance is bland and lifeless.

Holophane Controlens avoids these extremes. It delivers a *balanced blend* of directional and diffused light—*controlled* light that produces good highlights and just the right amount of shadow to bring out all the character and detail of the materials you design with.

How the Controlens defines form

Strictly directional light obscures form by overdefining it—lighted areas are too bright and shadows too dense to convey the shape and feel of an object. Completely diffused light, on the other hand, produces insufficient contrast and creates an uninteresting, one-dimensional uniformity.



Shape is completely defined (right) under light from Controlens. Highlights are good, shadows soft. Under improper lighting (left) highlights are missing, shadows excessively dense and harsh.

The Holophane Controlens delivers enough directional light to achieve shadow and definition, and enough diffused light to avoid harsh contrast. The forms in your design emerge fully modeled and defined.

How the Controlens enhances color


This same careful combining of directional and diffused light enables the Controlens to reduce the color-veiling effects of glare to a minimum. The result is *balanced* illumination that calls forth all the richness and drama of the colors you specify.



True, rich color (right) emerges when illuminated with light from Controlens. Excessively diffused light (left) veils true object color.

How to specify the Controlens

The Holophane Controlens comes in a broad range of sizes, shapes and styles —in both acrylic and glass—to satisfy all your requirements for fluorescent and incandescent lighting. Holophane manufactures the Controlens for more than 50 leading fixture manufacturers. You can specify a Controlens for practically any make or model of luminaire.




A round Holophane Controlens in a recessed incandescent luminaire.

Write for Holophane's illustrated, 64-page Controlens catalog. It contains specifications and full data on the widest and most versatile line of prismatic lenses available. The booklet is free to designers, and there is no obligation.

HOLOPHANE

- Anno	
CONTROLENS	

	Holophane Company, Inc. 1120 Avenue of the Americas New York, N.Y. 10036	H10
	Please send me the 1967 Controlens	Booklet
TTERM	Name	<u></u> _
	Firm	
LENS	Street	
	City State2	Zip



pick-adoor line

Discover Versatility. Discover Steelcraft.

Take your pick. Design. Texture. Color. Wearability.

Discover the vast, new world of design opportunities that are yours through unlimited choice. Discover Steelcraft. Send for our color folder, "The Pickadoor Line." Do it today. Write Steelcraft, 9017 Blue Ash Road, Cincinnati, Ohio 45242 U.S.A.



TAKE YOUR PICK: 16, 18 or 20 gage material—a door to stand up to particular openings abuse • Galvanized steel—a door for maximum resistance to weather, salt air and high humidity • Stainless steel—for your kitchen, cafeteria, food service and swimming pool areas, or just that extra quality touch • Gold or Clear Anodized Aluminum—a door for that special touch of brightness, or where lightweight doors are required • Finish painted—a colorful door. You have the choice of the spectrum • Textured Steel—a door for high traffic areas that won't show hard usage • Prime painted—our quality standard finish: bonderized before a finish is applied • Fabrix designs—an extra touch of design. In 12 beautiful textured colors • Wood grain finishes—Birch, Driftwood Grey, and Walnut.

Prestressed concrete slabs go up at the rate of a-floor-a-week in high-rise Denver condominium

More than 500,000 square feet of prestressed concrete double tee slabs helped complete Denver's 22-story Polo Club Condominium a month ahead of time.

When crews were ready for these 8foot-wide slabs, the slabs were there. On-time delivery from the prestressed concrete supplier, teamed with erection directly from flatbed transport trailers, resulted in slab placement averaging one floor a week.


The Polo Club is one of the tallest reinforced concrete bearing wall buildings in the area designed for both wind and seismic loads. It features a large, enclosed atrium, roofed with prestressed beams and fiberglass domes for yearround enjoyment.


An added benefit appreciated by residents in this 158 unit. multi-story structure is prestressed concrete's good sound absorption quality.

Today quality conscious prestressed concrete suppliers throughout the nation are relying on TUFWIRE® and TUF-WIRE Strand for their prestressing needs. Whether for high-rises, parking decks, offices, bridges, or recreational centers, they find continued satisfaction in TUFWIRE Products backed by years of service-proved dependability.

Many of these prestressed concrete projects are described in our illustrated booklet Prestressed Concrete-a Growing Concept in Construction. For a quick look at this popular building technique, write for your free copy today. TUFWIRE, TUFWIRE Strand, and other Union Wire Rope Products, are made by Armco Steel Corporation, Department W-3147, 7000 Roberts Street, Kansas City, Missouri 64125.

Owner: The Polo Club, Inc., Denver, Colorado Architect: Roland Wilson & Associates, Denver, Colorado Structural Engineer: Sallada and Hanson Consulting Engineers, Denver, Colorado General Contractor: Craftsmen Construction Co., Inc., Denver, Colorado Prestressed Concrete Supplier: Rocky Mountain Prestress, Inc., Englewood, Colorado





<u>This</u> shower control protects your comfort two ways. Beautifully by Speakman.

Dual-Safe Colortemp's red and blue dial regulator lets you pre-set the precise water temperature you enjoy most. **Dual-Safe** Colortemp shower valves hold temperature constant—automatically balances hot and cold water pressures.

So once pre-set—even though water is turned on elsewhere in the house—a steady never scald, never icy temperature is maintained. Never any burning or chilling surges of hot or cold water.

It's what's outside that counts. Dial red for hot. Blue for cold. In-between for just right. With Speakman Dual-Safe Colortemp you can see what you're doing-visibly pre-dial

the safe comfortable water temperature you desire.

It's what's inside that counts. Once the water is turned on under normal operating conditions, a new Speakman twin piston system instantly adjusts to hot and cold input variations—to maintain the safe comfortable temperature you originally dialed.

Dual-Safe Colortemp for dual safe comfort in the shower. Beautifully designed and exceptionally engineered by Speakman. Why not let Speakman quality speak for you.

Send for complete descriptive literature without obligation.



*T.M. SPEAKMAN COMPANY

costs less really than you think/by SPEAKMAN

SPEAKMAN® COMPANY • Wilmington, Delaware 19899 • In Canada write Cuthbert-Speakman • 47 Duke Street, Montreal 3, Quebec



You'll have to face it. An office divider should be good to look at.

If everyone had a private office, you wouldn't need to specify Panel Dividers. But they don't. So you do.

Our Panel Dividers embody a revolutionary new concept in office dividers. It's called beauty. Take a look at ordinary partitions and you'll see what we mean.

We figure that if you surround people with attractive panels instead of ugly ones, you'll help their morale. And their output. It won't hurt your client's corporate image, either.

Our Panel Dividers are just the right height. Fifty-two inches. So they won't interfere with air conditioning or lighting. But they will interfere with noise. They have a way of deadening writer clatter and office chatter.

The design is the same as our other contemp style furniture. Blends in handsomely. And yo leave them free-standing or furniture-supp Either way, they won't fall down on the job.

Art Metal furniture looks beautiful and beautifully-a solid investment for managem

We'll be happy to send you a brochure of "5200" Panel Dividers, and tell you where can be seen.

Write today. You'll hear from us, posthaste.



For more data, circle 39 on inquiry card



We'd like to thank the Tulsa Airport for giving us a great story on Four Seasons carpeting.


The problem: 700 sq. yds. of unsightly concrete. The solution: 700 sq. yds. of Royal Red Four Seasons. The results: An enhanced passenger service image, and a colorful and practical new setting for the building itself. Not to mention comfort and non-slip safety for passengers. The airport management selected Four Seasons by General Felt Industries for the outdoor installation because of its proven ability to withstand wear and tear, and for the ease and economy of installation and upkeep.

Since it's made with a face of 100% Marvess® olefin,

a Phillips 66 fiber, Four Seasons indoor-outdoor carpeting resists rot, mildew, stretching, shrinking and fading. And it resists stains. Dirtwashes or hoses right off.


And if you're wondering how it looks, you might remember Four Seasons made with Marvess is so rich and colorful, it's used indoors. It's ideal for adding comfort and warmth to areas you thought of, but never dared carpet before. Think about Four Seasons. It could lay the groundwork for some great ideas.

MARVESS OLEFIN





PHILIPS FIBERS CORPORATION, GREENVILLE, SOUTH CAROLINA, A SUBSIDIARY OF PHILLIPS PETROLEUM COMPANY. MARKETING OPERATIONS OFFICES: 1120 AVENUE OF AMERICAS, NEW YORK, N.Y. 10036 PMONE: (212) 697-5050: DANIEL BLDG., GREENVILLE, S.C. 29601. PHONE: (803) 242-5366. PHILLIPS 66 FAMILY OF FIBERS: MARVESS® OLEFIN, QUINTESS™ POLYESTER, PHILLIPS 66 NYLON. REG.T.M. PHILLIPS PERROLEUM COMPANY



Who likes what in a hospital bed luminaire?

PATIENTS like the bottom light. Here's a soft fluorescent reading light for the patient's use. And this is one light that meets the IES-recommended hospital specification: 30 foot-candles at the normal reading position in a patient's bed. Patient comfort means a lot, too. Mounted up by ceiling, any heat from this fixture is kept well above the patient's head.

NURSES AND DOCTORS like the top light. The top light functions as a routine examination light that can be controlled from a wall switch or a pull chain. LPI's new Serenity luminaire installs at the junction of the wall and ceiling. This puts it up and out of the way of patients, doctors, nurses and hospital personnel. Frees the wall behind the patient for things like a nurse call system or a traction apparatus.


ADMINISTRATORS like both lights. And why not? LPI's Serenity luminaire covers all of the concerns of the administrator. Like preventing objectionable spill light at adjacent beds with directional acrylic lenses. Or having the fixture up by the ceiling so that patients can't pull it down while trying

Answers that count with the people who count.


to pull themselves up. And there's no housekeeping because there's no wall-projecting surface to catch dust. Administrators can also rest assured that maintenance men will hardly be aware of Serenity's existence, except for an easy relamping. And of course it's UL listed.

ARCHITECTS like its lighting efficiency, crisp design. With Serenity's three sharply controlled light patterns, an architect can put light where he wants it. And the clean, crisp lines of LPI's luminaire fit right in with good architectural design for new construction or for remodeling. Virtually the entire visible area of this fixture, excluding lenses, is anodized, extruded aluminum. And this can make the difference that counts with an architect. (Of course, many architects have become familiar over the years with LPI's tradition of quality fluorescent luminaires.)

Want to know more about the new Serenity fluorescent luminaire for hospital beds? Then contact an LPI representative, or write directly to us.




Lighting Products Inc., Highland Park, Illinois 60035









ARCHITECTS: (1) JOHN GRAHAM & COMPANY; (2) DANIEL, MANN, JOHNSON & MENDENHALL; (3) JOSEPH D. LANSING; (4) FRIDSTEIN & FITCH; (5) PAUL HALLBECK ASSOCIATES; (6) CONE AND DORNBUSCH.

PRESTRESSED CONCRETE

offers beautiful solutions to a wide range of design problems for every building type. Best man to talk to in the earliest planning stage is your local PCI member. Odds are he has good answers to questions you face right now. If you don't know his name already, write us at 205 W. Wacker Dr., Chicago, Illinois 60606.



For more data, circle 42 on inquiry card

ALL <u>NEW</u> KRUEGER HAT AND COAT RACKS

CONTEMPORARY
 CONVENIENT
 PRACTICAL
 EFFICIENT

... who could ask for

anything more?

Without question, our

extensive new line presents the ultimate in styling versatility. With 22 basic floor and wall models

convertible to 99 standard

hat and coat hanging need

with unquestionable design and durability. Got a hanging

solution. (And, undoubtedly,

the answers to other vexing

interior problems as well.)

Easy-toreach hanger

problem? We've got the economical and permanent

variations, Krueger solves any



Handsome CHANCELLOR floor rack



CLASSMATE wall rack convenience



Efficient CHECKMATE floor rack

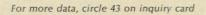



Orderly hook system

Write for our Complete Line Catalog



Chicago - 1184 Merchandise Mart; Los Angeles - 8815 Beverly Blvd.





WATER SAVER'

sparkle like a diamond and last as long

Known for lasting quality and service the world over in Industrial laboratories • Hospitals • Universities Schools • Institutions • Clinics • Food Processing Plants • Government




COMPLETE LINE OF LABORATORY FIXTURES WATER SAVER FAUCET COMPANY 611 W.Adams, Chicago, III. 60606 • AC 312/263-5033

611 W. Adams, Chicago, III. 60606 • AC 312/263-5033 FREE SPECIFYING GUIDE gives engineering data (Cataloged in Sweets) *Trademark

For more data, circle 35 on inquiry card


How to completely recess fire hose and extinguishers into shallow walls.



Specify Potter-Roemer's new Series 2200 Shallow-Wall fire hose cabinets. They can be completely recessed in a 6" wall or semi-recessed in a 4" wall. In addition to a $1\frac{1}{2}$ " fire hose rack, these cabinets accommodate a 10 lb. ABC all-purpose dry chemical extinguisher. Write for our specification literature.

POTT	ER	-RO	EM	ER,	INC.
2856 Leoni	s Blvd.	/ Los	Angeles.	Califor	nia 90058

For more data, circle 63 on inquiry card



Five ways to add the Marlite touch.

Start with any room — in any building. Then select a Marlite Decorator Paneling with the touch that brings your interior plan to life. Wide choice? No one offers more than Marlite. Select from rich new textures, bold or muted colors, exciting patterns and designs.

Maintenance? Hardly worth mentioning. Marlite plasticfinished hardboard is the original wash-and-wear paneling. Its durable baked finish shrugs off heat, moisture, stains and dents wipes clean with a damp cloth.

If you haven't seen Marlite's 1967 Decorator Paneling line, look in Sweet's File or write Marlite Division of Masonite Corporation, Dover, Ohio 44622.

 TEXTURED WORMY CHESTNUT reproduces every surface detail of a rare, costly wood. You can feel the texture!

2. TEXTURED TAPESTRY captures the look and feel of hand-woven fabric.

- 3. TEXTURED TRAVERTINE duplicates the characteristic texture of Italian limestone.
- 4. TEXTURED LEATHER has all the masculine good looks of real cowhide.
- 5. RIVIERA TILE features a classic pattern in gold, set apart by score lines.




ANOTHER QUALITY PRODUCT OF MASONITE® RESEARCH

MARLITE BRANCH OFFICES AND WAREHOUSES: 1721 Marietta Blvd. N. W., Atlanta, Georgia 30318 -57 Smith Place, Cambridge, Mass. 02138 - 4545 James Place, Melrose Park, Illinois 60160 - 39 Windsor Avenue, Mineola, L. I. (New York) 11501 - 777-139th Avenue, San Leandro, California 94578 - 2440 Sixth Avenue So., Seattle, Washington 98134 - 1199 Great Southwest Parkway, Grand Prairie (Dallas), Texas 75050 - Branch Plant: 16222 Phoebe Avenue, La Mirada (Los Angeles), Cal. 90638

For more data, circle 44 on inquiry card






Why did Portland State College install all-weather Tartan Surfacing for roof deck athletics?

Because there is no better surface for their needs than TARTAN Brand Surfacing. The surface had to be durable, resilient, all-weather and non-slip. TARTAN Surfacing is all of these. And when poured over the entire roof became a waterproof roofing material, as well. Have you thought of using TARTAN Surfacing this way? It's just one of its many uses.

So Recreation E Athletic Products 307 367 Grove St., St. Paul, Minn. 55101 • Tel. No. 612-733-2452




See Sweets file numbers: Industrial Construction Catalog File-10d Architectural Catalog

The unifier.

Nickel stainless steel brings together surroundings, materials and colors. Complements everything. Harmonizes. Highlights. Reflects color. Enhances good design. Economically. And it's virtually maintenance-free. Let stainless steel help unify your next design. Our architectural fact sheet tells more. Write: The International Nickel Company, Inc., 67 Wall St., New York, N.Y. 10005.

INTERNATIONAL NICKEL



Sun Life Insurance Co. of America Bldg., Baltimore. Architects: Peterson and Brickbauer, in association with Emery Roth & Sons. Fabricator: Allied-Superb Bronze Corp., New York.







Caesar's Palace, Las Vegas, spots 30 Tyler refrigerators and freezers where the action is—in kitchens serving six separate dining areas.

Look to Tyler for ideas to help you sell or store more refrigerated foods and beverages. Write us (Dept. 1067-9) or call your nearest Tyler food service equipment dealer.





New, Superstrong Moistop-2 Makes Sure Moisture Migration Never Damages The Floor

It's what goes **under** the floor that counts! Moisture migration through the slab plays havoc with floors as well as the most beautiful floor covering. Not to mention complaints, call backs and repairs. That's why **before** you start thinking about floor covering, think first about a **tough** enough vapor barrier. Specify and then insist on **Moistop®-2**.

Moistop-2... the 5-ply vapor barrier that keeps out moisture because job-site abuse won't rip and tear it like plastic film. Moistop-2's strength comes from two plies of polyethylene film, plus glass-fiber reinforcement, asphalt and high-strength kraft. It has a permanent MVT rating of 0.10 perms. **Be sure**... send for Moistop-2 sample and Specification Guide. Write: Sisalkraft, 73 Starkey Avenue, Attleboro, Massachusetts. In Canada: Domtar Construction Materials Ltd.

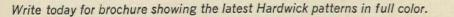


ONE-HALF TON PER SQUARE INCH!!



Take a 100-pound woman. Add a $\frac{1}{4}$ -G momentary overload when she takes a step. Divide the result (125 lbs.) into a $\frac{3}{8}$ " spike heel . . . \blacksquare And 1,000 lbs. per square inch come crashing down on your carpet with every step she takes. \blacksquare Punishment like this strikes right to the heart of your carpet's strength, hundreds of thousands of times each year \blacksquare Hardwick engineers their contract carpet to take just this kind of punishment. Deep, tight-packed pile, woven to double duty backing, fights spreading, twisting, springs back quickly after compression. Dense, moisture-resistant fibers keep soil and spills up on top, out of the heart of your carpet — make spots easy to clean, even after they've been walked on. \blacksquare When specifications call for carpeting to take real tonnage, specify Hardwick.

Specify HARDWICK CARPETS Harlok · Duralok · Wevelok · Durabond they're built tough...to take it!



HARDWICK & MAGEE COMPANY ... the compact mill Lehigh Ave. at 7th St., Phila., Pa. 19133 • Chicago • Dallas • Denver • Detroit • Louisville • New York • San Francisco • Los Angeles

715

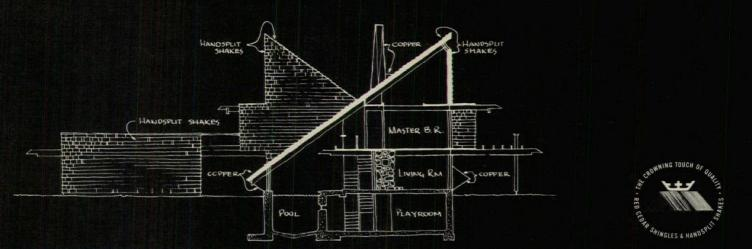


THE NEWEST DECORATIVE, DURABLE COVERING FOR WALLS

Design of the highest quality is combined with low installation cost... low maintenance cost...superior flame rating to produce this outstanding wallcovering. Features include Creslan[®] acrylic flocks, non-tarnishing metallics on vinyl impregnated, Dacron[®] reinforced base. Send for facts.

THE BIRGE COMPANY, INC. BUFFALO, NEW YORK 14240

For more data, circle 50 on inquiry card



Residence, St. Bruno, Quebec / Architects: D'Astous and Pothier / Certi-Split Handsplit-Resawn Shakes, 24" x ½" to ¾" with 10" to the weather on sidewalls and roof.



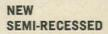
Red cedar handsplit shakes take direction naturally.

Red cedar handsplit shakes can bring striking unity to surfaces that go their separate ways. Their rich color and texture permit a natural transition from roof to walls. Their shake-by-shake individuality backs up bold design, while the warmth of natural wood makes one feel at home with it. Yet, red cedar has more than surface value. It's one of the world's toughest, most durable woods. Red cedar contains its own natural preservative oils. It insulates against the passage of heat and stands up to extremes of weather. For more detailed information on Certi-Split red cedar handsplit shakes (and Certigrade shingles), see our Sweet's Catalog listing 21d/Re. Or give us a call. Or write.

RED CEDAR SHINGLE & HANDSPLIT SHAKE BUREAU 5510 White Building, Seattle, Washington 98101 (In Canada, 1477 West Pender Street, Vancouver 5, B.C.)

For more data, circle 51 on inquiry card

5 ways to cool it

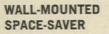


Cooler or fountain. Refrigeration package available separately in 8 or 12 gph capacity to serve from 96 to 144 people per hour. Order complete water cooler, or fountain and add cooling unit later. Good-looking design in Mocha Linen textured vinyl finish (shown), Desert Mist enamel or stainless steel.



FLOOR-MOUNTED FLUSH-TO-WALL

Exclusive trapezoid shape invites access from either side, or front, saving over a foot of aisle space. Seven models serve from 73 to 180 office workers per hour. Hot water accessory available.



At standard height, leaves floor clear for easy cleaning. Or unit may be mounted at floor level for children. Stylish decor, serves 73 to 180 office workers per hour. Hot water accessory available for instant hot beverages.

FREE-STANDING WATER COOLER

Streamlined, handsome appearance complements any location. Suitable for office or industrial applications—6 models serve from 48 to 240 people. Dual hand and full-width foot controls are standard on most models.



COMPACT WATER COOLER

Cool refreshment for small offices. Serves up to 36 people; requires just one square foot of floor space. Adjustable temperature control, automatic stream height regulator.

Progress Is Our Most Important Product GENERAL B ELECTRIC FREE EIGHT-PAGE BULLETIN with attractive full color illustrations, plus all the technical data. Send for it! Simply clip out the coupon below before you turn the page.

Please send me your full line water cooler bulletin 67-1036.

General Electric Company Department Q761-39 14th and Arnold Streets Chicago Heights, Illinois 60411

Name_

Firm_____ Address_

City____

For more data, circle 52 on inquiry card

State_

Zip.

Ceramic tile belongs

...whenever the look you design for is soft, subtle, muted. Ceramic mosaic tile by American Olean is available in a broad palette of gentle hues that harmonize with the interior materials you use to achieve the soft-spoken contemporary look. See the complete American Olean line of ceramic tile colors, textures and shapes. Write for our 1967 Designer's Guide to Tile. American Olean Tile Company, 1126 Cannon Avenue, Lansdale, Pa. 19446. West Coast: Pomona Tile Co., Pomona, Calif.

Par dillar beken saminista



A Division of National Gypsum Company

ARCHITECTURAL BUSINESS

news and analysis of building activity ... costs ... practice techniques

Congress reviews low-income housing plans

Congress is now examining the details of plans to help lower-income families buy their own homes.

Democratic Senator John Sparkman of Alabama and his housing subcommittee were taking a look at the so-called "Sparkman House" plan last month. Republican Senator Charles Percy of Illinois and his staff have been fighting for his "Home Ownership Foundation" idea. Other senators have joined the drive to create something which ghetto area residents can use to buy their own homes.

The powerful combination of the new ideas plus the summer riots has added urgency to congressional debate, although a final new program isn't expected to go to President Johnson for signature until almost Christmastime.

Three plans focus on interest subsidies

All of the ideas follow along one theme: partially subsidize the interest costs of a mortgage to bring the monthly payments down within reach of lowerincome families.

Senator Sparkman's plan would rely on private mortgage lending institutions to issue and hold these partially subsidized mortgages. The subsidy would go directly to the mortgage banker; if enacted, this would be the first time Congress went along with a "banker's subsidy" rewarding him for making the loan to a lower-income family.

Senator Percy's plan is somewhat similar, although he prefers to avoid the existing bureaucracy by creating a new "Home Ownership Foundation." This foundation, quasi-private, would issue government-backed bonds to raise money. It would then go through local "home ownership" groups to finance mortgages for lower-income families.

• Another plan, after which the "Sparkman House" concept was patterned, would accomplish basically the same results—but the Federal National Mortgage Association would issue and hold mortgages instead of private firms doing the job. This is what happens, incidentally, to the 3 per cent mortgages insured by FHA under the moderate-income 221 D-3 program.

Johnson's quandary: to spend or not to spend

Whatever results, and at press time the eventual outcome of all the congressional interest was by no means certain, President Johnson has found himself in an intriguing political quandary. There are existing housing programs that can do similar jobs; and the new program would cost more money at a time when he's trying to persuade Congress to raise taxes by holding back on his budget.

This is why the President has publicly disavowed stories that his administration favors the "Sparkman House." Yet he can't oppose a new plan that would let ghetto residents buy their own homes.

True, his housing lieutenants helped the Alabama senator with the technical points, but the White House and Senator Sparkman insist this doesn't imply administration backing.

ARCHITECTURAL BUSINESS THIS MONTH
Building activity 83
Cost trends and analysis 87
Cost indexes and indicators 89
Practice/Office Management 93

Subsidies ride on larger bill revising "701" planning aid

The lower-income home ownership plan, whichever one results, is only the tip of a huge omnibus housing bill being considered by Senator Sparkman's housing subcommittee last month. Many other changes—in all of the various housing laws under consideration—will be included in this one big bill.

Perhaps the most significant one, over the long run, involves the basic 701 Planning Assistance Program. The 701 idea, helping local planning bodies do their work by providing partial Federal aid, has been around since 1954, when it was first conceived.

Over the years, various changes have been made piecemeal; this year, Congress has revamped the entire program to recodify the law and add some new ideas.

Congress appears willing to go along with enlarging the 701 grant plan to include rural multi-county planning groups. Planning bodies representing "regions" and "districts"—both rural and urban—would become eligible for aid. State planning agencies could provide added assistance to interstate and intrastate planning groups including districts and regions.

The over-all authorization would be increased by \$20 million, earmarked for the new "district" planning bodies. Further, an extra \$10 million would be authorized for special pilot efforts to do comprehensive public facility planning on a regional or metropolitan basis.

While there's no specific change in the legislative language contemplated, the subcommittee was expected to make clear that private planning firms can participate in the 701 program.

A.I.A. paper proposes mode of working with Defense

The A.I.A.'s government liaison committee has published a "working relationship" statement, although A.I.A. hasn't endorsed the document.

The paper attempts to spell out just what architects should expect from Defense Department construction agencies which contract for design services, and what the contracting officers should expect from architects.

While filled with "fudge" words such as "adequate" or "insofar as practicable," the document is more than just some bland generalizations or principles.

For instance, according to A.I.A.'s committee, an A/E firm should produce redesigns at his own cost if bids "exceed the budget established by the contracting officer and agreed to by the architect." There is a proviso, however, that "conditions beyond the reasonable control of the architect" must be assessed before he has to live up to that commitment. Several engineering societies have come close to endorsing the document, although doubt remains about some of the wording. So far, however, none of the design professional groups have formally endorsed the statement.

And, on the flyleaf of its statement, the committee has acknowledged that the document is "only a bench mark and that further negotiations between the A/E community and the military services will be undertaken."

HEW group urges deeper studies to guide federal aid

The effects of the environment on the nation's health should become the focus of a massive research effort, says a top-level panel of experts.

HEW Secretary John Gardner asked a special task force on environmental health to draw up the blueprints for new programs, and the group picked out environmental design as one area of need. Says group chairman Ron Linton, former staff director for the Senate Public Works Committee:

"The task force recommends that, by 1973, the [HEW] Department develop, through research, basic data sufficient to establish human levels of tolerance for crowding, congestion, noise, odor, and specific human endurance data for general stress and accident threats, including traffic, home and recreation accidents." The group felt the administrative machinery by which federal aid funnels through state and local governments should be overhauled. A broader, allencompassing attitude should replace the "rifle" approach of grant programs aimed at specific ills.

But the task force took on much more than the usual health problems; federal, state and local governments should draw up "criteria and standards for physical and mental health, for housing, urban development, and transportation" to be used as requirements for federal aid.

The group based much of its approach on the findings of Dr. Leonard Duhl, psychiatrist for the Department of Housing & Urban Development; he argues that "if we are to create a better environment, we need a better combination of urban housing, schools, and parks. We need a better combination of administrative expertise. We must begin writing combined, or multi-performance, construction specifications, so that work can be done better at lower costs."

Dr. Duhl contends it is cheaper and more efficient to consider the sociological and psychological factors of environment before new, low-cost housing is designed than after it is constructed. If these factors are neglected, he says, "it is likely the new housing project will find itself seriously lacking."

The common practice of shelving task force reports isn't anticipated for this group's effort; while not publicly stated, most HEW policy planners view the Linton Report as the seedbed for new legislative programs in the coming year or so.

Washington briefs

The Senate has gone along with President Johnson's request for \$40 million to keep the rent supplement housing scheme moving; now the House, which denied all new funds, and Senate must work out differences.

President Johnson has ordered a new study of how to make use of surplus federal property as potential sites for more lower-income housing.

FHA and the Small Business Administration have worked out a deal so that ghetto area businesses can be located more easily in 221 D-3 housing projects, thereby serving the moderate-income families while providing added income to the non-profit housing owner to pass along to tenants in the form of reduced rents. The "turnkey" method of constructing public housing got a boost from the White House recently; President Johnson ordered more such projects and asked further that private property management firms be contacted to provide services on contract to local public housing authorities. The National Association of Housing and Redevelopment officals promptly said more money and better administration of existing policies from Washington is needed more than another new idea from the White House.

Progress toward United States-British reciprocal practice is being made by NCARB and ARCUK, Britain's Architectural Registration Council. Both councils have now formally approved the proposal which would permit British registered architects and American architects holding the certificate of NCARB to engage in reciprocal practice once they have met any local requirements for examinations and practical experience. The British council is now setting up a working party to work out details.

GAO reviewed contract costs at two NASA space flight centers (Goddard and Marshall) to compare costs of the use of private A/E firms to the use of civil service employees in A/E design. The review showed that due to elimination of many contractor supervisory and administrative personnel, an estimated annual saving of as much as \$5.3 million could be achieved at the two centers if these services were performed by civil service employees.

The VA is holding A/E firms to the 6 per cent fee limitation for all services (including travel), despite the fact that the General Accounting Office will not enforce the ruling pending congressional action. VA is the only agency to comply with the 6 per cent limitation ruling.

COMMENT AND CONTRACT TABULATION

George A. Christie, Chief Economist F. W. Dodge Company, A Division of McGraw-Hill

Aftermath of the credit squeeze

Last year's credit shortage was still having a depressing effect on building activity during the early months of 1967. As a result, total building contract value in the opening half of 1967 lagged 6 per cent behind the year-earlier amount (see table below)

Residential building bore the brunt of the credit squeeze, of course. Losses in all regions forced national housing contract values down 13 per cent. Nonresidential building values were held to a 1 per cent gain.

Geographically, however, the impact of the scarcity of credit varied considerably. Only one area of the country, the Southwest, registered an increase in total building. Tight money conditions showed no visible effect on nonresidential contract values as they rose 26 per cent. This increase more than balanced off a 10 per cent decline in the residential category, boosting total building values 6 per cent.

Four regions sustained losses in both building categories. In three of these areas, a decline in nonresidential values closely matched the decline in residential values.

The New England states suffered the greatest setback during the first half of 1967 as residential and nonresidential values both tumbled 19 per cent. Total

contract value, first s	first six n ix months		1967 vs.
	Nonres. Bldg.	Res. Bldg.	Total Bldg.
New England	-19%	-19%	-19%
Mid Atlantic	+ 5	-24	- 9
Southeast	- 4	- 6	- 5
Ohio Valley	+ 9	-12	- 1
North Central	- 6	- 7	- 6
South Central	+ 4	-11	- 4
Southwest	+26	-10	+ 6

+ 1

+ 1

-15

-13

F. W. Dodge Company

- 9

- 6

West

Total U.S.

Per cent change in Dodge construction

building contract values in the Southeast and North Central regions fell 5 and 6 per cent respectively.

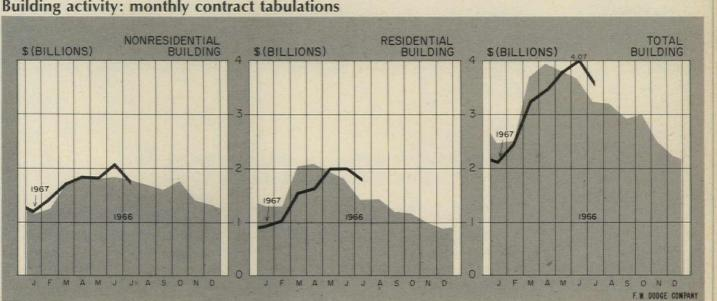
No such balance occurred in the West, however. While nonresidential values fell 2 per cent from the year-ago six-month level, residential contracts dropped 15 per cent. Though a lack of available funds undoubtedly contributed to this decline, the tail-end of a lengthy housing market depression in the West was also a significant factor.

The biggest decline in residential contracts during the period occurred in the Mid-Atlantic states where weaknesses in all parts of this building category dropped values 24 per cent. However, total building fell only 9 per cent as nonresidential values gained 5 per cent on the strength of advances in educational, public and recreational facilities.

Total building values in the Ohio Valley almost approached the level set during the first half of 1966, trailing by only 1 per cent. A surge of more than 40 per cent in manufacturing and recreational buildings provided most of the gain in nonresidential building values. However, heavy losses in hotel and motel contracts lowered total residential values by an offsetting 12 per cent.

In the only region to exhibit a pattern somewhat resembling that of the nation as a whole, the South Central area showed a loss of 4 per cent in total building values. Despite a 4 per cent rise in nonresidential values, residential contracts dipped 11 per cent.

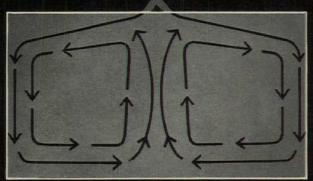
By mid-year, however, things were looking decidedly better. The Dodge Index (seasonally adjusted) was back in the vicinity of its previous high level, indicating that the hangover of last year's credit problem had been worked off during the sticky first half. The balance of 1967 is expected to show enough strength to produce a small gain for the year as a whole.



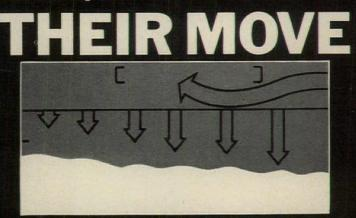
Building activity: monthly contract tabulations

BUILDING ACTIVITY

OUR MOVE



We move air evenly. We do it with a brand new kind of linear bar that moves conditioned air to the comfort zone (see our diagram). The bar economically and efficiently and quietly distributes air throughout the space. We call it the OCF Dimensionaire Ceiling System. It's a total ceiling system. Air, light, and sound. There's nothing like it.



The expensive air (either heated or cooled) travels through the plenum, conditioning an unused section of the room. That's a waste of money. As you can see in this diagram, the conditioned air is distributed through the perforations, with greater force on one side of the room than on the other. That's a waste of comfort.

YOUR MOVE

We have a movie you should see. And a brochure. They tell everything about the OCF DIMENSIONAIRE CEILING SYSTEM. Mail the coupon now, before it slips your mind.

Dividend Engineering—to stretch your building De Dividend Engineering De Dividend Engineering—to stretch your building De Dividend Engi	ng dollar while improving building per	formance. Have your sales engineer for an appointment to s the film.	call how
CitySta			
Ceili		Stem	



Model of Life of Georgia Tower, Atlanta. Architects: Bodin & Lamberson, Atlanta. Associate Architects: Eggers & Higgins, New York City. General Contractor: Daniel Construction Company of Georgia, Atlanta. Engineers: Brewer & Mundy, Charles F. Howe, Atlanta. Associate Engineers: Syska & Hennessy, New York. Plumbing, heating, airconditioning and ventilating: Sam P. Wallace & Co. and the Huffman & Wolfe Co. Anaconda Distributor: Atlas Supply Co., Atlanta.

The firm of Brewer & Mundy had good reason for specifying copper plumbing for this 29-story, 414,200 sq. ft. area building contributing new beauty to Atlanta's skyline. ■ It is lighter, easier and faster to work with, so installation costs are less. ■ Copper tube and the compact fittings can be placed in areas where other piping would be too bulky and cumbersome. This advantage, if used in the engineering stages, often results in construction economies and more useable space.

The engineering firm also pointed out that "dependability" was probably the most important reason for recommending copper. In multistory buildings, repairs to the plumbing system are difficult and costly work. Copper eliminates the possibility of rust-caused trouble in future years, and solder connections, tube to fittings, are superior to threaded joints for leak-proof joints. Above is one of many majestic structures, completed or in progress, whose owners will benefit from copper plumbing. Their architects and engineers know that to effect speed, space and laborsaving economies, it pays in the early planning to specify copper . . . Anaconda copper.

Anaconda plumbing products include Copper Water Tube, Copper DWV Drainage Tube, Copper Tube Fittings and Valves, Red Brass and Copper Pipe. For further information, write: Anaconda American Brass Company, Waterbury, Connecticut 06720. In Canada: Anaconda American Brass, Limited, Ontario.



For more data, circle 55 on inquiry card

VICRTEX covers the walls at MacArthur Airport

...because there's no <u>equal</u>

Architects Dobiecki, Beattie and Colyer knew what they wanted for the handsome interiors of the Passenger Terminal at MacArthur Airport at Islip, Long Island, New York.

They wanted the lustrous color, warm texture, the durability and easy maintenance of Vicrtex V.E.F. Vinyl Wallcovering. They chose Vicrtex Montage—and they made sure they got it!

They knew that no "or equal" substitute could come close. So they specified Vicrtex Montage—and deleted that perilous "or equal" clause from the contract.

When you know enough about Vinyl Wallcoverings to specify Vicrtex—you'll want to do the same.

We have some very convincing swatches and specifications brochures. We'd like to hear from you.





montage

vinyl

VICRTEX® V.E.

wallcoverings

For more data, circle 56 on inquiry card

L. E. CARPENTER & COMPANY EMPIRE STATE BUILDING, NEW YORK 1, N.Y. LONGACRE 4-0080 • MILL: WHARTON, N. J. In Canada: Shawinigan Chemicals Limited, Ste. Therese de Blainville, Que, and Weston, Ont. TRENDS AND ANALYSIS Lawrence C. Jaquith, Economist McKee-Berger-Mansueto Inc. Construction Consultants

CPM: The earlier, the better

Each year Critical Path Method gains greater acceptance as a necessary technique of modern construction economics. And one fact is becoming increasingly apparent, though it has not gained widespread recognition—the earlier in the design stage CPM is introduced, the more useful it becomes. Those individuals who are aware of the possible applications of CPM to the whole construction process will quickly point out that the potential of this technique has not been realized, and when it is, the architect and owner will benefit most.

The primary value of CPM in the construction industry is as a vehicle for a more accurate and logical approach to the planning, scheduling and control of a project. But it has other uses. Its structure-a network of scheduled activitiesimplies much more than, say, a contractor's network. The activities can be conceptual, as in planning or design; mechanical, as in specific, easily quantifiable tasks; or both. This is why CPM has proven useful for planning and scheduling in other industries for completely different types of work. As long as a number of people are performing a number of tasks simultaneously, the only practical way to find the most efficient method of completion is via CPM-or something like it. In construction, the architect needs CPM since he is most frequently responsible for project control. And most advantages that he gains from efficient planning and management through CPM are passed on to the owner.

But again, the one period where the architect can most benefit from the use of CPM is the stage where it has been least used—during early design, in the pre-bid period, just as soon as the budget is set. Many CPM schedules are not drawn until after the bidding. Its effectiveness is substantially reduced when this happens.

Most criticism of CPM grows out of misuse

There have been various criticisms of CPM as it is presently applied to the construction process. It would be more appropriate to criticize the misuse of CPM, rather than the concept itself. One often heard criticism is that CPM is not responsive in the field. Yet in nearly every case where this supposed shortcoming has been observed, it is the result of inadequate preparation of the schedule or lack of proper monitoring.

Much of the dissatisfaction with CPM has been expressed by contractors. It should be pointed out that many contractors-especially the larger onesprepare and use CPM themselves and have been quite successful with it. But the character of the industry is such that a great deal of CPM work is subcontracted. Since it is difficult to specify quality, many contractors shop for a CPM subcontract much as they would for anything else. More often than not they get what they pay for: low quality work that is not responsive in the field and does not give the architect the necessary information to meet problems when they occur.

Further, despite encouraging talk about a construction team composed of the architect, general contractor and subcontractor, secrecy and reticence often mark the relationship between the team members. Contractors have historically been reluctant to reveal their proposed plan of operations in full detail to the architect. They often feel that the architect may not understand their plan and may later hold them to expressed goals which might turn out to be unimportant to the progress of the project.

One procedure which has been devised to overcome all of the above difficulties is beginning to catch on with many architects, owners, and government agencies. This procedure takes fuller advantage of the capabilities of CPM for project control by getting architects and contractors involved early in the basic planning decisions.

Critical path is

most critical in the early stages

The early weeks of any construction project are the most important for the development of a workable critical path schedule. Not only is it imperative to get the project off to a rational, well-informed start, but also during these early weeks the major subcontractors can give more attention to planning. Indeed subcontractors should understand their role in the over-all schedule even before a formal subcontract agreement is signed. Moreover, valuable time is frequently wasted because the CPM consultant is not engaged immediately after an award. He requires even more time to identify the major project features.

Once a CPM schedule is prepared and action is taken on it by the field forces, it must be correct. If it is not—if it has major weaknesses or hasn't considered key relationships between the contracting forces—it will invariably be abandoned. The critical path schedule ought to be a logical statement of the operative solution to a problem. Used properly, it requires that all of the contracting forces think through the various elements of the project. CPM is inherently a tell-tale technique. It not only exposes all facets of the project but, moreover, does so in an impartial manner.

The procedure for a successful application of CPM works like this: The architect develops his own network or engages a CPM consultant long before the job is advertised for bid. In addition to an understanding of network scheduling techniques, the CPM consultant must have a complete familiarity with construction methods. A preliminary critical path schedule is prepared based on available contract drawings. Since this schedule is a dynamic model of the project, valuable information can be obtained from it even before a contractor has been selected. The schedule will assist the architect in determining a realistic completion time for the project, the steps that must be taken if early completion is required, the critical interfaces or milestones for multi-phase projects, the possibility of early partial occupancy of certain project facilities, the effect of weather and season on key project dates, manpower requirements, and a host of similar data.

A preliminary schedule greatly assists bidders

The preliminary CPM schedule, with explanatory data, should be made available to prospective bidders. The bidders should understand clearly that the schedule is supplied to them only for their information and assistance in preparing their bids, and that it does not prescribe a particular method for performing the work. Contractors supplied with such schedules during the preparation of their bids report that it is of great assistance to them. If potential contractor difficulties have been considered in determining completion dates or other project milestones, the CPM schedule will illustrate this. It can also indicate problems (or. hopefully, the lack of them) which might arise from manpower requirements, winter work, or long lead times on the delivery of materials. This enables contractors to evaluate the relative difficulty of achieving project goals much more accurately. It serves to eliminate many unknowns, and in turn leads to better bids

Under this procedure, the CPM consultant is engaged not only to prepare the preliminary CPM and serve as construction scheduling advisor to the architect, but also to furnish technical CPM expertise through the construction phase.

The successful bidder can then revise the plan

When a general contractor is selected, his estimator and superintendent can sit down at once with the CPM consultant. Their revised CPM schedule then becomes the working plan and schedule of the general contractor. He then assumes responsibility. The plan is no longer the CPM consultant's concept of how the project should be executed but is instead the contractor's official schedule.

At first glance this would appear to pose some difficulties. It might seem that the contractor is obliged to consider, at least initially, the preconceived plan of the consultant. In experience, however, this difficulty seldom materializes. In fact, contractors find it to their advantage to begin planning with the assistance of a skeletal CPM network. CPM techniques almost invariably require an initial network which for one reason or another proves to be unsatisfactory. With a skeletal program already prepared this time consuming initial dry run is eliminated for the contractor and he can begin work at once on a sensible, informed plan.

It must be remembered that the architect, while gaining many advantages from CPM, also has certain obligations. For example, a proper schedule will tell him when he will receive shop drawings for various aspects of the work. In turn, it will tell the subcontractor when he may expect to receive the approval or comments of the architect with respect to these drawings.

Throughout the life of the project the contractor, architect, owner and others who have obligations to complete work or perform services, report the status of their activity to the CPM consultant on a periodic basis, usually monthly. The consultant then measures this progress against the schedule, and reports project status, existing difficulties, potential trouble areas, etc., to all parties.

The CPM schedule becomes what it should always have been—a dynamic tool used by all members of the construction team interested or responsible for project control. It also becomes an objective and more or less a public document reflecting accomplished fact in relation to a previously agreed upon plan.

More and more CPM networks are being drawn up in this manner—usually when working drawings are 60% to 70% complete. But there are two major reasons why an earlier starting point would be even more advantageous.

Early CPM analysis can save much expense

If CPM is introduced just as soon as the budget is set the probability of keeping the project within the requirements of time and cost increases. Specifically, more time is available for establishing optimum phasing and for pinpointing the timing of critical interfaces. Obviously the closer the drawings are to final completion, the more difficult it is to make any major adjustments for weather, manpower requirements, labor negotiations, the bidding market and other characteristics of the project locale, which would affect the cost and timing of construction.

Secondly, it theoretically permits the architect to simulate and evaluate the effect of each design detail on the rest of the project.

For example, the architect may be debating among several alternatives for a particular detail. Taken separately each detail might be more or less identical in cost. Yet in terms of its relationship to the rest of the project—one item might be much more or less expensive.

If a certain detail is more expensive than another in this sense, the architect has no way of spotting this fact without reference to a CPM schedule. By submitting each alternative to CPM analysis, he is simulating the actual impact on time and cost that would occur, if that detail were included in the project. In actual practice, of course, examining each detail in this manner would be prohibitive. And on those items vital to the functional and aesthetic requirements of the building, time-cost tradeoffs are inappropriate. But they are appropriate for many items—especially those in the HVAC, electrical and plumbing systems in complex laboratories and hospitals. It has even been suggested that the consulting engineer submit a simple CPM showing the impingement of his basic system and alternative systems on construction time.

If the architect can make it clear to the owner that early CPM analysis can allow him to put money into the building that would otherwise go into temporary heat, overtime pay, and expensive equipment, he can convince him that it is a well justified expense, quite small compared to the potential saving.

LA airport to provide sound insulation for nearby homes

Los Angeles International Airport has become the first major commercial airport in the United States to launch a test program to reduce the effects of aircraft noise by acoustically treating homes in the vicinity of the airfield, according to Louis Warschaw, president of the Los Angeles Board of Airport Commissioners.

At its regular meeting, the Airport Commission gave preliminary approval for the negotiation of consulting contracts with Norman L. Pedersen, Los Angeles architect and structural engineer, and Wyle Laboratories of El Segundo for the development and implementation of such a program.

Dealing with residential properties in selected locations adjacent to Los Angeles International Airport, the contracts would involve two phases: (1) a study, not to exceed 30 days, which includes preparation of a plan for the program and selection of the residences, definition of objectives and methods to be used; and (2), actual insulating work on the homes and evaluation of results obtained, which will require an estimated four to six months for completion.

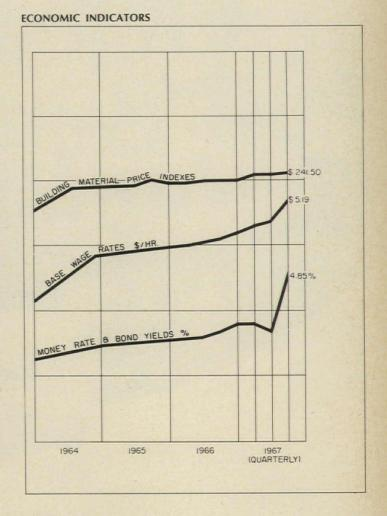
The Los Angeles Board of Airport Commissions last June adopted a resolution authorizing the issuance of \$75 million to finance a multi-million dollar master plan development. Bids were received September 27 for the purchase of \$40 million in revenue bonds, and a second series of \$35 million is scheduled for sale in mid-1968 Commission President Warschaw said. INDEXES AND INDICATORS William H. Edgerton Manager-Editor, Dow Building Cost Calculator, An F. W. Dodge service

OCTOBER 1967 BUILDING COST INDEXES

Metropolitan	Cost	1941 averages for each city = 10 % chang Current Dow Index year ag					
area	differential	residential	non-res. res.	& non-res.			
U.S. Average	8.5	282.6	301.1	+2.10			
Atlanta	7.2	319.5	338.9	+1.85			
Baltimore	7.7	282.2	300.2	+1.90			
Birmingham	7.5	258.2	277.6	+1.52			
Boston	8.5	253.7	268.5	+1.49			
Chicago	8.9	315.8	332.2	+2.63			
Cincinnati	8.8	274.1	291.3	+3.49			
Cleveland	9.2	289.0	307.1	+1.14			
Dallas	7.7	263.6	272.2	+1.39			
Denver	8.3	289.4	307.6	+2.49			
Detroit	8.9	289.3	303.7	+1.49			
Kansas City	8.3	252.3	267.1	+1.31			
Los Angeles	8.3	288.9	316.1	+2.45			
Miami	8.4	275.2	288.9	+0.81			
Minneapolis	8.8	284.8	302.8	+3.78			
New Orleans	7.8	255.2	270.4	+3.05			
New York	10.0	297.5	320.0	+3.20			
Philadelphia	8.7	282.2	296.3	+2.63			
Pittsburgh	9.1	260.9	277.4	+1.26			
St Louis	9.1	279.7	296.4	+1.85			
San Francisco	8.5	364.3	398.6	+1.27			
Seattle	8.4	259.7	290.2	+3.18			

Differences in costs between two cities may be compared by dividing the cost differential figure of one city by that of a second; if the cost differential of one city (10.0) divided by that of a second (8.0) equals 125%, then costs in the first city are 25% higher than costs in the second. Also, costs in the second city are 80% of those in the first ($8.0 \div 10.00 = 80\%$) or they are 20% lower in the second city.

The information presented here indicates trends of building construction costs in 21 leading cities and their suburban areas (within a 25-mile radius). Information is included on past and present costs, and future costs can be projected by analysis of cost trends.



HISTORICAL BUILDING COST INDEXES-AVERAGE OF ALL BUILDING TYPES, 21 CITIES

												19	41 averag	se for ea	cn city =	- 100.0
Metropolitan area	1952	1960	1961	1962	1963	1964	1965	1st	1966 (Qu 2nd	uarterly 3rd) 4th		1 1st	967 (Qu 2nd	arterly 3rd) 4th
U.S. Average	213.5	259.2	264.6	266.8	273.4	279.3	284.9	286.3	287.3	290.4	286.6		292.7	293.7	296.5	-
Atlanta Baltimore Birmingham Boston Chicago	223.5 213.3 208.1 199.0 231.2	289.0 272.6 240.2 232.8 284.2	294.7 269.9 249.9 237.5 289.9	298.2 271.8 250.0 239.8 292.0	305.7 275.5 256.3 244.1 301.0	313.7 280.6 260.9 252.1 306.6	321.5 285.7 265.6 257.8 311.7	322.2 288.6 267.1 258.5 312.6	323.3 289.6 268.1 259.6 313.7	328.5 289.4 269.7 260.9 318.9	329.8 290.9 270.7 262.0 320.4		332.4 290.4 272.9 262.9 320.4	333.4 291.5 274.0 263.9 321.3	334.6 294.9 273.8 264.8 327.3	1111
Cincinnati Cleveland Dallas Denver Detroit	207.7 220.7 221.9 211.8 197.8	255.0 263.1 239.9 257.9 259.5	257.6 265.7 244.7 270.9 264.7	258.8 268.5 246.9 274.9 265.9	263.9 275.8 253.0 282.5 272.2	269.5 283.0 256.4 287.3 277.7	274.0 292.3 260.8 294.0 284.7	274.7 293.0 261.7 294.6 285.5	275.7 294.1 262.6 295.5 286.5	277.2 299.2 265.8 296.6 295.7	278.3 300.7 266.9 297.5 296.9		278.7 300.0 267.6 297.6 298.0	279.6 301.3 268.5 298.5 299.1	287.3 302.6 269.5 304.0 300.1	1111
Kansas City Los Angeles Miami Minneapolis New Orleans	213.3 210.3 199.4 213.5 207.1	237.1 263.6 256.5 260.0 242.3	237.1 274.3 259.1 267.9 244.7	240.1 276.3 260.3 269.0 245.1	247.8 282.5 269.3 275.3 248.3	250.5 288.2 274.4 282.4 249.9	256.4 297.1 277.5 285.0 256.3	257.3 298.0 278.4 285.7 257.1	258.2 298.6 279.2 286.6 258.0	260.0 301.6 282.9 288.3 258.8	261.0 302.7 284.0 289.4 259.8		260.8 303.6 283.4 292.0 262.3	261.9 304.7 284.2 293.1 263.4	263.4 309.0 285.2 299.2 266.7	
New York Philadelphia Pittsburgh St. Louis San Francisco Seattle	207.4 228.3 204.0 213.1 266.4 191.8	265.4 262.8 243.5 251.9 327.5 237.4	270.8 265.4 250.9 256.9 337.4 247.0	276.0 265.2 251.8 255.4 343.3 252.5	282.3 271.2 258.2 263.4 352.4 260.6	289.4 275.2 263.8 272.1 365.4 266.6	297.1 280.8 267.0 280.9 368.6 268.9	297.8 281.7 268.9 282.2 376.2 271.1	298.7 282.6 270.1 283.2 377.7 272.1	302.8 285.3 270.7 287.0 384.7 273.9	304.0 286.6 271.7 288.3 386.0 275.0		309.4 287.1 272.2 290.3 388.1 276.5	310.6 288.1 273.1 291.3 389.2 277.5	312.5 292.8 274.1 292.3 389.6 282.6	11111

Costs in a given city for a certain period may be compared with costs in another period by dividing one index into the other; if the index for a city for one period (200.0) divided by the index for a second period (150.0) equals 133%, the costs in

the one period are 33% higher than the costs in the other. Also, second period costs are 75% of those in the first period ($150.0 \div 200.0 = 75\%$) or they are 25% lower in the second period.

1941 average for each city = 100.00



Sometimes when you need more space inside it pays to put the walk-in outside

Bally makes walk-in coolers, freezers and refrigerated warehouses for both places . . .

No room to expand the refrigerated storage space in the mass feeding facility or commissary you're modernizing? Your problem is easily solved. Simply specify an outside installation of a Bally prefab. Available in all sizes from $6 \ge 6$ to $600 \ge 2$ 600 feet, and engineered to provide maximum refrigeration efficiency in tropic heat, arctic cold, snow, rain, wind . . . every extreme of weather.

Outdoor or indoor, Bally prefabs do their job superlatively. Insulation is 4-inch urethane (equal to 8½" fiberglass) U.L. rated fire-retardant, ASTM Test 1692-59T. Bally "foamed-in-place" urethane develops great rigidity, eliminating the need of structural members. 100% of every panel is non-moisture-absorbant insulation that retains its efficiency permanently.

Increasing size is easy with Bally add-on sectional construction. Relocation is equally easy. When it comes to refrigeration efficiency and fewer service problems, your client benefits from the use of any one of Bally's 76 self-contained refrigeration systems ($\frac{1}{3}$ to 7 $\frac{1}{2}$ H.P.).

For both indoor and outdoor installations, look to Bally's Engineering

For more data, circle 57 on inquiry card

Department for answers to all questions about refrigeration capacity, temperature requirements, winterized systems, and outdoor foundations. Write for Bally's 32-page booklet and urethane sample.

See our catalog in Sweet's Architectural File, No. 23a/BaL.

> Bally Case and Cooler, Inc. Bally, Pennsylvania 19503



Copyright© 1967 Bally Case and Cooler, Inc. Address all correspondence to Dept. AR-10.

SAVE TIME

BEAR Vinyl Foam Sealant Tape installs 30% faster than calking. And we can prove it.

We asked an experienced crew to compare the time it took to calk floor plates and runner tracks, with the time needed to apply BEAR Vinyl Foam Sealant Tape.

Calking required 59 seconds for 8' floor plates . . . 57 seconds for metal (plus time for loading, clipping and starting their guns).

BEAR Vinyl Foam Tape took only 41 seconds for wood, 40 seconds for metal (including time for removing the liner and butting the tape).

Time saved: 30% for wood . . . 29% for metal.

Since BEAR Vinyl Foam Sealant Tape is also outstanding for sound control . . . needs no clean-up . . . no on-site preparation . . . no special tools . . .

Isn't it smart to save time . . . and money . . . with BEAR Vinyl Foam Sealant Tape? Mail the coupon for details.



BEAR Quality ... key to real economy

Fill in — clip to letterhead — mail Behr-Manning

Division of Norton Company Troy, New York 12181

Please send application and cost data on BEAR Vinyl Foam Sealant Tape.

Name_____

Company___

Address_

City_____

For more data, circle 58 on inquiry card

Title

State_



will last through the years in this modern school



GLENBARD EAST HIGH SCHOOL, Lombard, III./NICOL & NICOL, Architects/EDWARD GRAY CORP., General Contractors

Whether it's stopping the door, holding the door or cushioning the stop . . . you can specify GJ with the confidence of getting many years of trouble-free service. There is always a variety to choose from . . . meeting varied budget requirements as well as many different functional needs. As modern schools over the country have learned . . .

IT'S ALWAYS SAFE TO SPECIFY GJ.



Send for free descriptive literature



GLYNN-JOHNSON CORPORATION / 4422 NORTH RAVENSWOOD AVE. / CHICAGO, ILLINOIS 60640

Texas firm adopts micro-records storage and retrieval

Caudill Rowlett Scott has solved the problem of information storage and retrieval by converting all of its records (visual and documentary) to a computerized microfilm file system. Information, including copies of drawings, renderings, specifications and photographs, can be located and retrieved in seconds. According to the firm, benefits accrued (including a complete duplicate set of security files) more than compensate for the system's cost, figured at less than \$13,000 per year for the first five years. And that includes reduction to microfilm of about a million pieces of past records now stored in warehouse, as well as all viewing and filing equipment with the exception of the IBM 1130 computer to which the system is adapted. (The firm has been expanding management and planning jobs for the in-house computer for about two years.)

Records must be permanent and readily accessible

Since there is no statute of limitations on the responsibility of architects in Texas, architects in that state must permanently retain their files. But the problem of information storage is compounded for CRS by a growing number of projects per year and increased quantities of file material per project. For about 160 currently active projects, the firm averages 1,200 items of record per project. Furthermore, according to C. Herbert Paseur, managing partner, CRS was aware that it was constantly redesigning many uniform construction features such as ships ladders, flashings and curbings. Still, the only alternative to redesigning was the even more time-consuming task of retrieving a particular drawing from the company's file of completed projects.

In the past this meant that a draftsman working on a particular feature, knowing that it had been done before by the firm, would go to his project manager. The project manager would try to recall what completed project drawing had the feature, and then send an office boy to search for it in the project's storage bin located in the warehouse across town. Usual results: frustrating failure. Finally the project manager, if he was determined, would go to the warehouse himself and find the correct drawing-"perhaps recognizing it by a coffee stain." Returning the drawing to the warehouse was equally chancy.


A million-piece file gets finger-tip control

With the new microfilm system, information can immediately be obtained in the 400-square-foot Information Storage and Retrieval Center (ISRC), staffed by a fulltime clerk who is responsible for maintenance, operation, filming, and all filing of information. The Master Central

File, the heart of the center, includes a micro-copy of all information on every project-the entire job history of the firm. Thus, the employee requiring specific information from a project drawing need only go to the center and obtain the appropriate aperture card or micro-jacket from the clerk, view it on the reader, and secure-within 20 seconds-either a hard copy enlarged back to original size from the viewer-printer, or a microfilm copy card for inclusion in a satellite file from the diazo copier. If specification sheets or correspondence are required, microfiche mountings may be obtained for viewing and copying. Since master file cards never leave the center, the old problem of lost or out-of-file situations is eliminated.

Security is another salient feature of the system. Should the complete office file be destroyed, duplicate cards stored in a bank vault are readily obtainable; and microfilm copies are acceptable as evidence in court, should a legal question arise.

But most important, the system provides more information in less turnaround time, permitting expensive personnel to capitalize on the firm's experience. Says Paseur: "The less time we have to devote to prosaic non-creative matters, the more we can give to approaching clients' needs in a way to meet those problems unique to his project."



Index locates any drawing in microfilm aperture card. Reader-printer makes full-size hard copy, or desk-top viewer gives instant reading.

Retrieval center provides instant recall and reproduction

All information on each project is generated, stored, and retrieved by project phases which correspond to the phases (schematics, design development, contruction documents, bidding and construction) outlined in a typical architectural contract: pre-contract information; programing reports, color renderings and model photos; construction documents, specifications; color slides, shop and asbuilt drawings.

For the filing of visual material an index card is prepared for each exhibit while it is being put on film by an outside service. The returned film is then mounted on one of the two forms of aperture cards, matched to its index card, and duplicated for filing in the security file, master file, and index file. The microfiche mountings for correspondence and specifications are also processed outside and then returned for inclusion in the master file.


Information may also be retrieved from the IBM 1130 by subject matter, enabling personnel working on current projects to benefit from all similar past project solutions. Presently anticipated categories of retrieval are 1) details, 2) component combinations of details, and 3) architectural spaces.

Computer-linked system has potential for broader use


Before full implementation of the ISRC system, a pilot study of 15 projects verified and refined feasibility of the system, and revealed a number of areas where further development would be desirable.

In addition to standard filing and retrieval operations, the system has builtin potential for expanded services which will be developed further. For example, Mr. Caudill wants additonal categorycapability built into the system, permitting research into CRS history of such specific items as "zero detailing." The jacket/microfiche concept will be utilized to film additional information including accounting records and programing and promotion files. Eventually the architectural, mechanical, electrical and plumbing production departments will each have a satellite file for their use consisting of an in-use viewing file and reader, and a portable desk viewer. The study further indicated that while quality prints can be obtained on work already completed, some changes in drafting materials and techniques would improve copy quality on future projects.

During the transition period, until the micro-copy file is fully integrated in the activity of the firm, the active central file will be maintained. But eventually, once the backlog has been filmed, all originals will be destroyed.




THIS IS A DIAZO COPY CARD IT IS USED FILING DRAWINGS



670.023 12 Card 2 ME 16 March 64 cont'd thru 7 July 64

Correspondence



Components of the computer-linked micro-records system include punched index card (top) used to locate aperture cards (center) with mounted films of drawings or renderings; or to find microfiche (bottom) which carries 16-mm mountings of pages of specifications, correspondence or other documents.

"People can work without plumbing. And they can work without air conditioning. But they just can't work without telephones."

Fairchild Hiller Corporation's facilities manager, A. S. Damiani, knows what he's talking about.

He's seen buildings outgrow their communications capacities time and time again. He's tripped over exposed wires. Cables running across floors. Seen holes being drilled for telephone wires right after a building had been finished.

And he was *determined* this wasn't going to happen to the new Sherman

Fairchild Technology Center near Washington, D. C.

That's why he called in a Bell System Architect and Builder Service Representative at the very beginning.

The result: not just the most modern telephone system possible, but a system which provides for every foreseeable *communications* need.

Data-Phone* service. TWX. Even closed circuit TV using Bell Telephone System lines.

For more data, circle 60 on inquiry card

All cabling is concealed ... yet the installation still insures the owner easy access, painless movement and quick expansion.

To make sure your next building is as modern as modern communications can make it, simply call 212-393-4537 collect. We'll send you a complete list of *Service mark


our Architect and Builder Service Representatives.





How to divide and conquer noise...with Lead

Can you imagine trying to explain wrestling techniques to a class while a volley ball game is going on in the same gym? Instructors faced with this problem found it impossible even though the gym was visually partitioned by a heavy canvas curtain. The shouts and whistles were just too much competition. In Akron's new Harvey S. Firestone High School, the problem is eliminated by a leaded vinyl curtain which divides the large gym into two acoustically-separate units. The main curtain consists of two separate sheets with a 12 inch air space between them. Either or both can be raised or lowered electrically. Secondary curtains which move on overhead tracks like draperies close off the bleacher sections along the walls. All the curtain material is leaded vinyl coated on a durable fabric backing and was supplied by the Duracote Corp. of Ravenna, Ohio. A pleasing turquoise color and an embossed pattern give it an attractive appearance. Noise annoys everyone. It destroys privacy and impairs efficiency. Conquer it with lead.

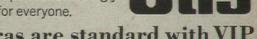


250 PARK AVENUE, NEW YORK, N.Y. 10017 The Largest Producer of Lead in the United States

ST. JOE

You get off an elevator faster than you get on. With VIP it's an advantage.

We timed people getting off elevators and getting on. There's a difference. Which led us to a new engineering development exclusive with VIP elevatoring systems: <u>door differential timing</u>. If someone's just getting off an elevator, our door timer knows, and responds accordingly. The time saved means faster service for everyone.

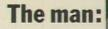


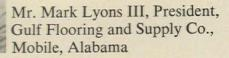
So many extras are standard with VIP

The place:




The stately First National Bank of Mobile, Mobile, Alabama





The carpets:




Bigelows. Specially created custom rug in the Board Room has colors and border design keyed to the two antique Chinese urns on either side of the fireplace.

Why do people like Mark Lyons specify Bigelow? Because they know that for every hospital, hotel, motel, bank or other commercial building, Bigelow has or can custom-create the perfect carpet. We've done it since 1825. Our carpet counselors will give you all the help you need in solving any kind of carpet problem—at no charge. Simply call your nearest Bigelow sales office. Or for a colorful, free brochure on commercial carpets, write Dept. A, 140 Madison Avenue, New York, N. Y. 10016. Find out for yourself why

people who know buy Bigelow 3

Bigelow sales offices are located in Atlanta, Boston, Chicago, Cleveland, Dallas, Denver, Detroit, Los Angeles, Minneapolis, New York, Philadelphia, Pittsburgh, St. Louis, San Francisco, Seattle.



One man operates the Honeywell Control Center that starts, stops, adjusts, reveals, alarms, monitors, analyzes, and checks almost everything in an industrial plant. Shown here: Two views of 57-acre Chrysler Corporation Sterling Stamping Plant, Detroit, Michigan. Architects and Engineers: Giffels and Rossetti, Inc., Detroit.

Now! Honeywell <u>1-man</u> Control of an entire plant that pays a 33¹/₃% annual return

That's right, most plant owners save enough in operating costs to pay for Honeywell automated control in 3 years or less...a 33% annual return on investment!

One man at the control center:

- reads and adjusts temperatures.
- starts, stops and adjusts equipment.
- protects an entire plant against fire and intrusion.

Five systems. Honeywell offers 5 different systems to fill your needs, and more fire and intrusion detectors than anyone else, so you can pick exactly the protection you need for each

commercial building job.

Greatest reliability. Only Honeywell offers microelectronic circuitry for infinite life expectancy and reliability.

Personal follow-up. There's a field staff of Honeywell Building Automation Systems Engineers to help your clients get full payback.

In short, Honeywell can design, build, install, guarantee and service the complete temperature control and protection system you need for any commercial building you design.

Make us prove it. For examples of operating economies in other plants, just mail the coupon.

	FREE BOOKLETS! Send copies of Building Automa- tion and Security Planning Guides.	Have a Build ing Automation Systems Enginee call with examples of operating eco- nomies.
	ll, Dept. AR 10-13 blis, Minn. 55408	
Title		
Firm		
Address	Same States	
		Zip

Project The Total Performance





58W WENGER BUILDING OWATONNA, MINNESOTA 55060 507-451-3010 Designers and Builders of the Finest Acoustical Enclosures

For more data, circle 65 on inquiry card



Metal walls go up faster ...and last and last with finishes of Kynar[®] 500!

Metal walls go up nearly 10 times faster than brick or masonry walls, and cost $\frac{1}{3}$ to $\frac{1}{2}$ as much. They can be taken down quickly for easy access or plant expansion.

What's the best protection for the metal? Finishes of Kynar 500! They come in a wide selection of colors; assure perfect color match panel for panel. They're durable: won't crack or craze, take abrasion in stride. Accelerated tests by Pennsalt, plus years of exposure data project 30 years of maintenancefree life!

For your next industrial building, consider metal walls highlighted by a colorful finish of Kynar 500. For more information, contact Plastics Department, Pennsalt Chemicals Corporation, 3 Penn Center, Philadelphia, Pa. 19102. (215) LO 4-4700.

Make your base specification Kynar 500! **PENNSALT**



For more data, circle 66 on inquiry card

ON THE CALENDAR

NOVEMBER

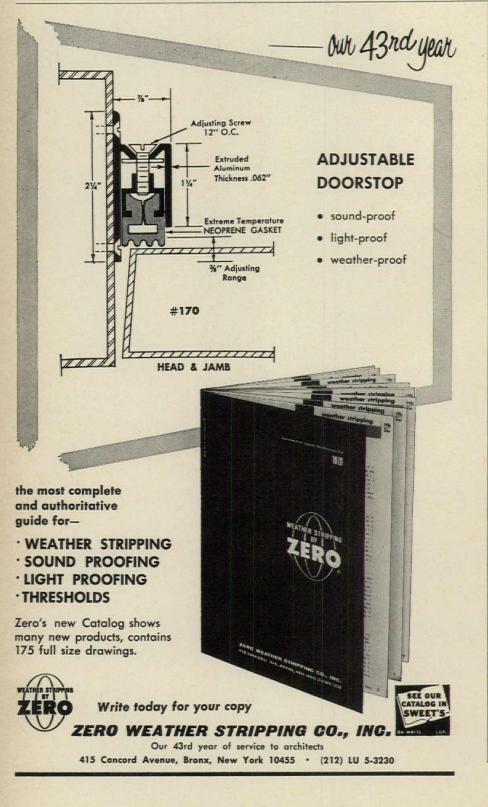
2-4 Central States A.I.A. Regional Conference—Mayo Hotel, Tulsa, Okla.

5-7 Western Mountain States A.I.A. Regional Conference—Broadmoor Hotel, Colorado Springs, Colo.

14-16 North Central States A.I.A. Regional Conference—St. Paul Hilton, St. Paul, Minnesota. **15-17** Semi-annual meeting of Consulting Engineers Council of the United States—Olympic Hotel, Seattle.

30-December 1 Seminar on "Metallic Materials in Architectural and Structural Applications"—Polytechnic Institute of Brooklyn, Brooklyn, N. Y.

30-December 2 International Conference on Masonry Structural Systems, conducted by the College of Engineering, University of Texas—University of Texas, Austin.



OFFICE NOTES

OFFICES OPENED

Don Brandenburger, A.I.A., announces the establishment of offices for the practice of architecture and planning, 251 Kearny Street, San Francisco.

Howard Francis Sims is now engaged in architectural practice with offices at 321 South Main Street, Ann Arbor, Mich.

Wiley & Wilson, consulting engineers and associated architects of Richmond and Lynchburg, Va., have opened North Carolina offices in Suite 1923, Wachovia Building, Winston-Salem.

Preston R. Luce is now engaged in the general practice of architecture with offices at the Woodbury Building, Hampton, New Hampshire.

H. Carleton Godsey has opened an office as H. Carleton Godsey Associates, A.I.A., Architects providing comprehensive architectural services at 334 East Broadway, Louisville.

Clark and Enersen—Olsen, Burroughs and Thomsen, a Lincoln, Nebraska firm of architects, engineers and planners, has opened a branch office at Grand Island, Nebraska. The new office is headed by architect Larry Westerbeck.

W. Kelly Oliver announces the opening of an office for the practice of architecture at 305 Detroit St., Denver.

NEW FIRMS, FIRM CHANGES

The firm **Gertzoff**, **Nuckolls and Warfel**, **Inc.** has been established at 207 East 37th St., New York City. The new lighting consultant firm will specialize in architectural and in theatrical illumination.

Bradford Shaw has formed a partnership with Robert L. Hamill Jr., A.I.A. The new firm name is Hamill/Shaw Associates, located at 1120 Lewis St., Boise, Idaho.

John K. Harasciuk has been named senior planner in the firm of Morton Z. Levine and Associates, Inc., Architects, Engineers and Planners, Skokie, III.

Earl A. Freels and Robert S. Borders are now on the architectural staff of Linesch and Reynolds, environmental planners of Long Beach, Calif.

The architectural firm John Morse & Associates of Seattle has named James F. Hamilton an associate of the firm.

Clifford J. Ocheltree Jr. has joined P & W Engineers, Inc. of Chicago as chief mechanical engineer.

J. Streeter Wiatt Associates announce that the firm's name has been changed to Wiatt, Watson & Cole Architects. Their office is at 746 Adams Ave.,

continued on page 125

For more data, circle 67 on inquiry card

George Nemeny uses ceramic tile for beauty and freshness to up-date Stanford White design.



George Nemeny (F.A.I.A.) tore down walls, installed skylights, window walls and white ceramic tile to update this Kings Point, N.Y., house designed by Stanford White at the turn of the century. He flooded the dark interior with light and centered on highlighting a magnificent view of Long Island Sound while retaining the spirit of the Classic Revival original.

Glazed ceramic tile for kitchen countertops and splash areas provides a sanitary, scratch-stain-burn-

resistant and easy-to-clean surface for preparing food. The center island topped with tile offers an attractive cooking and snack spot with work and storage areas combined.

Unglazed ceramic tile gives a safe, non-slip, easy-to-clean surface for bathroom floors, walls and the step-up tub in the master bath. Floors in the kitchen, dining room, powder room and solarium are also ceramic tile. The builder for this rejuvenation was Laimons Birkmanis and Cramer Bros. of Cold Spring Harbor installed the tile.


For a long-lasting, carefree material that offers you unlimited design ideas for interior and exterior use in either new or remodeling projects, specify ceramic tile made in the U.S.A. The triangular mark at right appears on every carton of wall tile, ceramic mosaic tile and quarry tile when you select and install Certified Quality Tile. This seal is your skystika Isa ash

assurance that tile is regularly sampled and tested by an independent laboratory to meet the most rigid government specifications (SPR R61-61 and SS-T-308b).For more data about Certified Quality Tile and tile installation see Sweets Architectural File or write: Tile Council of America Inc., 800 Second Avenue, New York, N.Y. 10017.

MEMBER COMPANIES: American Olean Tile Co., Inc. • Cambridge Tile Manufacturing Co. • Continental Ceramic Corporation • Florida Tile Industries, Inc. • Gulf States Ceramic Tile Co. • Hoffman Tile Mfg. Co., Inc. • Huntington Tile, Inc. • Keystone Ridgeway Company, Inc. • Lone Star Ceramics Co. Ludowici-Celadon Company • Marshall Tiles, Inc. • Mid-State Tile Company • Monarch Tile Manufacturing, Inc. • Pomona Tile Manufacturing Co. • Sparta Ceramic Company • Summitville Tiles, Inc. • Texeramics Inc. • United States Ceramic Tile Co. • Wenczel Tile Company • Western States Ceramic Corp.

This is our 4000 Series — the 4th design from the Alma Trend Program. Another reason why Alma is the world's leading manufacturer of wood office furniture. For ALMA catalogs showing this and the other Trend lines write on your letterhead to Alma Desk Company, Box 271, High Point, N. C. 27261.


window pain't



William Bayley windows—both aluminum and steel—may be specified with the new Bayco finish. Unlike traditional paint, Bayco finish won't crack, peel, blister—and it resists chemical attack. Big advantages are **low cost** color control by the architect, tough protective finish that lasts for years, and no field painting. Bayco finish is applied by a special process to fabricated windows only after super cleaning and super drying. And, of course, Bayley will join your team to achieve the color effect you want. Bayco finish is also available on Bayseal weather stripped steel windows. For details write The William Bayley Company, Springfield, Ohio 45501.

For more data, circle 70 on inquiry card

We've improved grass cloth.



We call ours Tamara. It's a Koroseal vinyl wall covering.

It gives you the same expensive look of natural grass cloth, but there the similarity ends.

Koroseal is economical.

It resists smudges, scratches, stains and all the other perils that ruin the real thing. It won't shred, chip, flake, yellow, fade or crumble.

It's easy to hang, too. To keep clean. It's washable, over and over again. Even flame-resistant.

Koroseal grass cloth comes in Pure White, Bone White, Tea Leaf Green, Eggshell, Ivory, Opal, Oriental Blue, Bamboo, Limed White, Natural, Hemp (a few shades darker than natural), Olive, Ming Red, Taiwan Tan, and Char Brown.

We've improved other natural wall coverings as well. Burlap. Split cork bark. Silk. Linen. Handwoven straw. Tapestry.

If you like the real thing, you'll like our improved version of it even more.

So next time, use Koroseal vinyl wall covering. 30 patterns. 500 colors. Write

B.F.Goodrich Consumer Prod-

ucts, Akron, Ohio 44318. Koroseal-T.M. Reg. U.S. Pat. Off.



Anemostat[®] diffusers silent, efficient performers at the Los Angeles Music Center

MARK TAPER FORUM

AHMANSON THEATRE

Air diffusers for the \$33.5-million Music Center of Los Angeles County had to meet these primary criteria—blend with the elegant decor, deliver effective air flow patterns in huge halls as well as smaller areas, and be quiet enough not to disturb the sensitive ears of music lovers.

Several types of Anemostat diffusers were chosen for the trio of outstanding buildings. In the Dorothy Chandler Pavilion and Ahmanson Theatre, for example, Anemostat's ALD Architectural Linear Diffusers became unobtrusive elements of the interiors. These linear units distribute 250,000 CFM of air to the pavilion with no audible hisses or hums.

Anemostat EA-1 square diffusers and C-2 circular diffusers handle smaller spaces in the three buildings. They mount flush, look trim, and offer similar air handling flexibility and quiet operation.

Write for a catalog of Anemostat's complete line of air distribution equipment. Anemostat Products Division, P.O. Box 1083, Scranton, Pa. 18501.

Architect and Engineer: Welton Becket & Associates • General Contractor: Peter Kiewit Son's Company • Air Conditioning Contractor: F. B. Gardner Company, Inc. (pavilion); A&S Air Conditioning Company (forum and theatre)



ARCHITECTURAL LINEAR DIFFUSER



DOROTHY CHANDLER PAVILION

ANEMOSTAT PRODUCTS DIVISION


Jamison Food Service Doors match your brightest, cleanest, most sanitary interiors





Jamison FS double cooler and freezer doors in hotel kitchen are completely stainless clad for easy cleaning and bright appearance.

Lightweight Jamolite[®] plastic doors offer modern, attractive appearance. Door in foreground is cooler door. Jamolite freezer door with Frostop[®] is in background.



National Sanitation Foundation Testing Laboratory, Inc. has awarded seal of approval to Jamison Metal Clad and Jamolite Food Service Doors as meeting high public health standards.

In food service installations throughout the country, attractive Jamison doors are by far the leading specification. For better appearance, for easier operation and longer life, the top choice is Jamison! Write for catalog data to Jamison Cold Storage Door Co., Hagerstown, Md.



See-Thru plastic door for food service is transparent, lightweight and easy to operate. Door is acrylic plastic, 1" thick.



For more data, circle 73 on inquiry card



Dos Pueblos High School photographed 10 months after erection. Architect: Cooke, Frost, Greer & Schmandt, Santa Barbara, California. Structural Engineer: Stanley H. Mendes, Santa Barbara, California. General Contractor: James I. Barnes Construction Company, Santa Monica, California. Structural Steel Fabrication & Erection: Griffin Fabricators, Inc., subsidiary of Griffin Steel and Supply Co., Inc., Bakersfield, California.

The exterior columns in Dos Pueblos High School, Santa Barbara, California, a 17-building complex, are made of the steel that "paints" itself—USS COR-TEN Steel. As it weathers, USS COR-TEN Steel develops a tight, dense oxide coating that seals out corrosion. If the oxide is scratched, it heals itself.

The architect chose COR-TEN Steel for its rich, earthy color and texture, and to minimize maintenance. Steel which required painting would have cost less initially, but, in the long run, would cost considerably more than COR-TEN Steel because of the need for periodic maintenance and repainting.

Bare USS COR-TEN Steel is a natural for maintenance-free good looks in structural use. It is about 40% stronger than structural carbon steel, so members can be lighter and more graceful. USS COR-TEN Steel is available in a full range of structural shapes, plates, bars, and sheets. For full details on USS COR-TEN Steel for architectural use, contact a USS Construction Marketing Representative through our nearest sales office, or write U. S. Steel, Room 4683, 525 William Penn Place, Pittsburgh, Pa. 15230. USS and COR-TEN are registered trademarks.

S) United States Steel: where the big idea is innovation



2½ ton hi-fi.

A bit heavy for the average living room, but just perfect for the 24,000



square-foot arena at the new Anaheim Convention Center. 2¹/₂ tons of Altec "Voice of the Theatre"[®] speaker components make up a speaker system straight out of a concert hall. Just what the Center's arena needed to sound like one.

The giant cluster, covered with grille cloth, is suspended from the

arena's dome. It provides speech and music reinforcement for events as diverse as boxing and ballet, musicals and mass meetings. Hence the need for concert hall quality. Hence Altec.

Altec sound equipment is used



Architect: Adrian Wilson & Associates. System installed by Hannon Engineering, Inc., Los Angeles, an authorized Altec Sound Contractor.

throughout the 15-million-dollar complex. Modern all-transistor amplifiers, control consoles, and a multitude of low and high-level speakers and speaker systems contribute to the perfection of the total environment designed into the Convention Center.

Altec sound systems are installed and maintained by factorytrained authorized Altec Sound Contractors. You'll find one listed in the ``Yellow Pages'' under ``Sound Systems.'' Please give him a call to discuss your sound project, present or pending. Or for further information, write Dept. AR-10.



A Division of LTV Ling Altec, Inc. Anaheim, Calif. 92803

KINNEAR

offers the many benefits of coiling operation to many public building applications...


Kinnear has the product to do the job that is required - be it a rolling door, rolling shutter or rolling grille. Each of them offers the space economy and durability of upward coiling operation. In the interlocking slat, Kinnear Engineers originated the design principle that has now been time proven throughout the world for over 70 years. And to this day, it has not been excelled for efficiency from any standpoint.

rolling doors...

Stored on a compact coil above the lintel, all floor, wall and ceiling space around the opening is cleared when the door is open. When closed and locked, the heavily galvanized steel, interlocking slat curtain gives maximum protection against weather, fire, vandalism — and hard daily use. (Also available with automatic closing mechanism and U/L Labeled as a fire door.)

Ask about Kinnear "Chart Doors" - push-up chain or motor operated. Frequently, with a little alteration of your specification, they can be used with a savings of many weeks of delivery time.







rolling shutters...

Whether it's a pass window, concession counter - or even a wall cabinet — it can be neatly and securely closed and locked with a Kinnear Counter Shutter. Developed especially with architectural appearance in mind, all mechanism is designed for maximum concealment and the curtain is composed of a small artistic steel, stainless steel or aluminum flat slat.

Where a fire rated counter shutter is required ask about the new FYR-DOR.

rolling grilles...

When it's desirable to barricade an opening or corridor against trespassers, without sacrifice of air, light or vision, the Kinnear Rolling Grille is a perfect answer. The ornamental assembly of steel or aluminum bars and links is attractive in any style architecture; and flexibility and operating efficiency of the grille are similar to Kinnear Doors or Shutters. For the ultimate in convenience they can be equipped with electronically controlled motor operation.

When you specify any of Kinnear Products, you have the safeguard of "Registered Life Extension" backed by Kinnear's nationwide installation and service organization. Call Kinnear on your projects.

Also manufacturers of door operators and wood, steel, aluminum or fiberglass overhead doors.



Saving Ways in Doorways Since 1895

KINNEAR CORPORATION and Subsidiaries

1877-80 Fields Ave., Columbus, Ohio 43216 Factories:

Columbus, Ohio 43216 • San Francisco, Calif. 94124 Centralia, Wash. 98531 • Toronto, Ont., Canada

Offices & Representatives in All Principal Cities - Listed in Yellow Pages under "Doors." Also see Sweet's!

Dane County Memorial, Madison, Wisconsin, Contractor: Anthony Grignano Co., Madison, Wisc., Architects: Law, Law, Potter and Nystrom, Madison, Wisc.



At last, white that endures.

Bold, beautiful CORNING[™] Wall Panels.

New to architecture: glass ceramic, Pyroceram[®] material.

Light as aluminum. Surface hard as steel.

Nonporous. Impervious.

Starts clean. RAINS CLEAN. Stays clean. DEFIES abrasion, corrosion, impact, hurricanes.

Opaque. Translucent (amber when backlighted at night!)

Matte/gloss. Smooth/textured.

Stays flat. Won't ripple.

No stress or other temperature effects; expansion near zero.

Exterior. Interior.

Price: Competitive. Installation: Standard curtain walls, window walls, veneers.

CORNING Wall Panels: Valid as your concepts, lasting as your construction.

Like the white? Wait 'til you see our bronzes and blacks!

Brochure. See card.







No: 101

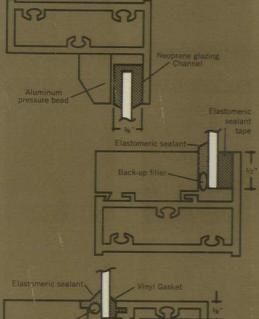


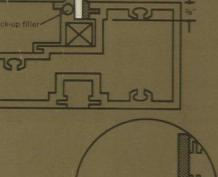


No. 103

No. 104

SUGGESTED GLAZING DETAILS





truded Neoprene f-locking gasket

CORNING WALL PANELS MAY BE SPECIFIED FOR PURCHASE THROUGH:

Anaconda Aluminum Company Architectural Products Division 4785 Fulton Industrial Blvd., S. W. Atlanta, Georgia 30301

Brown & Grist, Inc. 25 Tylor Avenue Newport News, Virginia 23607

Ceco Corporation 5601 W. 26th Street Chicago, Illinois 60650

COMPRO Corporation The Alumiline Corporation 10 Dunnell Lane Pawtucket, Rhode Island 02860

Construction Specialties 55 Winans Avenue Cranford, New Jersey 07016

Cupples Products Corporation 2630-50 S. Hanley Road St. Louis, Missouri 63117

Fentron Architectural Metals Corporation 62-35 30th Avenue Woodside, New York 11377

Fentron Industries, Inc. 2801 N. W. Market Street Seattle, Washington 98107

General Bronze Corporation 333 Crossways Park Dr. Woodbury, New York 11797

Hope's Windows, Inc. 84 Hopkins Avenue Jamestown, New York 14701

Kawneer Company, Inc. 1105 North Front Street Niles, Michigan 49120

Lupton Manufacturing Co., Inc. 700 E. Godfrey Avenue Philadelphia, Pennsylvania 19124

North American Aluminum Corp. 5575 N. Riverview Drive Kalamazoo, Michigan 49004


Northrup Architectural Systems 999 South Hatcher Avenue City of Industry, California 91745

Porterfield Industries, Inc. 164 N. W. 20th Street Miami, Florida 33127

Soulé Steel Co., Inc. 1750 Army Street San Francisco, California 94124 CORNINGTM Wall Panels Corning Glass Works

00

CURTAINWALL SYSTEM Curtainwall Panels



Introducing a wall...that rolls into a wardrobe

... holding 4 hats, 6 topcoats, 3 pair of rubbers, a set of galoshes, an attaché case and a few strange executive-type items (to name a few). This office space saver is designed for architectural beauty, reliability and simple installation. For product excellence in executive office equipment and accessories, with the architect/designer in mind, specify...



204 DUK-IT BLDG., BUFFALO, NEW YORK 14210




You will when you light with our new Air Troffers

Wakefield Air Troffers let you say goodbye to heat build-up, smudgy ceilings and stale air. Our three new models adapt to your every need. One unit, the ASR, brings in a continuous flow of fresh, clean air, while the HTR model removes heated air. The benefits are multiple. Along with a fresher environment, you get cooler, more efficient fluorescent tubes. And if you want to combine complete air exchange, try our CTR model.

Here's something else you get with all three units: Adjustable air flow, dirt and light traps, a selection of lenses and a wide choice of boots. What about looks? Wakefield Air Troffers give the architect a sleek, simple, uncluttered design. A design that won't clash with his. Modular 1' x 4' and 2' x 4' sizes add even more versatility in use. So whether you're lighting a room or a building, why not cool it, too? Send for our new Air Troffer catalog, while you're thinking about lighting. It's free. And it could be the brightest move you'll ever make.

ITT Wakefield Lighting Products, International Telephone and Telegraph Corporation, P. O. Box 195, Vermilion, Ohio 44089.





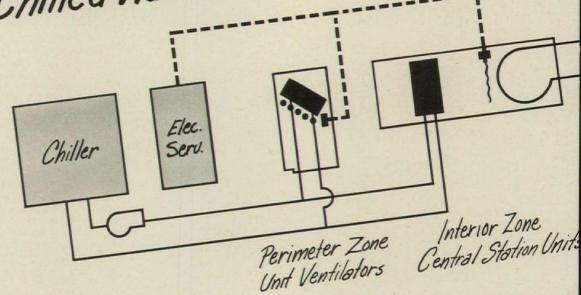
New Sturgis 1700 Line chairs only look expensive.

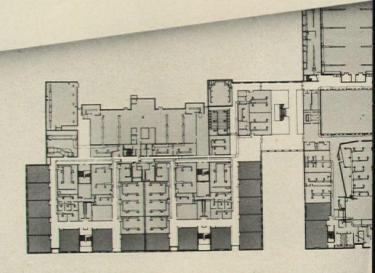
Slim. Smart. With hidden hardware and a metal back support that's neatly contoured and concealed inside the upholstery. Plus special flat spring suspension in the foam cushion to provide comfort and prevent wrinkles. Price? Surprisingly low. If you're searching for a chair bargain that doesn't look—or feel—like one, send for a color brochure on the Sturgis 1700 Line. The Sturgis Company, Dept. AM-111, Sturgis, Michigan 49091.

A single climate conditioning system would be fine if you had no outside rooms in your plans. But...

Ed Davies had to design for outside and inside room

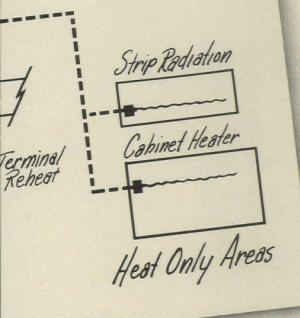
Chilled Water-Electric Heat

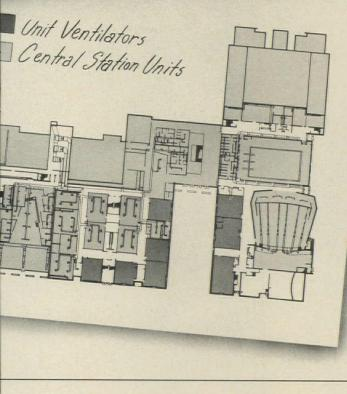




Everett Associates, Architects; The Gilboy Associates, Consulting Engineer; Joseph B. Rogers, Mechanical Contractor.

t Freedom High. And he did it at \$2.47/sq.ft.





If Freedom High School in Bethlehem, Pennsylvania, had all interior classrooms, Ed Davies of Gilboy Associates could probably have called for a central system and been done with it.

But Freedom High wasn't designed that way. It has both perimeter and interior rooms, and no one system—unit or central—would do the best job for both situations.

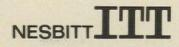
So he designed a system for Freedom High using central equipment for interior zones and unit ventilators for peripheral classrooms. And every bit of that equipment came from one source: Nesbitt. The system uses chilled

The system uses timiled water for cooling and electric resistance for heating. A central chiller feeds both the individual Nesbitt Unit Ventilators and the Nesbitt Central Station Units. This unusual combination resulted in the lowest installed tonnage of air conditioning. For heating, the unit ventilators use five-step electric heating elements, while the central station units use electric heating with terminal reheat.

(An interesting sidelight: the school was originally designed with a Nesbitt fourpipe all-hydronic system. But the electric company offer of a blanket one-cent energy rate, with no demand, applicable to both lighting and air conditioning, prompted this change to a chilled water cooling, electric heating system. Nesbitt could handle that one too with no trouble.)

The combination system at Freedom High provides fulltime, room-by-room control even when spaces are sub-divided or opened up. And all for \$2.47 per square foot for year-round air conditioning -\$4.15 for the complete air conditioning and electric contracts.

Write for the Freedom High Cost Data Report. Nesbitt Operation, ITT Environmental Products Division, Philadelphia, Penna. 19136.





OFFICE NOTES

continued from page 104

Montgomery, Ala.

Kemp Mooney has joined Stevens and Wilkinson as a designer. The architecture-engineering firm is located in Atlanta, Georgia.

John F. Hennessy, Jr. has been elected president replacing John F. Hennessy, Sr. in the consulting engineering firm of Syska & Hennessy, Inc. Arnold L. Windman and Alfred C. Zuck have been elected as vice presidents. The firm is at 144 East 39th St., New York City.

David F. M. Todd, A.I.A. announces that the firm Ballard Todd Associates will continue the practice of architecture as David Todd and Associates at 305 East 65th St., New York City.

The Vancouver, B. C. architectural firms of Townley & Matheson, Kelly Humphrey & Ritchie and John L. Kidd and Associates have merged to form the firm Townley, Matheson & Partners. The new firm will work in conjunction with Dexter, Bush & Associates, Ltd.

Architect **Robert J. Grossman** has been named an associate of **Trogdon-Smith, Architects, A.I.A.** located at 800 Sherwood Bldg., Spokane, Wash.

David R. Gallagher, A.I.A. and Philip L. Vander Myde, A.I.A. are now associate partners of Vosbeck-Vosbeck Associates, Architects, The Lloyd House, 220 North Washington St., Alexandria, Va.

Larry Vance is now with Richard Weingardt & Associates, Consulting Engineers in Denver and Sterling, Colo.

Woodward, Clyde, Sherard & Associates have named Dr. Robert L. McNeill and George E. Hervert principals; Dr. Yves Lacroix and Gerald L. Baker vice presidents; and eight new associates, Lloyd Cluff, Lewis Oriard, William Black, Louis Lee, Donald Westphal, Leonard Krazynski, William Johnson, and Frank Waller. The firm maintains 13 offices in cities across the country.

Richard L. Dorman A.I.A. announces the association of Peter Munselle A.I.A. and the formation of Dorman/Munselle Associates, Architecture and Planning. The new firm, formerly Richard L. Dorman A.I.A. and Associates, is at 113 North San Vicente Blvd., Beverly Hills.

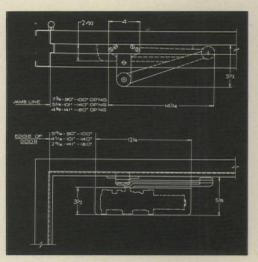
Fred Toguchi Associates Architects has appointed Deryck G. Muehlhauser an associate in the firm.

David Schwerd, Saunder Schaevitz and Joseph P. Napolitano are now junior partners of Rouse, Dubin & Ventura Architects/Engineers, 55 W. 42 St., New York.

Faulkner, Stenhouse, Fryer and Faulkner, Architects have admitted Wallace J. Nichols, A.I.A. as associate.

continued on page 131

For more data, circle 81 on inquiry card



Details of installation for stop-face-mounted "Smoothee" closer shown in photograph

Main features of the LCN 4110 Smoothee[®] Door Closer


1 Fully hydraulic, providing efficient, full rack-and-pinion control of the door

2 Easily adjustable general speed, latch speed and spring power (may be increased 50%)

3 Adjustable hydraulic back-check fully effective before 90 degrees of door opening
4 Available with hold-open or fusible link hold-open arm (90° to 180° opening)


5 Finished tan lacquer, statuary, aluminum or prime for painting to match trim; plated available

Full description on request or see Sweet's 1967, Sec. 16e/Lc



LCN CLOSERS, PRINCETON, ILLINOIS A Division of Schlage Lock Company Canada: LCN Closers of Canada, Ltd. P.O. Box 100, Port Credit, Ontario

PHOTO: Auditorium Entrance, North Central High School, Indianapolis, Indiana; Everett I. Brown Company, Architects



you see so much more in carpeting when you call in Berven of California

The sharp pencil of a tight budget need not cross out the aesthetic contribution of Custom Carpeting. Question is: How tight is "tight"? For example, Berven Of California will custom-dve and customweave a wide selection of its custom qualities at a cost comparable to that of other's mediumpriced stock broadloom. These are but the beginning of intriguing custom effects designed to give your project a rewarding touch of individuality. Should you decide, however, that the budget calls for stock broadloom. aesthetics still need not be overlooked. Turn to Berven Tufted Broadloom. Discover the fresh textural styling and sure use of color that spring from our Custom Carpet heritage. The pricing is most refreshing, too. May we call or send samples?

For more data, circle 82 on inquiry card

THE BERVEN OF CALIFORNIA RANGE Manufacturers of: Tufted Broadloom; Custom Tufted Rugs and Carpet; Stock Design and Custom Designed Handmade Rugs and Carpet; Hand-loomed Reversible Chenille; Custom-braided Rugs; Hand-loomed Reversible Broadloom.

Distributors of: *Roxbury Broadloom (Axminster, Velvet, Knitted, Tufted); *Loma Loom Rubber-backed Carpet; *Ozite Outdoor-Indoor Carpet, Carpet Tile, Rubber and Felted Lining. *western states

BERVEN OF CALIFORNIA General and Administrative Offices: 2600 Ventura Avenue, Fresno, California 93717 • (209) 268-0771 • Sales Offices and Showrooms: Chicago • New York • Miami • Minneapolis • Dallas • Houston • Denver • Phoenix • Seattle • Spokane • Portland • Sacramento • Fresno • Los Angeles • National City • San Francisco • Honolulu






At 40 below, Saraloy bends your way.

Flexible in temperatures ranging from -40° to +175°, Saraloy® 640R brand plastic flashing has no plasticizers, hence no migration. This means long life, no call-backs. Can be cut to fit on the job. Solvent weldable.







American Bridge can show you how to save money with steel on practically any type of building

Name your building. Chances are American Bridge can show you how to save money with steel—especially in the planning stage. We've been involved in more different types of steel construction—both large and small—than any other fabricatorerector in the country. Whether office buildings, industrial buildings, bridges, stadiums, tanks, schools—you name it—American Bridge has built it.

Modern buildings have structural steel frames for some very good reasons. For instance, new high strength structural steels cut costs and weight because they're two to three times stronger than carbon steels. Steel is weldable and makes bracing and fastening much simpler. With steel you can integrate structural and architectural space for low unit cost and low unit weight per square foot of floor area. You can use a combination of steels at different strength levels to achieve almost any aesthetic effect while you cut costs. There's no special season for steel, either. It goes up fast any time of the year. And when it's time to remodel, steel makes it less expensive and easier. Only steel can be safely altered, extended or reinforced without damaging the integrity of the building's structure.

We're steel specialists—so we can give you the best structural work possible for the least cost. American Bridge starts from scratch on every job—no matter what the size—to find ways to fabricate and erect your structure as efficiently as possible. Talk to American Bridge first about any building or remodeling project. Write American Bridge, Room 4777, 525 William Penn Place, Pittsburgh, Pa. 15230.

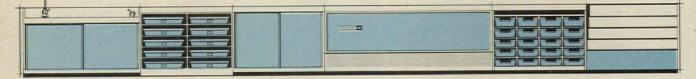


UNIT VENTILATORS

Circular, trapezoidal, hexagonal schools. We give them the air they need.

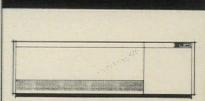
> There's no end to school design possibilities with AAF/Herman Nelson unit ventilators doing the heating, ventilating and air conditioning. AAF/Herman Nelson unit ventilators deliver fresh, clean air to schools with low window sills, schools without windows at all, to circular schools, cluster schools and schools with flexible floor plans. Whatever shape today's schools take, we make the ideal thermal environment to fit. Chances are, we've already got the classroom heating, cooling and ventilating system for the school you've yet to design. Or, if a school air problem has you cornered now, your Herman Nelson representative could well be a great help. In any event, call or write American Air Filter Company, Inc., 215 Central Avenue, Louisville, Kentucky 40208. By the way, Herman Nelson knowhow and products are also available in Canada.





For more data, circle 84 on inquiry card


A complete line for any school application



SC (self-contained) UNIvent is the most versatile through the wall unit ventilator ever. Lets you air condition an entire new building or older ones one room at a time. Can be installed first for heating and ventilating only, then sealed refrigeration section can be added when budgets permit. Cooling capacity is 45,000 BTU/hr. Up to 100% outdoor air for natural ventilation. Choose from seven fully automatic models, for steam, hot water or electric resistance heating. Readily fits supply piping from existing heating systems.

In a Tree B			

NELSON/aire cabinet heater and air conditioner. Ideal for offices, entranceways and smaller rooms. Thin-profile unit adapts to any wall thickness. Can be used with steam, hot water, or electric resistance coils. Self-contained units available in 8,000, 12,000 or 15,000 BTU/hr cooling capacities. Lets you air condition now or later.



CEILING UNIT VENTILATOR. New line offers unmatched flexibility with four outdoor air inlets, four return air inlets and four conditioned air outlets. Two models (1500 and 2000 cfm) handle up to $\frac{1}{2}''$ external static pressure. Ideal for remote locations. Other models for operation to $\frac{1}{4}''$ external static pressure include 750, 1000 and 1250 cfm capacities. Complete choice of coil options. Units can be mounted exposed, in soffit, partially or fully recessed, and concealed. Motor and bearings are sealed and permanently lubricated.



For more data, circle 84 on inquiry card

OFFICE NOTES

continued from page 125

George W. Neff, Herman A. Hassinger and Gerald F. Schwam announce the affiliation of their architectural practices and the opening of an office under the name George W. Neff/Hassinger and Schwam, Architects-Planners. The new firm's offices are at 39 East Schoolhouse Lane, Philadelphia.

Anton Tedesko, D. Eng., formerly with Roberts and Schaefer Company, is now in private consulting engineering at 26 Brookside Circle, Bronxville, N.Y.

Albert Edwards Margetts, Jr., R.A.I.C., has joined the Detroit firm of Eberle M. Smith Associates, Inc., Architects and Engineers, as a staff architect. The firm is located at 950 West Fort Street, Detroit.

The architectural firm, Damon-Worley-Cady-Kirk & Associates of Cleveland and Youngstown, Ohio, has named Thomas W. Bode and Jack C. Wessenauer associates. They are based in the Youngstown office, 275 West Federal St.

Paul Kennon, A.I.A., has joined Caudill Rowlett Scott, Houston architects, planners and engineers, as an associate.

Burns & McDonnell Engineering Company has admitted Walter R. Giese, A.I.A., to partnership. The firm is at 4600 East 63 St. Trafficway, Kansas City, Mo.

Wilton L. Ferguson, Louis N. Maloof, Edward F. Menefee, Edward C. Wundram and John A. Wurz are now partners in the architectural and engineering firm of Heery and Heery.

Lester H. Seiler has been named a vice president of A. Epstein and Sons, Inc., architects and engineers of 2011 West Pershing Road, Chicago.

Angus McSweeney, Inc. announces the formation of a new corporation under the name of McSweeney and Schuppel Architects, Michael D. Kelly Associate. The address remains 2960 Van Ness Ave., San Francisco.

Everett D. Finney has joined the New York office of Charles Luckman Associates as project architect.

George E. Galayda has been named an associate of Smith, Hinchman and Grylls Associates, Inc., Detroit-based architects, engineers and planners.

Swensson and Kott Architects Inc. announce the opening of its new facilities at 2104 Sunset Place, Nashville, and the change of its name to Earl Swensson Architects Inc.

Albin H. Rothe Associates, Inc. has opened a new office under the name Albin H. Rothe, Architect and Construction Management Consultant, 7 Oak Drive, Upper Saddle River, New Jersey.



TOUGH AND TENACIOUS



Rixson's No. 808 and 0808 series overhead concealed (in a $1\frac{3}{4}$ " x 4" head frame) closers—Small in size yet tough enough to do the job minimum maintenance—optimum door control safety.

No. 808 for center hung, single or double acting doors—No. 0808 for independently hung single acting doors. Both offer adjustable closing speeds ... selection of dead stop and/or automatic hold-open positions ... pressure relief valve and mechanical back-check.

For all medium traffic doors of 200 lbs. or less . . . experience proves you cannot specify a better overhead closer.

RIXSON CLOSERS

A DIVISION OF RIXSON INC. FRANKLIN PARK, ILLINOIS • REXDALE, ONTARIO



Facings and Construction: Aluminum Co. of Canada. Architect: Karl Schwanzer, Vienna.

How many sandwiches can you count in this Expo 67 pavilion?

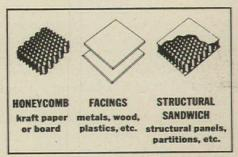
There are 264 triangular aluminum faced panels in the Austrian Pavilion.

And every one is fabricated with Union Camp Honeycomb structural sandwich core.

Why Union Camp Honeycomb?

Most of the Expo 67 pavilions are built on newly filled land, and beefing up a foundation is expensive. But structural sandwich panels made with honeycomb keep weight to a minimum while maintaining maximum strength. In fact, honeycomb has the most favorable strength/weight ratio of any structural core material made. Yet honeycomb core density is only 11/2 lbs. per cubic inch.

Modular honeycomb panels require less time and labor than conventional construction. Floor, wall and roof sections are lighter and easier to handle. So if your building problems involve strength, weight or economy, maybe you should get to the core of the matter, too. With Union Camp Honeycomb.



Honeycomb, as manufactured by Union Camp, is a resin-impregnated kraft fibre structure fabricated as to form nested hexagonal shaped cells. This remarkable lightweight material is similar in appearance and principle to the honeycomb of bees-yet is as modern as the space-age. Honeycomb is manufactured in various grades and sizes and can be designed to meet the requirements of a variety of design problems. Honeycomb is especially effective when panels combining light weight and high structural strength are required.



Austrian pavilion's large modular struc tural units are made up of four separate panels. Each panel is filled with Union Camp kraft Honeycomb cores. Thes give facings continuous support—elimi nate need for rivets or spot welds that have to be finished off before painting

HONEYCOMB CORES




Union Camp Corporation, 233 Broadway, New York, New York 10007

ARCHITECTURAL RECORD OCTOBER 1967

COMPLEXITY AND CONTRADICTION IN THE WORK OF ULRICH FRANZEN


Ulrich Franzen believes that his buildings get their design energy through the successful resolution of problems posed by their environment. No advocate of universal flexible space, he asserts: "If you can move a building from the place for which it was designed to a different place, and it still looks good, it is a bad building."

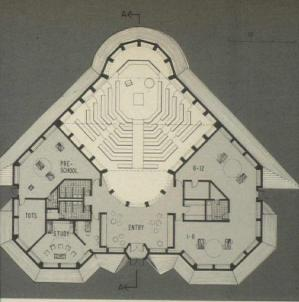
The four current projects which follow reveal that in his reach for the ideal design for a particular program and setting, Franzen is well served by a design vocabulary made extensive by his strong understanding of modern as well as historic forms. This enlightened eclecticism caused his work to exhibit the principles of complexity and contradiction long before they were in fashion and codified by architect Robert Venturi—indeed at a time when the work of most architects still professed the virtues of simplicity and consistency. Now that almost every one has begun to play a more complicated esthetic game, adepts like Franzen deserve close study.



THE ELK GROVE UNITED PRESBYTERIAN CHURCH: A SKILLFUL ASSEMBLY OF ADAPTED FORMS

Lionel Freedman photos-except as indicated







► Architect Ulrich Franzen is singularly able, as in this new church project, to produce an accomplished synthesis of assorted stylistic elements, each of which has been boldly stated and correctly used. This design makes no effort to conceal its debt to Frank Lloyd Wright, Le Corbusier, and their distinguished disciple Louis Kahn.


The plan, Wrightian in its geometry, neatly articulates the separation and contrast between the low-ceilinged, intimate quality of the teaching space and the vertical thrusts of the worship space. The latter is shaped by two great skylit shafts which come to Elk Grove by way of Chandigarh and Rochester. To be built of laminated wood arches and beams. they will be covered with aluminum on the exterior, and give an impression of lightness neatly juxtaposed against the church's heavy masonry base. The horizontal element has its own skylights, similar to forms which first gained widespread attention when they appeared as light sources for the chapels at Corbu's Monastery of La Tourette.

The church will rest upon an open flat plain and be surrounded by builtfor-sale houses typical of mobile young middle-class families. Franzen strove to achieve a sense of *place* for this house of worship, by working with elements which suggest permanence and enclosure.

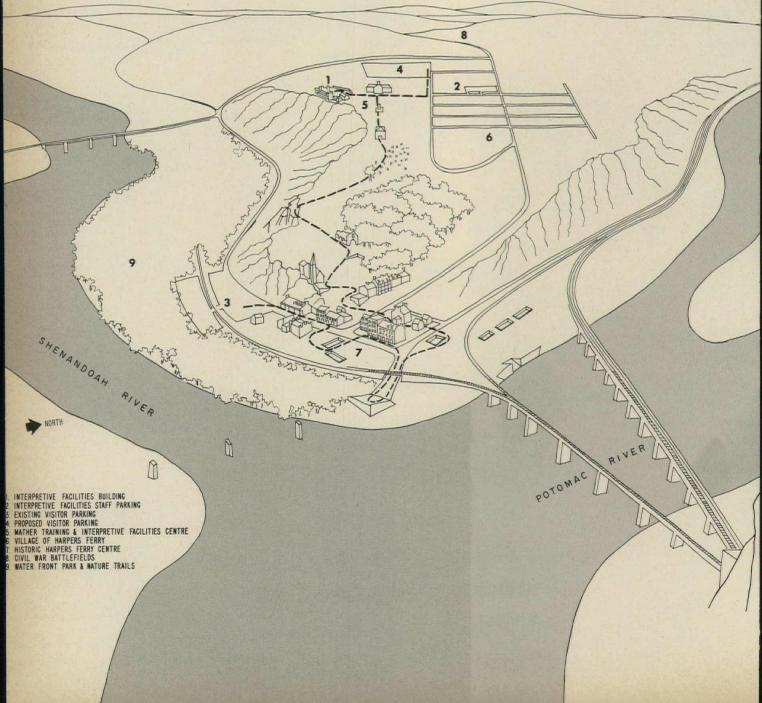
The solid appearing textured concrete block walls indicated in the rendering on page 133, and the carefully sculptured berms shown in the plot plan and model photograph at left, are designed in a manner to reconcile opposites. These forms help distinguish the church from its surroundings, and establish its separateness and importance yet at the same time they reach out, invite and welcome the worshipper into the religious precinct, and then contain him within it. SECTION A-A

Designed for a construction cost of approximately \$170,000, and a total cost excluding land of \$200,000, the church is a relatively simple and economical structure. The building will be on grade with a minimum of three feet of excavation. Berms covered with flat cast-concrete pavers extend to the clerestory windows of the classroom element.

ELK GROVE UNITED PRESBYTERIAN CHURCH, Elk Grove Village, Illinois —pastor: Reverend Robert G. Long. Architects: Ulrich Franzen and Associates—associate-in-charge, Samuel E. Nylen; structural engineers: Garfinkel Marenberg and Associates; mechanical engineer: J. L. Altieri.



BUILDING FOR THE NATIONAL PARK SERVICE: DESIGNED TO RESPECT AN HISTORIC SITE

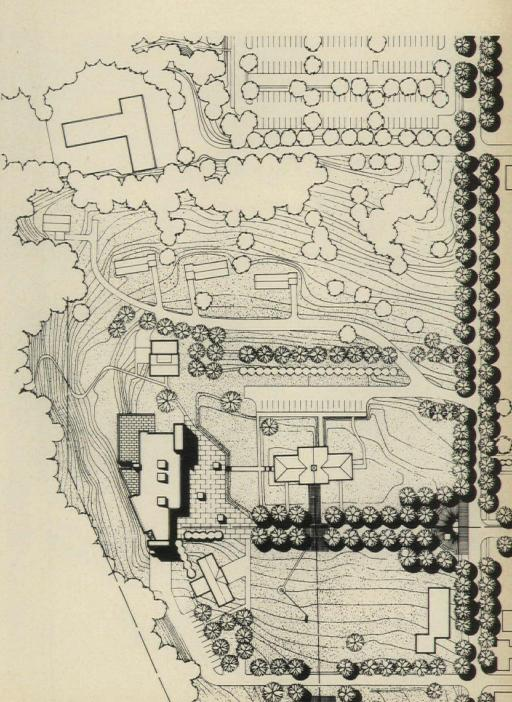


The old town of Harpers Ferry-site of a major battle of the Civil War-is now in the process of restoration. Dranatically located at the confluence of he Shenandoah and Potomac Rivers, the own and its surrounding hills have long een a popular national park. Recently Harpers Ferry was selected as the locaion for a so-called Interpretive Facilities uilding to serve the entire national park ystem as the place where exhibits and lisplays would be designed and contructed. Because of the beauty and hisoric importance of this site, great care vas taken in the program writing and in he final approval of this design.

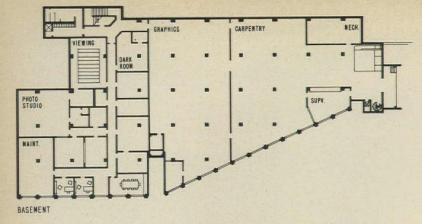
The model photograph above shows ranzen's new building as it will appear on the brow of the hill, as seen from the pposite side of the Shenandoah River. The podium which supports the terrace s strongly assertive. Inspired by Roman queducts, it will consist of load-bearing prick arches. In contrast, the second and hird floors recede from view beyond the dge of the terrace. Influenced by Corbu, hese elements of the structure are supported by light rectilinear post-andbeam construction.

The side of the building facing the henandoah is freely asymmetric followng the cliff edge. The facade which aces inward toward the symmetrical ampus of Storr's College is quiet, orlerly and subtly related to the classic attern of the old grounds. The foreourt of the new building will become he focus of the complex. (The college no onger functions as such and its buildngs have been taken over by the Naional Park Service.)

The structure will be entirely of einforced concrete. Continuous flat labs will be supported by large colimns set in bays 20 feet square. Except or the terrace podium, all exterior walls vill be of local brick veneer on block ackup with insulation in the cavity. They are non-load-bearing.




ULRICH FRANZEN

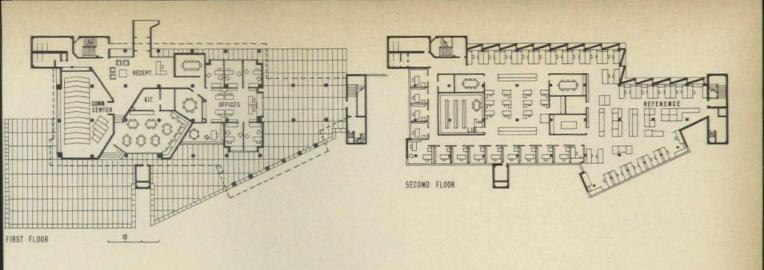


The basement level houses the shop. areas and audio-visual facilities and the first floor main entry level houses the public spaces and headquarters offices. On the top floor are small studios. The reception area is arranged to facilitate exhibitions. The floor of the coffee lounge has been raised to give it a separate setting and to improve the view over the terrace and valley. Glass areas are carefully related to function: modest-size arcaded openings will be provided at the shop and audio-visual level. Maximum openings under overhangs are planned for the public areas. The top-floor studios have slotted openings to reduce heat load and glare, and central skylights to illuminate the interior spaces.

THE INTERPRETIVE FACILITIES BUILDING, Harpers Ferry, West Virginia; owner: The National Park Service. Architects: Ulrich Franzen and Associates—project manager, Keith Kroeyer; structural engineer: Andrew G. Elliott; mechanical engineer: J. L. Altieri.










FACILITY FOR A RELIGIOUS SOCIETY: A VICTORY FOR NEIGHBORHOOD SCALE



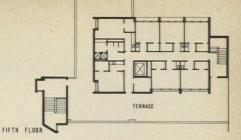
Marko and Marko photo

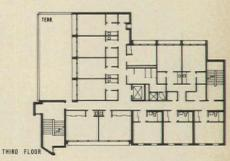


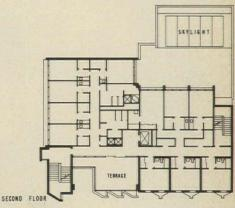


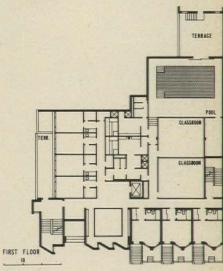
The inclusion of three undistinguished 19th-century facades, behind which one half of this complex structure hides, might at first glance be dismissed as a quixotic attempt by Franzen to preserve the conditions of contradiction. In this case, however, the rules of the esthetic game were not established by the architect, but by New York City's Landmarks Preservation Commission. This body is empowered by the Landmarks Preservation Law to reject construction proposals which in its opinion will damage the appearance and quality of a so-called "Historic District." In turn the Commission is in an unique position to support construction which in its judgment helps maintain the character of the landmark neighborhood.

On December 1, 1965 the Commission designated Brooklyn Heights as New York City's first Historic District and earlier that year the Federal Government named it a national registered historic landmark. The Watchtower Bible and Tract Society, the official organization of the Jehovah's Witnesses movement, wished to build a 12-story dormitory and classroom building on the corner site which they presently own-shown in the photograph above opposite. A strong civic group, the Brooklyn Heights Association, supported by the New York City Commission, persuaded the Watch Tower officers to hire Ulrich Franzen to design a five-story structure more in scale with the residential quality of the old neighborhood. If the new building were to conform to present zoning codes, however, it would still be too high. The three facades are to be preserved therefore, not because anyone believes they have intrinsic architectural merit apart from their over-all scale, but because their preservation enforces a satisfactory height limitation on the adjacent structure, which is to be the first new project to be built in any officially designated landmarks district.










GARAGE

.....

Use of brick, and break-up of the new building into elements of residential scale, keep it in harmony with the neighboring buildings.

WATCHTOWER BIBLE AND TRACT SOCIETY DORMITORY AND CLASS-ROOM BUILDING, Brooklyn Heights, New York City, N.Y. Architects: Ulrich Franzen and Associates—associate-in-charge, Samuel E. Nylen.

BASEMENT

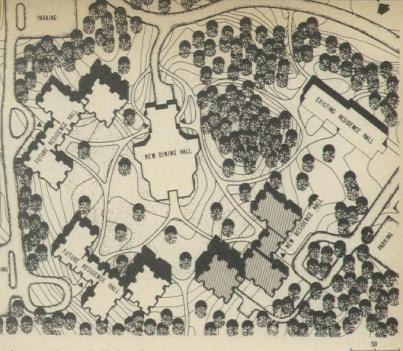


STATE UNIVERSITY RESIDENCE HALL: SPATIAL COMPLEXITY ON A LOW BUDGET

繼護

The High

in and



► This residence hall for the University of New Hampshire has an unusually plastic facade for a building to be constructed by a state university within its predictably restrictive budgets. The trick here is in the room shape, shown overleaf, which gives each of the two students in a room a window, either vertical or square, which opens to his own restricted bit of turf. Further elements which complicate and enhance the exterior masses are the student study lounges, seminar rooms, more formal lounge spaces and house-director suites. These elements are bounded by exterior walls continuous within a single plane which contrast effectively with the concave and convex surfaces of the walls which form the exterior enclosure of the dormitory rooms.

The residence hall houses 450 stu-

11111 23144

lin an

and tomation of

Yold, Willia and

ALC HILL HILL

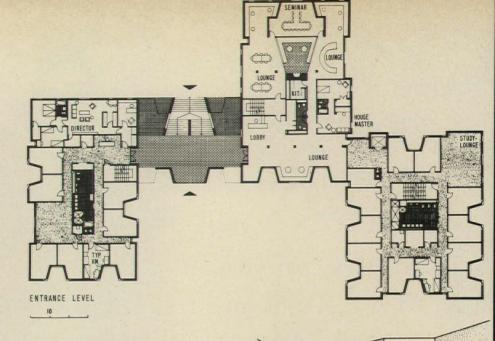
ersamertatte ut mittel

dents in groupings of 24 to 26 per floor. The smaller groupings minimize corridor lengths and reduce traffic and noise. The building masses are broken down into elements of varying heights ranging from three and four stories to ten. This helps foster a sense of identity between the students and the spaces they occupy within the larger complex. Research has shown that two students can better adapt to the extremely constricted quarters which have become standard in low-cost dormitory construction if they can study without having to look at each other. Franzen's scheme admirably performs this function within the minimum allowable space (see drawings, right).

The perspective drawing below shows the hall as it will appear from the central landscaped space, a natural raised clearing which will be kept free of cars. The perspective on the preceding page shows the approach up a handsome flight of stairs from the vehicular level. The site plan indicates future residence buildings and the location of the projected dining hall.


Station of the second second

PRATO IST



RESIDENCE HALL FOR THE UNI-VERSITY OF NEW HAMPSHIRE, Durham, New Hampshire. Architects: Ulrich Franzen and Associates—associate-in-charge, Samuel E. Nylen; structural engineers: Garfinkel, Marenberg and Associates; mechanical engineers: John L. Altieri.

A CONTRACTOR OF THE OWNER OF THE



A BUILDING DESIGNED FOR SCENIC EFFECT

I. M. Pei's

National Center for Atmospheric Research is a direct response to a spectacular site and a highly philosophical program

By Jonathan Barnett

I. M. Pei's National Center for Atmospheric Research would be a difficult design to understand if it were removed from its setting on a mountainside in Boulder, Colorado. The arrangement of the building on its site is clearly the key concept, and the internal relationships while they work well enough—do not give the building its form.

Only a few years ago architects and critics were saying that buildings would no longer be designed in this way, from the outside in, as mass instead of space; and the Atmospheric Research Center does not possess the other supposedly indispensable characteristics of "Modern Architecture" either. Not only is it not a part of a uniform international style, but it is quite different from other work that Pei was designing and building at the same time; regularity and flexibility are hardly salient characteristics; the structure is not expressed; and the architect made a special effort to use indigenous materials as the aggregate for the concrete, a philosophy much more akin to those picturesque country houses built from stone quarried on the site than to modernist ideas about factory fabrication.

While we no longer expect such a building to produce a denunciation in some English architectural magazine (with the architect being excommunicated from the modern movement's "main stream" and some general aspersions about American frivolousness and lack of seri-

Jonathan Barnett is a former associate editor of ARCHITECTURAL RECORD who is now a Principal Urban Designer for the New York City Planning Department staff.

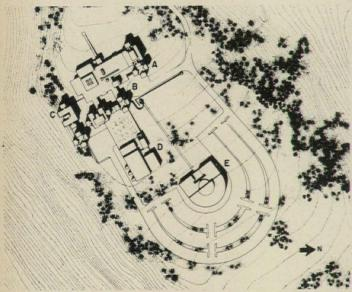
CENTER FOR ATMOSPHERIC RESEARCH

ous architectural understanding) we are still having some trouble lining up architectural philosophies with what architects are actually doing. There has been much recent speculation that architecture is entering a "Mannerist" phase of complexity and contradiction. In evaluating this idea it is important to separate the complexities and contradictions which are actually architectural from those which exist only in the mind of the theorist. Much of what is happening today can be viewed as traditional, with architects trying to respond to important problems by discovering the essence of ideas that had produced successful solutions to such problems in the past.

The Atmospheric Research Center is a traditional building in that sense, and a direct response not only to the character of the site, but to the basic nature of the program as well.

The site was selected by the client well before the process of interviewing architects began. The client, a non-profit corporation that receives funds from the National Science Foundation but is owned by a consortium of universities, is a national center for inter-disciplinary research into all problems relating to the atmosphere. It could have been located in a great number of places. While there were clearly some practical considerations favoring the selection of Boulder—a university town at a relatively high elevation, close, but not too close, to a major city—the site was really chosen for its spectacular beauty.


It is a mesa on the side of one of the eastern-most ranges of the Rocky Mountains. It thus affords both a




Site plan and photograph shows how building adapts to slope of mesa. The central mass and buildings A and B have been completed. The viewer is looking at the building from the east, approximately as the site plan is oriented.


vista of mountain peaks and a panorama of the town and plains below. It is a setting with strong similarities to that of the Air Force Academy in Colorado Springs, some 100 miles to the south.

The client's program was essentially a philosophical one: it concentrated on stating what was not wanted, rather than on setting stringent requirements. The view of research facilities that emerged was of places that









should be personal, idiosyncratic and possibly slightly shabby; definitely not uniform, shiny, or regimented.

Nor was there any clearly delineated series of functions that could, or should, be expressed. The type of research done generally required more thinking than concocting. The proportion of each was uncertain, however, and in any event likely to change, so that, as the servicing requirements were only moderate, there was no rationale for making a clear separation between offices and laboratories. The client did not mind if the resulting building was a confusing place to visit, as long as it was a good place to work.

In the end, the architect found that the program was philosophical because the function of the building was philosophical. It was to be a place to think, and the thinking would be done in abstruse realms along the fringes of human knowledge. Thus the forms that expressed the function must needs be philosophical as well.

Pei's response, after considerable experimentation, was in effect to design a castle, and then remodel it into a laboratory. The castle was a response to the site and the "ivory tower" aspects of the program; the remodeling just set in motion a process of minor changes and arrangements that presumably will go on indefinitely.

The castle keep is a two-story building at the southern end of the site which contains elements like the meeting room, library, and dining room that everyone in the complex will use, along with certain support facilities.

Individual offices and laboratories occupy the towers, which are linked to the general-use building by



bridge-like elements. The towers are grouped in pairs, also linked by bridges. In one pair, Building B, the smaller tower contains offices and the larger one laboratories. The other pair, Building A, contains only offices, although it looks quite similar to Building B.

A later stage will include another pair of towers, a long span building for types of research not possible in smaller laboratories, and a conference center.

It is the design of the towers which provides the key to this building's highly successful relationship to



its site. In the towers, Pei deliberately suppresses the structural expression of the floor-to-floor height and fragments internal volumes in order to create scale-less masses that can hold their own against the surrounding mountain peaks. The hooded balconies at the top supply the place of battlements and give the towers form.

The fragmentation produced by the towers allows Pei to adjust his building to the sloping site, so that, in his words, "building and podium are one." Fragmentation and irregular disposition of the building's elements also insures that the observer never sees the full extent of the complex at one time, which prevents a final judgment on the building in relation to the mountains.

The comparison with the Air Force Academy is instructive. There, massive walls establish a podium, on which stand rectangular buildings whose extent is clearly defined and whose structural cage is clearly expressed. Pei says that the Air Force Academy design works because the large glass areas combine into a scale-less reflecting mirror, a solution that Pei was denied because of requirements for wall space and temperature control.

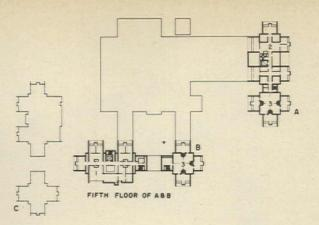
Actually, the Air Academy, from a distance, reads as an attempt to impose its geometric order on some particularly rugged scenery, while Pei's building—on the principle of "if you can't beat 'em, join 'em"—uses an aggregate of native rock to blend with its surroundings. The towers of Pei's building also have a scenographic effect of their own, which is particularly impressive from the masterfully designed approach road.

The two least satisfying qualities of the Atmospheric Research Center are its equivocal nature as a form and a certain disquieting thinness about some of the elements that one expects to be more massive.

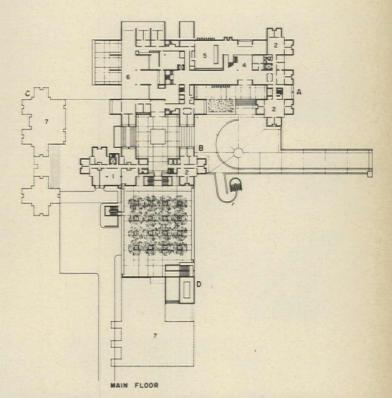
The equivocal quality is the result of the building being neither a clearly defined object in the landscape nor a self-effacing element of the landscape. It is thus probably an inescapable consequence of the way the architect approached his design. Wright's "Falling Water," which also is neither object nor landscape element, produces a similar effect of not quite knowing where you are; but a quality which is piquant in a house can be disturbing in a large building.

The appearance of excessive thinness occurs whenever a cross section of the concrete wall is actually exposed to view, chiefly in a number of round-arched door openings and in the overhangs at the top of the towers. The concrete wall turns out to be a stiff, sheet-like element, where the deep window recesses had led you to expect something much more like masonry construction.

But, if the building's vocabulary does not cover all the potentialities of modern structural materials, it still shows a highly sophisticated ability to come to terms with what modern technology can do, without producing a polemic about what technology is. In common with several other important buildings of recent years, the Atmospheric Research Center shows that it is no onger necessary to think about "Modern Architecture," put simply about architecture. That ought to be enough.



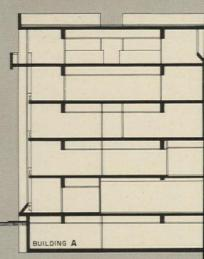
Main floor and top floor plan shows how laboratory and office tower relate to facilities used in common. 1—Laboratories. 2—Offices. 3—Roof terraces. 4—Main entrance. 5— Meeting room. 6—Lounge. 7—Future expansion. Letters relate parts of building to site plan, page 146.





CENTER FOR ATMOSPHERIC RESEARCH

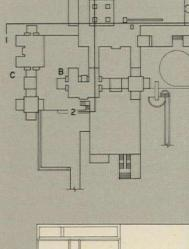





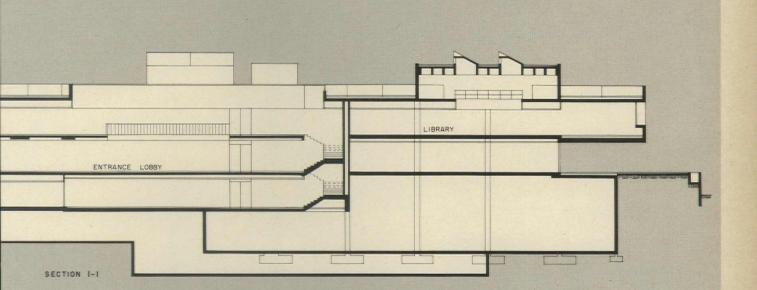


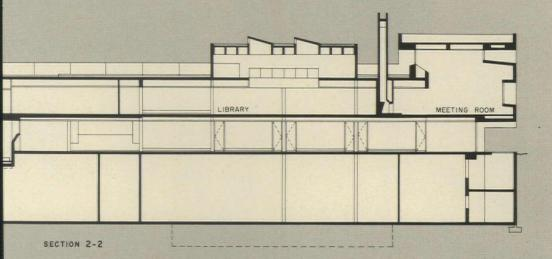
Most of the interior spaces in the building have extensive scenic views, with the exception of the library, which is essentially an internal room. Photo at top is of the lounge, rather like a club in character; at left, the interior of the library with a circular stair leading to the carrels; and below, the top floor of one of the laboratory buildings.

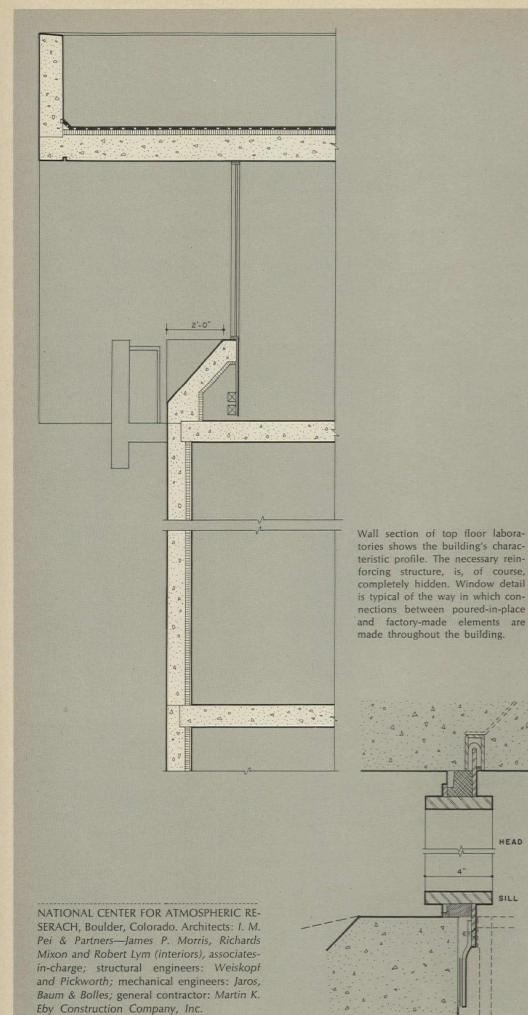






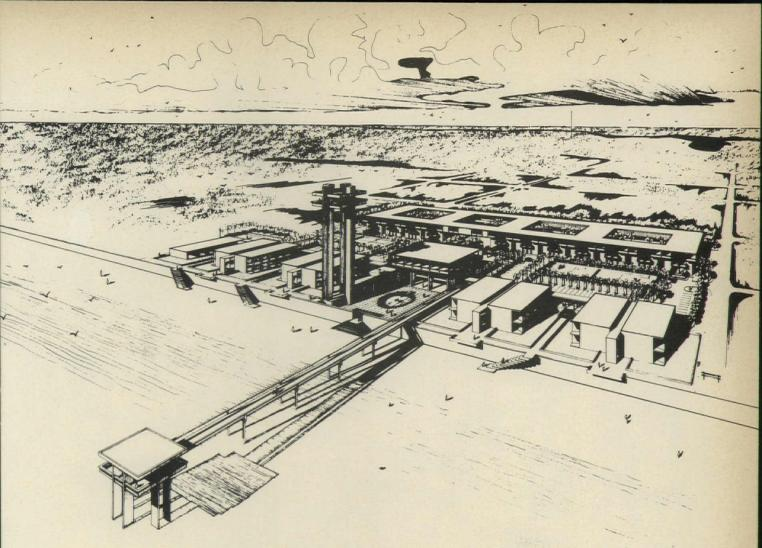






HEAD

SILL



TWO RESIDENTIAL DEVELOPMENTS N LORIDA

hese two projects—the Place by the Sea, an ceanside resort complex, and Victoria Park apartments nd townhouses—meet head-on two urgent ontemporary problems: increasing density and reservation of human scale. They are also happy olutions to the personal challenge of design, especially n the matter of interior space, where architect William torgan was especially concerned with achieving quality "worthy of the occupants."

THE PLACE BY THE SEA AT ATLANTIC BEACH, FLORIDA, is

a large resort development which will ultimately include motel units, cabanas, clubs and restaurants, a 600-foot pier extending into the Atlantic Ocean, and a 120-foot high tower with a bar at the top. Just completed is the first phase of its construction, 100 apartment units and two swimming pools. Over the next four years, the new buildings will replace buildings battered in storms. The completed apartment building is actually two buildings under one comprehensive roof. The apartment units are grouped around four landscaped courts, three of which offer protected outdoor space for sitting and swimming. The fourth court, open at ground level at both ends, is a through access to the beach. The well-ordered exterior design of the building derives directly from the interior space-and spatial quality is the essence of the architect's solution here. Of the apartment types, the most interesting are the twobedroom units on the second floor where the living rooms are two stories in height, creating a "noble space," with a view through full-height glass panels.

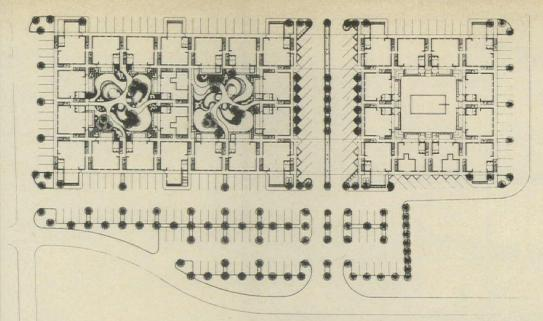
THE PLACE BY THE SEA, Atlantic Beach, Florida. Architect: William Morgan; consulting structural engineers: Haley W. Kleister; Waitz and Frye; general contractor: Preston H. Haskell Company.





At night the two-story living rooms are clearly expressed as strong elements of the exterior (top). By day (right) they emphasize the particular spatial quality of these units in contrast to the other two types. Access to beach is through court (above).







The continuous line of the comprehensive roof over the apartment structures is broken only by firewall projections which define centers of each court.

Alexandre Georges photos


235

1

.........

-Sen

~ ~ F




One- and three-bedroom units are on ground floor with two-bedroom two-story units above. Grouping these types (and a few four-bedroom penthouse units) determined much of exterior design, yet retained integrity of individual units.



Ascending the stair at one end of the two story living room provides changing views outward to ocean, inward to bedroom balcony, dining space below, and sheltered fireplace cove under balcony—a "controlled variety within an agreeable order." Entrance to two-story space is through low-ceilinged foyer.

Materials are simple: second and third floors are wood framed; bearing walls are concrete brick; interior walls are plywood or gypsum board.




2

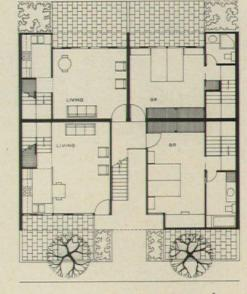
VICTORIA PARK APARTMENTS AND TOWN HOUSES, also at Atlantic Beach, not far from The Place

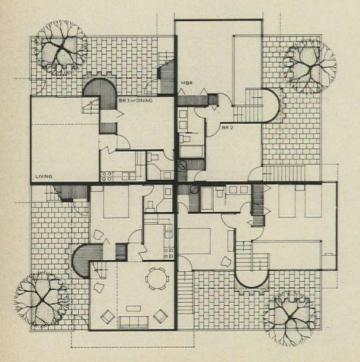
By the Sea, are being built in two phases: phase one, now complete, consists of the two apartment buildings seen at the top of the perspective view above. Designed around courts, these one-bedroom units proved so successful that they were fully rented before construction was completed. The second phase, now under construction, combines apartments and townhouses. In the two-story, three-bedroom town house, however, the architect's emphasis on spatial design continues the exploration suggested in The Place by the Sea. The plan of this town house-a clear derivation from Wright's "Suntop" project at Ardmore, Pennsylvania-uses a 32- by 32-foot module for each town house which with its neighbors forms a 64- by 64-foot pinwheel. Each unit has its own private garden, but the ingenious connection of units provides entry courts and, at the center, a large open space with a community swimming pool. Upper floors overhang six-foot wide paved pedestrian ways around each unit.

VICTORIA PARK APARTMENTS, Phase One, Atlantic Beach, Florida. Architect: *William Morgan;* consulting structural engineers: Haley W. Kleister; Waitz and Frye; general contractor: Lomar Builders, Inc.



The first units completed at Victoria Park are apartment buildings with two-story one-bedroom units—actually, narrow townhouses. The entrance to one group of units, shown in the sketch above, makes a dramatic play of spaces and planes in the stair hall to the upper floor. Each unit has its own private garden.





Each unit is essentially a two-story townhouse, whose main rooms face a private garden. The major interior space is, as at Place by the Sea, a living room a portion of which is two stories high. This high space, along with the stair turret, defines the vertical dimension of the unit. The master bedroom balcony opens onto it. The buildings are of heavy timber construction on concrete slabs.

Some new directions in French architecture

Constraint sometimes makes for liberty. In France, since the World War II reconstruction period, social, economic and political restrictions seem not to have inhibited architectural development—but to have challenged it.

Visiting professional critics, even in the past few years, have generally felt that the most creative architecture in that country—aside from the work of Le Corbusier and Perret—was completed before this generation. But it can at least be argued that the number of individual architects working towards new techniques and vocabularies is increasing, and that the quality of their efforts is improving. What dynamics and development have taken place, have been accomplished in the face of considerable complacency and a considerable reluctance by officials—government and otherwise—to admit that living in an architectural past made it more and more difficult to live and function efficiently in the present.

What has been accomplished? By volume, perhaps not much. But new ideas and fresh designs seem to be growing out of four different developing movements:

The first includes architects who are strongly influenced by the work and teachings of Le Corbusier but who are forming their own vocabularies and thought as changing conditions and economic possibilities provide new bases for Corbu's philosophies. Two examples of work in this direction are shown on the following pages.


A second movement includes architects who are basing their current projects and research on a visual articulation of existing social forms in man's urban environment, who are working to improve the visual clarity of buildings. Two examples are on page 164.

A third group includes a growing number of architects who, refusing to accept any of the existing forms, are working towards fresh and personal conceptions of possible environments. Their viewpoints often radically oppose each other—their common link is fresh form. Two examples of this kind of work are on page 166.


A fourth group of architects continues to work with the idea that the most positive way to create an architecture is to use and further develop technology. An example of this line of thinking is shown on page 168.

v Leonard Alain Weismehl

onard Alain Weismehl has a degree in chitecture from Illinois Institute of chnology and returned to Chicago last ring after nearly two years of work d study in France.



Some of the new work in France is developing



One example of new work with its roots in Le Corbusier's teachings is this highly spirited and rationally planned vacation complex on the Cote d' Azur. Shown in the photos is one of a series of five linked communities on a 250-acre site; all of which contrast sharply with the random development of the surrounding area. In each of the villages, the tight spatial organization and consistent use of materials has resulted in a pleasing unity. Each village has been planned and built in the scale and character of a Mediterranean hill town.

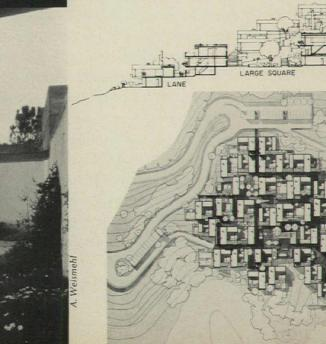
Architects: L. Arretche, J. Renaudie, P. Riboulet, G. Thurnauer, J. L. Veret.



GARAGES

state. The photo


Chateau Volterra will have 200 houses in five compact village spread along 250 acres of land over looking the sea. The open land will be cooperatively owned, and will include a beach, boat houses a club with swimming pool, tennis restaurant, shops, and supervised play areas for children. Outsid the built-up or developed recreation tion area, the land will be left in its



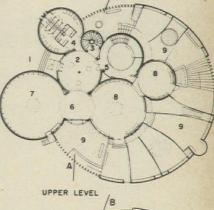
show: 1. One of the interior pas sages, showing the protected inne courts and balconies of the uppe floors. 2. View from one of the in terior village squares looking to ward the individual villas. 3. One of the interior courtyards providin outdoor living space. 4. A view from the seaside, showing the tight massing of the villas, 5. Plan of th village of Merlier. The sea is at bo tom, parking is at the exterior the village. Water, sewage, electr cal, telephone and television trans mission lines are underground. M terials used in the interiors include terra cotta vaults and floors, whi cement walls, and woodwork Oregon pine. Exterior materials i clude unfinished concrete, lim stone plaster and varnished Orego pine.

rom Le Corbusier's thinking and philosophy

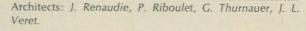


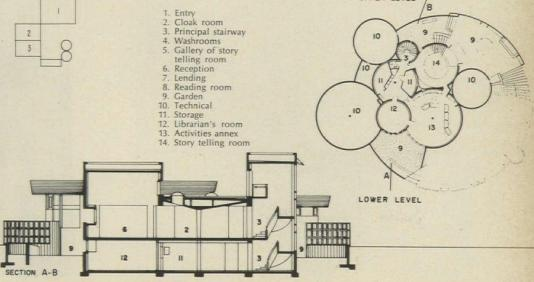



1. From the surrounding apartment units, the playfulness and interest of the intersecting cylinders is especially effective. 2. Detail of the low enclosing wall. The circular glass element admits concentrated light on the interior surface. 3. A detail of the courtyard. Another example: This small children's library in Clamart, to the south of Paris, which serves as both a cultural and visual center for the local community. The scale and concept effectively enliven the anonymous character of the surrounding apartment structures. The architectural language used in this play of cylinders relates effectively to a child's scale of activity and interest. Open to the view from above, the library and multi-level terraces are enclosed at ground level by a low surrounding wall. Rough concrete, textured white cement and Oregon pine reinforce the freshness and lightness of the interior and exterior spaces.



E








A strong, but subtle, expression

In both of these apartment buildings—one in Grenoble (left) and one in Paris (below)—the sculptura effect grows directly and sensibly out of the stag gered plan arrangements and resulting articulation o separate apartment units. Nonetheless, the pattern o light and shadow on the facades is independent o the individual levels and rooms, and presents to the viewer in the street below interesting and constantly changing patterns.


Architects: for the Grenoble building at left: R. Anger and M. Heymann; for the Paris building below: R. Anger and Puccinelli.



1. Model view of the newly constructed Residence of the Gree Island in Grenoble. 2. The pla shows the staggered room arrange ment around a tight concentratio of vertical building services in the building core. 3. An apartmere building on rue de Pyrenees, Pari 1962.



of function is another strong trend in France





This newly proposed administration center for the city of Pantin to the north of Paris groups all public service activities for the community in one building. It is notable that each of the different departments—police, social security, tax service, weights and measures, professional orientation, archives, etc.—is articulated, though of course the pattern cannot be read from the exterior. The architects have physically and visually separated the services within the same building, assigning to each the position and space necessary for proper functioning.

Architects: J. Kalisz and J. Perrotel—Atelier d'Urbanisme et d'Architecture.

2., 3. The strongly patterned exterior is varied and complex, but extensions and setbacks suggest the varied functions within the center.
 4. The plan view shows the kitchen, restaurant and roof terrace. The canal and surrounding area will be treated to provide easy access to the center from all sides.








Another group of French architects

E. Leon photo



This church at Nevers represents one of the earlies manifestations of a new theory of experimental architecture: life on inclined planes, the expression of cantilever and seeming instability, a continuity of movement from interior action to exterior space. This structure is and means to be in bold oppositio with its environment; the inclined interior and the suspended nave are conceived to give a new dynamism to religious life.

Architects: Architecture Principe-C. Parent, P. Virilio.



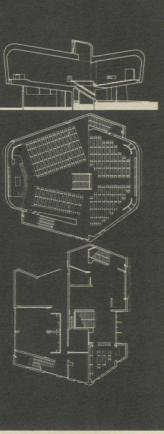
A. Weismehl photos


is striving towards new shapes and environments



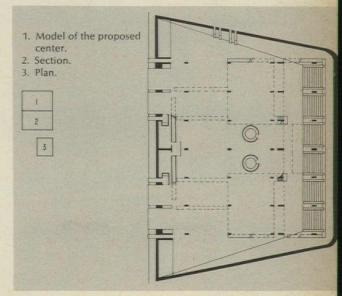


The shapes and forms of the hurch are bold and totally unreated to the land or environment. ., 3. These two photos show the nterpenetration of the shells of the uilding. 4. The interior of the nave ooking toward the confessionals. In he separation between the two hells is found the secondary acesses, one descending toward the eunion and catechism rooms, the other to the sacristy and the bapistry. In the center of the plan and n the photo above is seen the main tairway. The altar is in the eastwest axis of the principal stairway. Since its inauguration a few months go, the church has found an inreasing number of active parishioners in addition to a host of visiting ay and professional people.







The massive but simple form of this proposed exhibition center at Charleville extends upward from its base over the Meuse River toward the opposite hill. It would act as a large public gathering place in providing the space necessary for an annual fair and the equipment necessary for two theaters, a banquet hall, a restaurant, a cafeteria and secondary services, in addition to serving as a public promenade area. Architect: Architecture Principe—C. Parent, P. Virilio.



And technology is helping create rational and spirited designs





Technical research and structural refinement have been expressed in the design of this modern paper factory in Melun, southeast of Paris. In the manufacturing area, the architects chose to construct a vast covered space with few interior points of support (column spacing is 220 by 80 feet) as a result of two facts: the need for flexibility in machinery layout, and the use of some machines over 100 feet long The structure, the internal organization and the site planning have been combined to produce a strong yet subtle total concept.

Architects: G. Calderon, G. Carpentier.



1. The exterior of the plant is simple and bold, but does not express the factory from the site entrance. . 2. enormous spans of the interior. 3. A detail of the columnbeam connection. 4. View of the interior of the factory. 5. The plan is simple. A is the commercial and administration building; B is the laboratories and lockers and restaurant for the personnel; C' is the manufacturing area. The lower part of the factory is completed; the covered area represents future expansion, an eventual total of 225,000 square feet. For the principal fabrication of the printing and cutting of paper cartons, an important airconditioning installation was required to provide a constant temperature and humidity. In the factory, the ceiling is hung from the superstructure, the triangular beams serving as skylights.

NURSING HOMES

The impact of Medicare on nursing home design and construction has been extensive—although less dramatic than many had anticipated. Federal funding programs initiated in the National Housing Act of 1959 had already accelerated the construction of new and replacement facilities for the long-term, primarily custodial care of a rapidly growing population of infirm aged. Further, the Act had set up prerequisite standards of space (100 square feet minimum for a single bed room, etc.) and of "skilled" personnel that were making the old "white elephant" mansions run by retired nurses obsolete and unprofitable. The principal effect of Medicare on newer nursing homes has been to change the character of care to shorter stays for more acute illnesses and to emphasize geriatric rehabilitation in addition to, if not instead of, simple custodial care. This was brought about, of course, by the legal limit of 100 days subsidized care under Medicare.

So, while Medicare has increased the population from which admissions to nursing homes are generally drawn, it has generated a demand for so-called "extended care" facilities which may or may not be incorporated in nursing homes. In fact, the term itself implies an extension of conventional hospital facilities (rather than extended time of stay) and calls for a modified, less costly scale of care than is demanded of general hospitals. Many hospitals are providing such extended care facilities and are thus absorbing some of the load that was predicted for nursing homes.

Meanwhile, increasing social security and insurance programs combined with generally rising levels of income are making it possible for more and more families to provide conventional, long-term nursing home care for those who were formerly cared for by the family itself. New facilities, meeting today's standards, are not the forbidding burdens on the family conscience that some older places were. As Rex Allen points out in the article which follows, the modern nursing home can be a pleasant refuge. The need for them is great and growing, and, as these exhibits show, it can be met effectively. New concepts in nursing homes: the "custodial facility" gives way to design for active extended care

By Rex Whitaker Allen

The tragedy of nursing homes has been that too often they are nothing more than custodial facilities-places where society shucks off its responsibility and washes its collective hands of the nuisance of caring for the disabled, the infirm, the aged and the senile. Except that it may be closer to home, there is very little difference in social function and philosophy between such a custodial nursing home and the mammoth state mental hospital-an institution which is fortunately ceasing to be an accepted solution to the care of the mentally ill. So too, it could be hoped, the nursing home will give way to a new type of facility, an "extended care" facility which has an active treatment program and may have a close affiliation with a center of medical care. Such a facility is less complex than an acute hospital but provides a program of care centered on the concept of rehabilitation, of restoring patients to vital roles in the community.

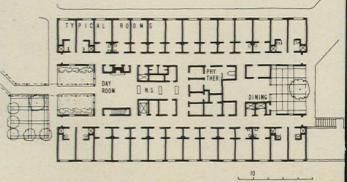
A parallel trend is the development of communities for the elderly. Across the country these have taken different forms depending on their sponsorship. It would appear that the most successful have been those which have had a particular unifying force—either a religious affiliation or an ethnic association.

A common interest and varied facilities enrich programs for the elderly

It is conceivable that other social bonds could be equally successful—golf, literature, bridge, the drama, etc. Simply providing seclusion, or exclusion, is not enough. In fact, such developments appear to suffer from the same kind of stultification as the conventional nursing home.

Interestingly, combining an extended care facility with housing for the elderly enriches both. Instead of an isolated nursing home, the elderly are provided with a center for health care and the incapacitated are assured of close social contact with friends and neighbors. An example of such a combination is the *Sequoias* in Portola Valley, California (below). This community for senior citizens was established by the Presbyterian

Sequoia Health Center's new nursing home in Portola Valley, California, designed by architects Rex Whitaker Allen & Associates in association with John S. Bolles, provides extended care services for an existing clinic as well as conventional nursing home care as required in this 230-apartment community for the aged. The facility has 30 bedrooms, mostly two-bed units, each with toilet and basin. The home shares dietary and occupational therapy facilities with the clinic, accessible via covered walk.



church in 1965. It consists of 230 apartments in single-story puildings grouped around beautifully landscaped courtyards. It occupies a leveled hilltop in a secluded valley approximately six miles west of Palo Alto. Medical care was originally provided by a staff nurse and a doctor who visited a small clinic at Sequoias daily and by a contract with the Palo Alto Hospital.

Sequoias' expanded medical care gives residents reassurance

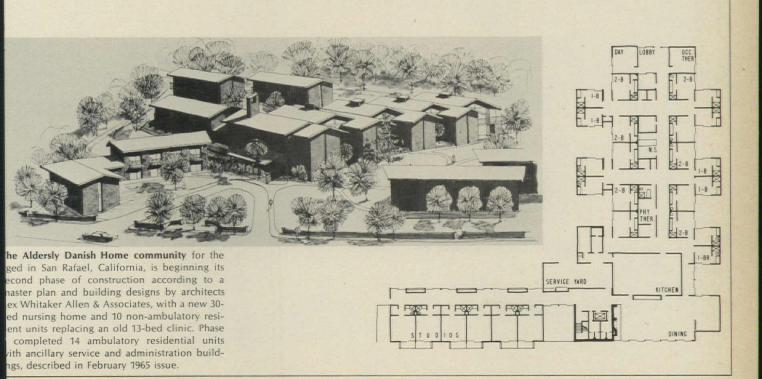
t was decided very soon that care could be improved by buildng a nursing home adjacent to the existing facility. It was felt hat such a unit would keep the residents who need care closer o their friends, that by expanding treatment facilities an active program could be initiated not only to help those who became II, but also to help keep other residents in good health, and hat the examination and treatment services should be exbanded. The new building was programed to have 30 rooms most of which were large enough to contain two beds), three examining rooms, a physical therapy room, day rooms, nurses' charting area, utility rooms, etc. Shops and studios for occupational activities were available in the main central building. ince it was reasonable that the dietary requirements of the new building be handled from the main central kitchen, it was byious that a nearby site should be selected. At the same time, t was felt that the nursing building should be as inconspicuous is possible. This latter requirement meant that despite its comletely different occupancy, the new building should conform o the design of the existing structure. The only site available hear the main kitchen required extensive filling, the cost of which was justified because of operational savings. Since the citchen was at a lower level than the main dining room and he other buildings, locating the new building at the same level minimized both its visual importance and the amount of fill equired. The result has been a successful blending of services o hale and ailing residents which has benefited both.

Another example of a similar proposal is at the Aldersly

Danish Home in San Rafael, California (below). This facility was started in 1921 by the Danish community in the San Francisco Bay Area. Because the original buildings no longer met current standards, it was decided in 1959 to master plan their gradual replacement. This included replacing the 13-bed infirmary with a 30-bed nursing home. Again in the design of the new buildings it was felt that there should be no violation of the scale of the residential units. The problem was compounded in this case by a steeply sloping site with its main approach from below. The solution was an unusual configuration for a nursing unit comprising half private and half twobed rooms, staggered to shorten the corridor length and also to provide an opportunity to break the roof lines and thus reduce the scale of the structure.

Extended care through affiliation makes nursing homes more effective

Both of these buildings, one in operation, the other projected for the near future, have sites which encourage ambulation -Sequoias by a secluded courtyard as well as a view of bowling-on-the-green; Aldersly by a hillside that challenges all its residents and may be responsible for a mortality age level that is higher than any similar California community. Both are examples of nursing homes which by being affiliated with a residential community have extended the concept of care beyond mere custody. A type of affiliation which may have greater medical advantages, but less social value, is affiliation with a general hospital, and there may be other types yet to be explored; for example, combining child care with care for the elderly. Would this not also be to the enrichment of both? Both need care, a sense of security and a challenge. A combination could again change custodial nursing into an active program for care. Henry Sigerest in his "History of Medicine" insists that "medicine is not so much a natural as a social science." Perhaps these extended care facilities (and the projects on the next pages) will prove his point.



Community hospital annex shares services for extended care


This L-shaped annex to the existing Gibson Community Hospital provides a nursing home both for the long-term, primarily custodial nursing care of the aged; and the shorter-term, rehabilitation care—increasingly in demand under the provisions of Medicare. With full hospital services conveniently available, the need for separate, high-cost hospital facilities—lab, X-ray, surgery, etc.—is eliminated, and some administrative and foodpreparation services can be shared. Thus, the nursing home is able to provide a wide variety of services while retaining as much as possible of the residential quality conducive to both privacy and group activities.

The nurses' station at the corner of the L overlooks the shorter corridor where the more intensive care patients are located. It is also in direct communication with the longer, light-care corridor and the lounge and visiting areas. A gabled roof over the lounge and dining areas permits clerestory daylighting at the north end of those areas, while south-facing glass in the lounge overlooks a terrace and landscaped grounds.

Patients' rooms are single- and double-bed rooms at firstfloor level. Double rooms are divisible by curtain or folding partition and arranged so that a toilet serves two patients, a bathtub serves four. There are separate, central bathing facilities for those needing help in that activity. On the basement level are departments for physical and occupational therapy, group activity and storage. This hospital-nursing home combination has proved a financially and functionally practical arrangement.

GIBSON COMMUNITY HOSPITAL ANNEX, Gibson City, Illinois. Architects: Coder Taylor Associates.





Hotel-hospital-nursing home provides progressive care for elderly

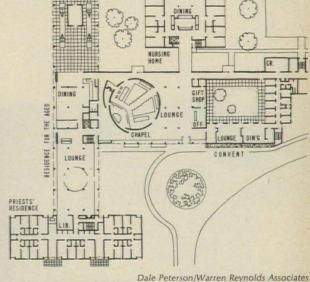
Designed to include a residence for the healthy aged, a nursing home and a general hospital, the Regina complex offers progressive care to the aged without the necessity of transfering residents from one institution to another. The nursing home, less than 100 feet by enclosed corridor from the full-service hospital, provides adequate, but non-instrusive nursing care. Groups of three patients are housed in suites consisting of a water closet, a single and a double bedroom. Each room is provided with an intercom. Bathing facilities and rooms for non-ambulatory patients requiring special care are concentrated near the nursing service areas for maximum efficiency and control, and a registered therapist is available for those desiring or needing physical or occupational therapy. Noteworthy features of the home include a separate cafeteria, provisions for companionship in two dayrooms, a balcony overlooking the Mississippi Valley, and an interior courtyard which permits daylight to enter the occupational therapy area and the corridor in the basement.

All-weather corridors connect the nursing home to the residence area where healthy retirees enjoy a wide range of personal freedom including choice of room furnishings, unrestricted access to grounds, private dining room, cafeteria and residence kitchen for snacks. The chapel, for the use of nursing personnel, residence patients and visitors, gives distinctive architectural expression to the complex, emphasizing the reigious motivation of the Sisters of Charity, who own and operate the institution.

REGINA MEMORIAL HOSPITAL NURSING HOME AND RESIDENCE, Hastngs, Minnestota. Architects: Bettenburg, Townsend, Stolte and Comb.







TT

PI

H

DAY

NURSING HOMES

Layered inner courts augment three levels of care

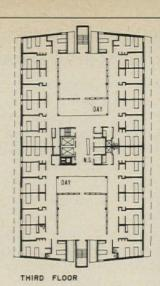
To provide a facility for progressive long-term care in a building independent of its changing neighborhood in Charleston, West Virginia, architects William Breger and Associates have created in the St. Francis Nursing Home a self-contained, inner-directed environment.

The nursing home is designed to accommodate 116 patients for an average stay of six months each, half in single-bed and half in double-bed rooms. Ground and basement levels provide service and activity areas. On the second floor—the intensive care area—splayed walls allow bed-ridden patients a view. The third- and fourth-floor internal courts are progressively larger, allowing light, air, and the experience of nonenclosure. Here, long-term ambulatory patients in need of behavioral or physical care have space for exercise and relaxation, while the nurses' stations close by retain control over their activities.

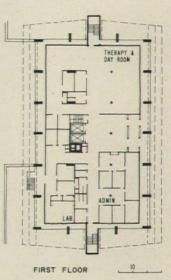
The structure attempts an economical resolution to the problem of cantilever construction. Its 8-inch flat slab construction is supported on concrete piers except for the concrete end walls, stair towers and precast mullion walls around the inner courts.

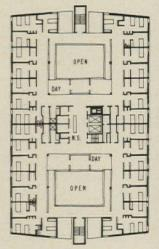
Ultimately, the St. Francis Nursing Home will be part of a complete medical community consisting of two 116-bed medical units and required service facilities, a nun's residence and chapel, and a housing unit for the elderly.

ST. FRANCIS EXTENDED CARE HOSPITAL, Charleston, West Virginia. Architects: William N. Breger and Associates; associate architects: Bowman & McKalip; mechanical engineers: Batlan & Oxman; structural engineer: Paul Gugliotta; medical consultants: Dr. Michael Miller, Professor Harold Baumgarten.

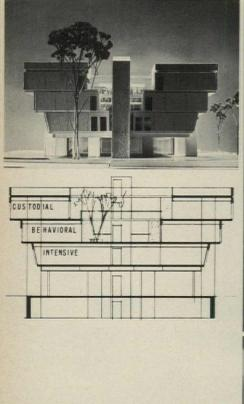


SECOND FLOOR





FOURTH FLOOR



Robert Galbraith photos



Capistrano-by-the-Sea

Capistrano-by-the-Sea, in Dana Point, California, is in concept nd execution a rural nursing home. The exceptionally beautiul setting is emphasized and highlighted by designers Ramberg & Lowrey to create a tranquil, nature-oriented living experience. Ocean, trees and rolling hills are everywhere visble—from the private patios, from the three solarium-terraces, rom the large windows in the group living area and at the ends of the three bedroom wing corridors. The corridors also feature kylights which create a light and airy effect; and the nurses' tation, main lounge, and dining areas are treated with exposed woods and stone to further the country atmosphere. Exterior building materials compliment the softness of the setting while he low-pitch gable roof and crisp line of the fascia provide efreshing contrast.

Interior design is as practical as it is pleasant. The single ooms, complete with private water closet, storage and patio acilities assure each patient the luxury of privacy. For small roup gatherings, the solarium-terrace at the end of each wing sideal, and the central location of main lounge, dining, and athing areas unites the wings into a single community.

According to a projected master plan for the entire 20cre site, a total of seven buildings similar to Capistrano, an xisting neuropsychiatric hospital and a new central adminisrative building will ultimately offer patients full services.

APISTRANO-BY-THE-SEA, Dana Point, California. Architects: Ramberg & pwrey; builder: Orange Coast Construction Company.

lius Shulman photos



BR 9 R

1

H

0

BR [3

LIVING

DINING

NURSING HOMES

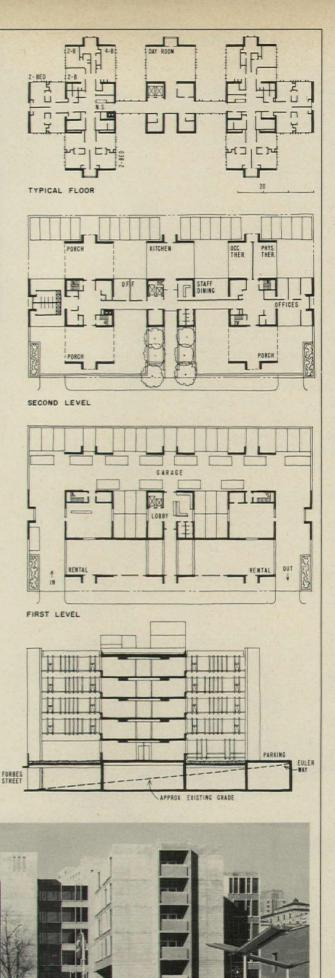
Forbes Pavilion Nursing Home is in and of the city

Located on a commercial street in the center of a Pittsburgh medical district, the Forbes Pavilion Nursing Home creates a pleasant nursing home for patients who prefer an urban environment. From the spacious second-floor garden plaza, patients can freely survey the city, and, in addition, they can occasionally take supervised excursions to nearby museums, theaters, libraries, and concerts.

To provide a workable and meaningful internal environment, careful intermingling of convalescent and rehabilitation patients can be regulated in each of the four 25-room floor levels. Group identity, an important problem in such a large institution, is thus assured; while single isolated wings, still in proximity to all nursing and circulation services, are available for those patients whose condition demands separation from the community. The flexibility of the design thus permits the administrator to adapt to his patients' changing mental and physical needs. Privacy can be regulated by the patient himself in terms of access to the central day room, small lounge areas, and balconies.

The first and second levels provide two 1,764-square-foot units of rental space, a central lobby accessible from street and parking areas, and parking facilities for a total of 65 cars. "L" shaped reinforced concrete walls define the major areas within the structure. Structural walls are rough concrete, spandrels are the same color concrete rubbed smooth. Mullions project, defining each unit and acting as moderate shading for the gray tinted glass.


FORBES PAVILION NURSING HOME, Pittsburgh, Pennsylvania. Architect: Tasso Katselas; contractors: Navarro Corporation.



BUILDING TYPES STUDY 376

Some current answers for urban schools

I.P. photo by Richter



The countless problems besetting urban schools throughout the nation are increasing in scope, and often in gravity, to the point that more often than not, they are treated as "front page" news by daily and weekly journals. The cities themselves, and a vast array of research and study groups, are pursuing massive programs to analyze and alleviate troubled conditions—many, though not all, of which have to do with the architectural and environmental conditions of the schools. As yet, final answers or perfect solutions have not been achieved for most of these critical areas. However, constant progress is being made, and a small group of schools which offer some advance in thinking has been assembled for this study.

What about all the new teaching methods? They need a great amount of observation and study . . . and the new P.S. 219 in New York City (left and overleaf) has been designed with specific facilities for just this purpose. How does one cope with the problems of increasing bigness in schools, and the perpetual need for individual concern and small community belonging? Two approaches toward reconciling these opposites that are being tried by the cities of Chicago and Detroit are exemplified by the Maine Township High School South, and the New Eastern Senior High School.

And all the while, as one thinks of new construction, the older facilities are becoming outmoded, often deteriorated. Two schemes, one a master plan for additions, and one a total renovation, point up ways that these facilities can be updated into serviceable teaching plants. Of course, all existing schools are not worth the effort or expense of renovation. Frederick G. Frost Jr. & Associates, architects of the modernization scheme for New York City's Joseph H. Wade Junior High School, stress a series of factors to be considered before proposing to renovate a given building instead of demolition and replacement: "the age of the building, the condition of structural and mechanical systems, community need for continued and uninterrupted use of functions performed by the building, adaptability to new and future functions, and above all, the cost of renovation versus the cost of replacement." The two schools shown in this study were deemed worthy of retention. And finally, for the more remote future, some ideas are presented for possible interrelated education facilities in tomorrow's new towns.



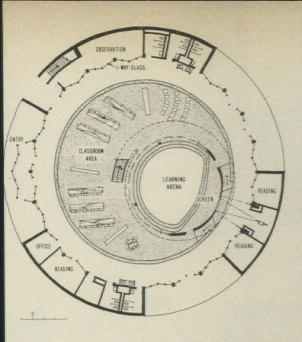
The one-room school returns as dome for team teaching

One of the most interesting of the new urban public schools is this domed structure which provides a teaching environment free of interior walls, and where 150 children from kindergarten to second grade will advance through an ungraded program of instruction based on team teaching. The building was planned as a "satellite unit" to complement a nearby existing building for 300 K-2 pupils, and one for 650 pupils in grades 3-6. It also serves as a permanent facility for teacher training and research projects under the direction of Queens College.

This return to the one-room school, which was achieved with some financial assistance by the Educational Facilities Laboratories, Inc., is proving a very workable scheme. The architects comment that, "with a sound absorption ceiling as well as carpeting, there is no problem of sound disturbing the various learning groups . . . the one big space with its surrounding ancillary spaces for viewing and listening has real merit, and the teachers like the environment."

The structure has steel columns and a steel lamella-pattern dome with a fiber plank deck and concrete insulation, all exposed and painted. Exterior walls are face brick. Zoned ai conditioning provides individual control, with air supplied through floor and sidewall grilles and registers; heating is by low-pressure steam supplied via a tunnel from outside.


THE PAUL KLAPPER SCHOOL (P.S. 219), Flushing, Queens, New York Architect: Caudill Rowlett Scott; mechanical and structural engineers Wald & Zigas; acoustical engineers: Bolt, Beranek & Newman; contrac tor: Planet Construction Corp.



The big open space under the lamella dome in this satellite K-2 school can be sub-divided by informal dividers or class groups. All furniture is also novable for flexibility. Lead curtains the provided around the central 'learning arena'' for soundproofing when the area is used for noisy acivities. Sound absorbing materials the also used on floors, ceiling and fividers. One-way windows let obervers watch class instruction.








A big comprehensive high school uses a new "300" plan

The problem of providing adequate individual attention for students in the big public school has long been a major concern. This, of course, is coupled with the paradox that the big school can be more efficiently and economically equipped to offer a much more extensive and intensive curriculum. One of the newer ideas to try to reconcile the best qualities of smallness with the best features of largeness is the "300" plan, used here in the new Maine South High School.

The "300" plan divides the entire student body into groups of about 300. Each group has a home base (the guidance unit) adjacent to the library, which provides the following facilities: 1) office for counselor; 2) seats and tables for the entire group; 3) good atmosphere for individual study; 4) conference rooms for committee meetings and seminars; 5) separate entrance near unloading ramp; 6) storage for wraps and books; 7) facilities for students to meet to start the day; and 8) dining area served from a central kitchen. It is expected that a student may spend from 35 to 50 per cent of his time in this "house" area.

Maine Township (District 207), as so many other schoo districts around Chicago, is also wedded to the advantages of the large (eventually about 3,000 students) four-year school Facilities for strong programs in five areas are provided: academic, science and business education; physical education, vocational training; performing arts; and student activities. The school size affords good equipment in each area.

MAINE TOWNSHIP HIGH SCHOOL SOUTH, Park Ridge, Illinois. Architects: Caudill Rowlett Scott; McCaughey, Erickson, Kristmann & Stillwaugh Inc.— associate architects; contractor: Mayfair Construction Co.





Privacy and quiet highlight K-4 school for urban renewal

To provide the maximum protected playground area for this K-4 school in a densely populated residential and commercial redevelopment area in New Haven, it was decided to place the building close to the sidewalk and preserve a large open space at the back, away from the hazards of high-speed traffic. The resulting increase in the problems of privacy and city noise for the classrooms themselves led to the use of exterior walls formed by a series of flat, precast concrete panels, staggered eight inches apart. The openings left between the panels were filled by frosted glass panes set at right angles to the wall. Arthur De Salvo, Jr., of Eliot Noyes & Associates, comments that "the staggering provides natural protection for the glass, but still permits adequate light to enter the rooms. From the inside, there is always the sense of contact with the outdoors without

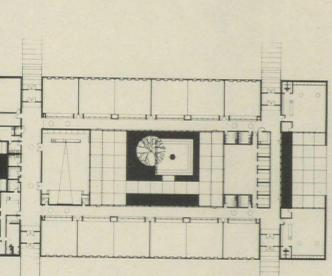
any of the problems mentioned. The panels are white and treated on the exterior with a course aggregate. The interior is smooth matte white for maximum light reflectance. All classrooms also have a generous strip of clear glass above the corridor wardrobes to obtain exposure to a central glass-walled courtyard."

The school is totally air conditioned, with all mechanica services in the ceiling: one system delivers fresh conditioned air to ducts and diffusers, another has coils which radiate through perforated metal ceiling panels.

TIMOTHY DWIGHT SCHOOL, New Haven, Connecticut. Architects: Schill ing & Goldbecker; Eliot Noyes & Associates—design consultants; mechani cal and electrical engineers: Hill & Harrigan; contractor: Giordano Con struction Co.; site and landscape architects: Currier, Andersen & Geda.







This neighborhood school is designed for 400 pupils, with 12 typical classrooms and two separate kindergarten rooms. In addition, there is a library-guidance area, a multi-purpose room, and an administrative suite. Eight of the classrooms can be converted into four large double rooms for special group teaching sessions. The kindergarten rooms are placed at one end of the building with their own outdoor court and two separate entrances.

At the center of the building is a large open courtyard, the size of seven classrooms, which provides good interior light, a private inner landscape, and a means of organizing the plan by clearly separating the functions and parts of the building. Special provision was made for safe sidewalk unloading by providing an extra service lane in front of the building.





Lens-Art pho

Community action sets criteria for zoned high school

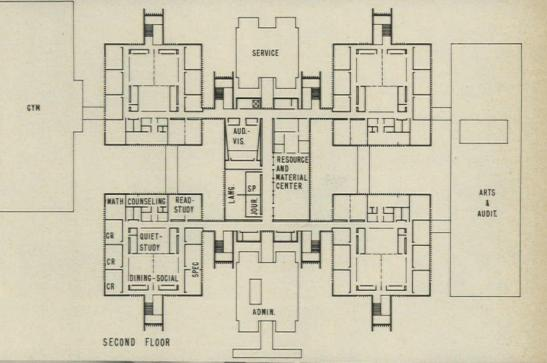
Detroit's new Eastern Senior High School was also planned and developed as part of an urban renewal area and—through support from the Ford Foundation—with maximum invited community participation. Two hundred citizens participated via various committees in developing the criteria for the new school: local social agencies, churches, individual citizens, business, industry, labor, Wayne State University, youth groups, city government, and the public school staff were all represented. The translation of citizen recommendations to educational specifications was achieved under the guidance of the School Housing Division of the Detroit Public Schools, and wound up as some 230 pages of criteria ranging from a socialecological-economic analysis of the community to the specification of academic areas and functions for the new high school. The architect found two elements of the program which became the basis for the physical expression of the building these were function (the "house" concept) and compact si utilization. Although the program called for ultimately hou ing some 2,600 students, the desired close association between students, small groups, teachers, and counsellors suggested a organization of four "houses" of about 650 students each, wi these individual pupils remaining together throughout the high school careers. The entire project is planned for two-stage construction, with the initial stage limited to 11 acres.

THE NEW EASTERN SENIOR HIGH SCHOOL, Detroit, Michigan. Architec Linn Smith, Demiene, Kasprzak, Adams, Inc.; mechanical and electric engineers: Hoyem, Basso & Adams; structural engineers: McClurg, M Clurg, Mikle & Cooper; contractor: Practical Construction Co.




ach academic "house" is articulated a separate building to clearly dene its identity and to reduce the tale of the over-all project. The rst floor areas have closer funconal ties with the entire complex, ith loop circulation connecting all ements. They house specialized aching and service areas such as top, homemaking, business and ience. The second floor contains e regular and special classrooms the house. These include study eas, counselling and teacher oftes, conference space, and a ding-social area served by the central tchen.

The first stage of construction, own here, includes three of the buses, science rooms, audio-visual oms, resource center, administraon, gym and heating plant. A urth "house" unit, pool, auditorin and arts and crafts wing will be ded later.









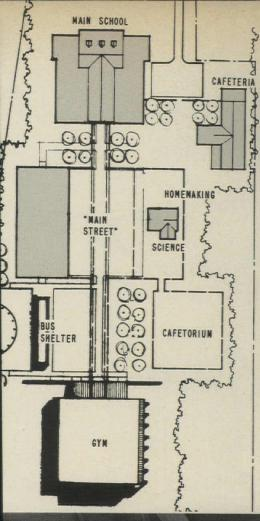
A gym initiates master plan to expand an old school


Although this is a school serving a rural county, its expansion problems and trend towards more community use of its facilities are parallel to those of its urban counterparts. As architects Cross and Adreon comment, "existing on the site is 'Old Main', a hoary brick building of imposing mass, and three disorganized additive buildings. The gymnasium illustrated is the first element in a new master plan for expansion. It is placed to the rear, on axis, and at a distance from 'Old Main'. Future and existing buildings between will be organized and tied in by a 'Main Street' element. The heavy traffic on the fronting highway led to reversing the approach to the school, so that a new bus shelter flanking the gym focuses attention on what will eventually be a formal entrance court for the night use.

"As the building's concept anticipated much civic and rec-

reational night use, effort went into making the gym festiv and inviting; the building shifts from a solid in the daytim to a floating lantern at dusk, with its visible and illuminate occupants giving it extraordinary life. The daytime interio with patterns of light streaming in through the gray-glaze corners, is cheerful and bright enough to use with a minimul of artificial light." The frank, economical expression of th gym structure has produced an interesting architectural design it was recently given an award of excellence by the America Institute of Steel Construction.

WASHINGTON & LEE HIGH SCHOOL GYMNASIUM, Montross, Virgin Architects: Stevenson Flemer, Eason Cross, Harry Adreon, Associate Arch tects; structural engineer: Milton A. Gurewitz Associates; contractor: L. Mitchell.







In the new master plan to expand the existing school, the gym is placed at the transition point between classrooms and playing fields. A slope in the ground level permits direct entrances to each floor of the building. It was designed as a small "coliseum" suitable for basketball tournaments, graduation exercises, dances, lectures—or any group community use but theater. The overhanging stands of fixed seats, reportedly built at one-fourth the cost of movable stands, gives the building its special character.

The steel structure has roof decking and interior walls of roughsawn southern pine car decking; exterior roofing and siding are terne, which recalls the metal roofing of the old school, while a brick plinth repeats the existing walls. Precast concrete planks support the gym floor.



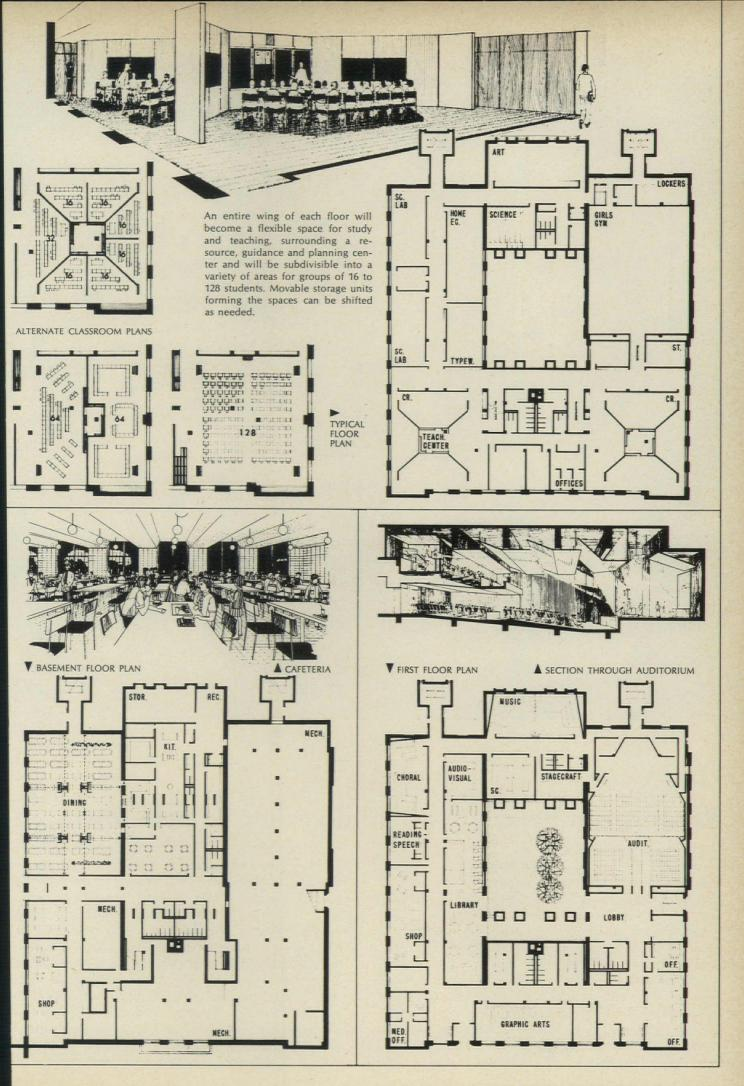





Renovation scheme adapts old school for future

Recent winner of a New York City competition for the conversion of Joseph H. Wade Junior High School (P.S. No. 117— Bronx) to house an up-to-date intermediate school, Frederick G. Frost Jr. and Associates came up with the highly innovative yet budget-conscious thinking in the scheme shown here. The competition was sponsored by the Board of Education of the City of New York, in cooperation with the Research Council of the Great Cities Program for School Improvement. In addition to a money award, the first prize included the architectural contract for the modernization project. The competition was held as part of the Great Cities' "New Life for Old Schools" study under a grant from the Educational Facilities Laboratories.

The existing school is of that typical solid, stolid building type, with a double-loaded classroom, U-shaped plan, that pervades our cities from coast-to-coast. In their approach to i conversion, Frederick G. Frost Jr. & Associates came to a serie of general and specific conclusions: "When a structure is desig nated for renovation, the extent of work to be done must, b necessity, become a matter of compromise between the idea solution for the given set of requirements, and the funds avai able. A priority scale must be established; existing area adapted for future use as much as possible; new constructio added to be used for new types of spaces where increased are can be justified. . . The primary aim in renovating schools to create conditions enabling future developments in th philosophy of teaching and study . . . and to permit flexibilit blocks of spaces free of shafts, stairs and toilets must b created, with movable partitions, furniture and storage units



4.



McCracken & Peel pho

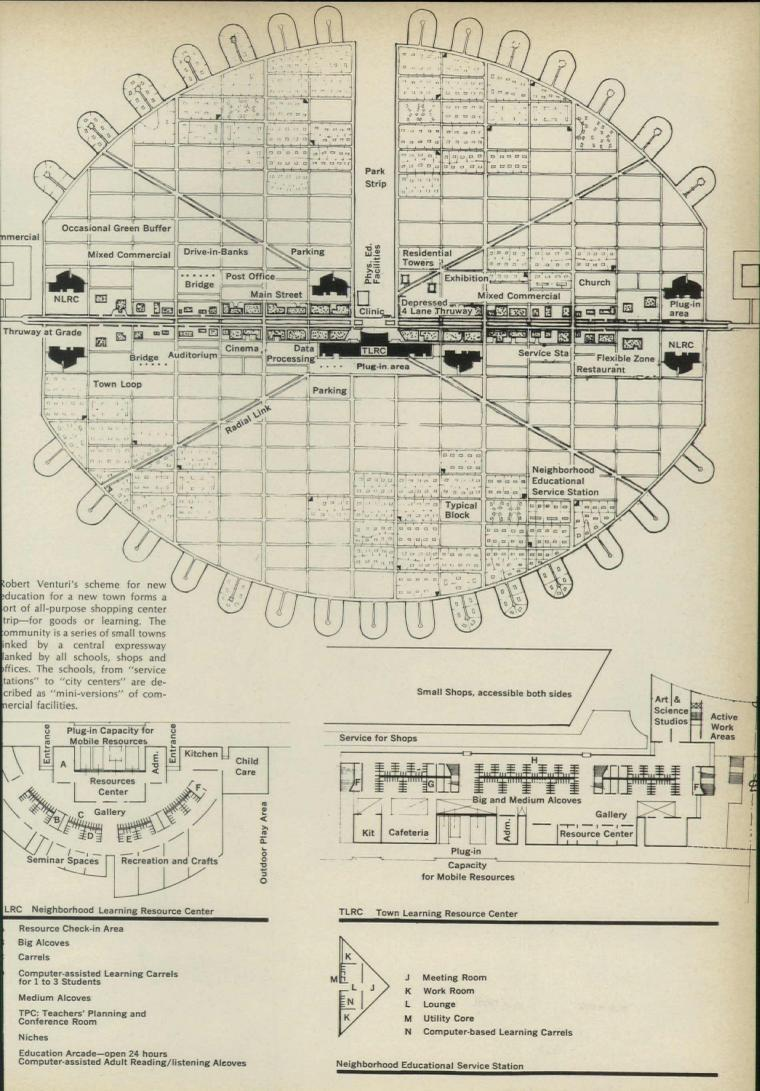
Schools can be interwoven into fabric of new towns

"If new towns are to be built from scratch, why should they be inhibited with old concepts of education?" This challenging question formed the basis for Rice Design Fete IV, a research-oriented work conference held in Houston in June.

From all over the U.S., six teams of architects, educators, consultants, and students of 12 schools of architecture came to design new systems of education and new facilities to house such systems. The project was sponsored by the Ford Foundation's Educational Facilities Laboratories, and held under the direction of Professor William T. Cannady. The six teams, each of which developed its own separate project, were headed by architects Charles Colbert, Paul Kennon, Niklaus Morgenthaler, Cedric Price, Robert Venturi and Thomas Vreeland.

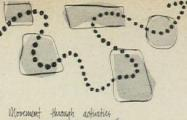
The concepts developed by the different teams proved as

uninhibited as the basic programatic question—which w augmented by such queries as "Why must new towns h bound to the formerly inviolable limits of education—to tractional and arbitrary delineations of elementary schools, junior and senior high schools, to education that is restricted by the framework of the school, the hour of the day, the age the student?" The responses tended to weave education, more or less packaged lessons, into all facets of daily life, par of town, and time of day. Colbert's team developed a sort space-helmet "shoulder carrel" to receive audio-visual cor munications; Price and Vreeland used portable and demour able units, signs and busses; the most architectural of the a proaches (shown here) were those of Kennon, with "a meg building", and Venturi, with "a mini-structure."

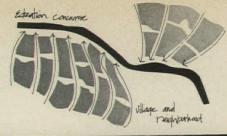




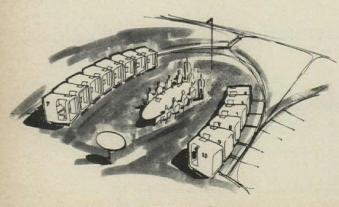
Education and the town are synonymous








Paul Kennon also draws parallels from shopping centers for his scheme for learning in a new town, but from today's "super shopping malls" instead of the shopping strip. All educational facilities, from child care centers through university and continuing adult education, are mixed together through scramble zoning with shops, factories and community facilities to form a highly ordered "mega-structure". This grand mix would occupy the upper level of an "education concourse" spine meandering through the town. Services and transport access would be on a lower level—and even here one would be tempted to delve into a little learning. The use of small "computerized carrel cars" for transportation would "allow citizens of all ages to learn while in transit", or gather at centers punctuating the concourse.





Noise control in architecture: more engineering than art

In the short span of 20 years, architectural acoustics has become an important discipline in the building field. And during that time one aspect of architectural acoustics—control of noise—has become significantly more important in the design of every type of building, from the small house to the tallest skyscraper.

Control of noise has become more important for a series of reasons: There are more noise sources. All of us are more conscious of noise. We are now in a position to do more about noise. The reason is that the problems of noise, compounded by the increasing complexities of interior space and the use of lighter-weight constructions, have caused physicists, acoustical engineers and psychologists to study which kinds of sounds are annoying, and how these sounds can most practically be reduced in level or isolated. Further, engineering studies have led to new tools for design which are much more accurate in predicting noise effects.

While most architects and engineers need not get involved in the very complex analyses of noise and its control, a basic grounding in the new concepts of noise control and the design techniques available will help them more readily anticipate noise problems, "design out" some of these problems in the very early stages, work more effectively with acoustical consultants, and perhaps most important of all—help them work with clients in developing an acceptable standard of noise control to work towards in the building design. For, as in most things, the benefits of greater and greater noise control must be balanced against costs.

Noise is defined as any undesired sound. Sound is noise only when it disturbs or annoys people, or, in some cases, creates a physical hazard, and can range from the barely perceptible drip of a faucet to the roar of a jet engine. Most noise is not physically harmful in the sense of damage to the ears, causing loss of hearing. It is said that sound levels below 85 decibels (db) for long exposures should not cause deafness. But sound-pressure levels in excess of 135 db, even for short periods, may cause permanent impairment of hearing.

Obviously, noise has always been with us in some form or other. The difference between today and yesterday is that there are now many more sources of noise—such as mechanical equipment, business machines, etc.—and current construction practices—use of lighterweight materials, for example—potentially make noise more audible.

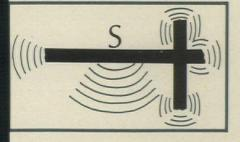
Fortunately, we know what to do to control noise. The techniques and materials are available. If, for instance, the architect designing an apartment building follows good practice recommendations of acousticians in regard to wall and floor constructions and mechanical equipment and plumbing, and uses common-sense planning in regard to room layout and door and window location, he will have done his best to avoid tenant dissatisfaction.

But, by the same token, there are a good many aspects to noise control in commercial and institutional buildings and analysis for noise control may not be simple. When it comes to a building

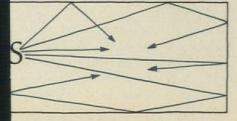
virborne sound is reduced in intensity by the nass and damping characteristics of a wall.



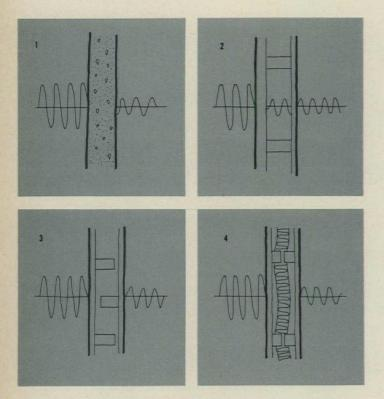
The structure of a building will conduct and radiate sound induced by vibration or impact.



begree of room reverberation is determined by pom volume and the amount of absorption.

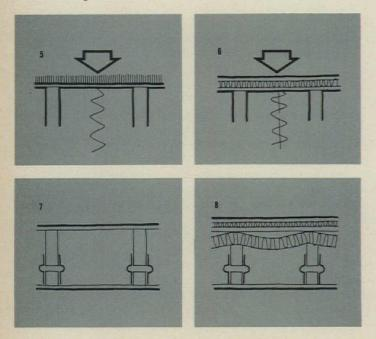


"Unwanted sounds should be isolated by appropriate constructions; and background noise should not intrude"



Airborne noise can be attenuated by either heavy or lightweight constructions. 1. The heavier a homogenous wall, generally the more effective its sound isolation; however, doubling the weight increases transmission loss by only about 6 db. 2. Resilient construction helps reduce sound, such as resilient backing behind gypsum board or attachment by resilient clips or channels. 3. Discontinous construction breaks the transmission path. 4. Sound-absorbing blankets plus spilt studs gives a 9 db improvement over a conventional stud and gypsum board partition.

Impact sound is attenuated by resilient materials and constructions. 5. Carpeting is most effective when underlaid with a felt pad. 6, 7. Resilient floor underlayment or attachment of gypsum board ceiling by means of resilient clips offer slight improvements over standard wood joist floor. 8. By current test standards, one of the most effective floors for impact comprises resilient floor underlayment, fibrous blanket insulation and resilient ceiling attachment.



such as a large high school, the noise control problem is a great deal more complex because of the much wider range of activities, and the wide variety of ways in which the various activity spaces may be arranged.

By and large, the more gross violations are now being corrected as a result of adverse consumer reaction, or through such regulatory devices as FHA Minimum Property Requirements and codes such as New York City's proposed building code.

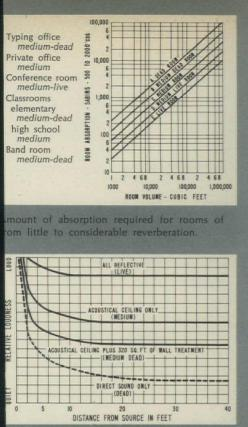
The beginnings of noise control: a study of reverberation

Noise control is fairly young as an engineering science. The transition from art to engineering science began just before World War II. In the beginning, and unfortunately even not too long ago, room acoustics was generally referred to as "acoustical correction," because this how it all started. Wallace Sabine, in his renowned work at the turn of the century in the lecture hall of the Fogg Museum at Harvard, developed his classic formula for sound absorption. The condition there was that the room was too "boomy" for speech and required sound absorption to reduce the reverberation time. Thus in the early days, absorptive materials were applied to large spaces such as lecture halls and courtrooms to reduce the reverberation so that people could hear better. (Frequently this was done to excess in the '30's.) Otherwise overlapping of speech sounds resulted in inferior intelligibility. After that, soundabsorptive materials (commonly referred to as acoustical materials) were employed to reduce noise levels within rooms-to take the edge off noise caused by voices, typewriters and footfalls.

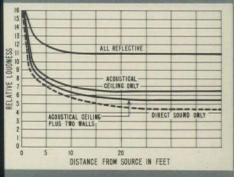
First, design the room itself for good hearing conditions

The basic goal in room acoustics is to preserve the sounds we want to hear and to exclude those we don't want to hear. We will be concerned in this article with work and living spaces such as offices, classrooms and apartments large auditoriums for lecture and music and factory spaces are special engineering problems beyond the scope of any single study.

Before any consideration is given to the possibility of intruding sources of noise, the designer must first concern himself with whether the room surfaces —and to some extent the room shape comprise a suitable acoustic environment for the activities that will occur in the room. In other words, neglecting the possibility of external noise, will we have optimum hearing conditions for speech, music, or whatever sounds we wish to hear? As has been pointed out by New-



coustical materials on the walls in addition to ne ceiling decrease relative loudness of backround noise over ceiling alone in a general ffice such as used for typing.

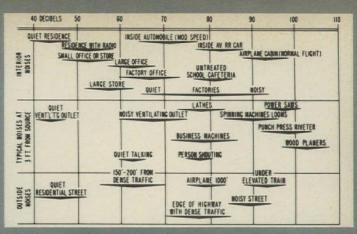


ot much is gained in the small private office adding absorption to two walls.

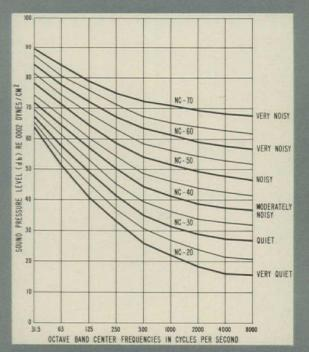
an and Cavanaugh*, ". . . it may be leasant to go from a reverberant space here this quality adds a sense of monmentality, to a dead space where peraps communication is important, or here one may merely wish to sit down nd read, or experience a feeling of enosure and quiet . . ." These authors list e following attributes for an environent which is to have good hearing contions: 1) it should be quiet; 2) desired unds must be sufficiently loud; 3) unds must be well distributed throughat the room; and 4) the reverberation me (Tr) must be long enough to give oper blending of sounds, but short hough so that here is no excessive overoping and confusion. (Reverberation ne is the time in seconds for the sound vel to drop 60 db after the sound ime-Saver Standards, fourth edition, McGraw-Il Book Company, 1966

source is stopped.) Recording and broadcast studios for speech require the shortest reverberation times-0.5 seconds, on the average, for the mid-frequency range of 500-1,000 cps. Classrooms should have a Tr of no less than 0.5 sec. and no more than 1.0 sec. Lecture and conference rooms might take a minimum of 0.6 sec. and a maximum of 1.4 sec. Reverberation time is directly proportional to the volume of the room and inversely proportional to the absorption. The formula is: $Tr=0.5 \frac{v}{A}$, where V is the volume of the room in cubic feet and A is the absorption in sabins. A=the sum of $S_1 \alpha_1 + S_2 \alpha_2 + S_3 \alpha_3 \ldots$ where S_1 is the area of the surface whose absorption coefficient is α_1 , S_2 is the area of the surface whose absorption coefficent is α_{2} ,

In addition to reducing the reverberation time, absorptive materials are



Typical examples of background noise levels from various noise sources. These are average ("single-number") sound levels obtained by A-scale readings on a sound-level meter. Generally it is safer to use sound-pressure levels of the noise measured by one-octave, half-octave or thirdoctave bands.



Permissible background criteria can be specified by means of these noisecriterion curves. They have been derived from field studies of speech interference levels (represented by the NC numbers listed on the curves.)

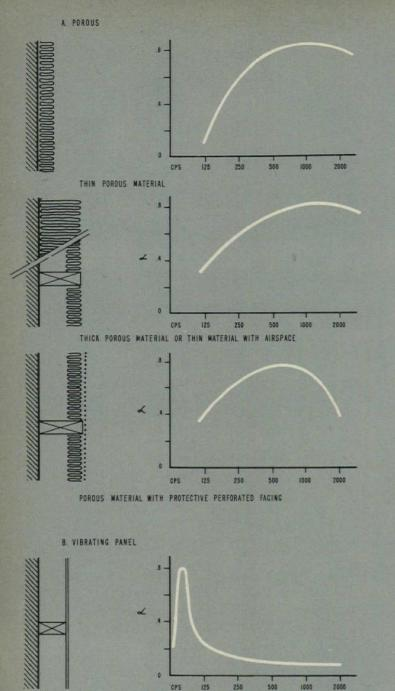
> used to prevent echoes, if these cannot otherwise be avoided by proper shaping and disposition of surfaces and to prevent flutter in narrow rooms with parallel walls normally having hard surfaces.

Noise control

in rooms for speech

Generally small rooms will be suitable for speech if the ceiling is treated with conventional acoustical materials, or if the room is carpeted or fitted with heavy drapes. For example, a 20 ft by 30 ft classroom will have an Tr of approximately 0.5 sec. if the ceiling is completely covered with an acoustical tile having a noise reduction coefficient of 0.75.

A common misunderstanding is that acoustical materials, themselves, reduce noise levels by a large amount. While one may get between 5 and 10 db of noise reduction by adding absorption to



a room, it is very difficult to get more than 10 db. In the 20 ft by 30 ft classroom mentioned, adding the acoustical tile to the ceiling of the otherwise hard-surfaced room will effect a noise reduction of 4 db. An indication of what this means subjectively is given by the following: a 3-db change in level is barely perceptible; a 5-db change is perceptible; a 7db change is clearly perceptible; a 10-db reduction would seem half as loud.

In some rooms, such as long conference rooms and lecture rooms in which only natural voice is used, it is desirable to leave the center portion of the ceiling a hard surface so that it will reflect back down to listeners. Absorptive material could be used around the perimeter of the ceiling and at the tops of the walls. Additional absorption can be obtained through carpeting and drapes. In lecture rooms more than 40 ft long, the end wall should be treated with absorptive material to prevent the possibility of echoes.

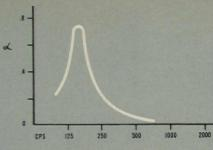
If we assume that the room interior has been designed properly for good hearing conditions, then the two other conditions that have to be satisfied are: 1) the background noise level has to be low enough and of such character as to not interfere with desired sounds, and 2) the transmission of sound, either airborne or structure-borne from surrounding spaces, should not either interfere with the hearing of desired sounds or cause annoyance due to its informational content.

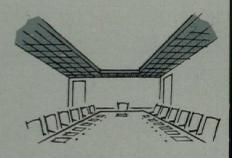
Background sounds such as distant traffic, the blur of voices, or the whoosh of an air diffuser may be acceptable background noises because they are not intruding sounds, unless they are loud enough to interfere with conversation or otherwise are unduly distracting. Diffus-

-

C. VOLUME RESONATOR







The range of sound-absorbing techniques is il lustrated in the sections, with resulting performance in the graphs. Typical manufactured acoustical materials (tile and panels) have th characteristics shown for "thin porous mate rial." They are more effective at the highe frequencies. Providing an air space behind thin porous material increases low-frequency absorption. A perforated facing in front of por ous material (say 1 in. fiber glass) will reflect higher frequencies, but this depends dimension of the solid area. If the space between holes i 1 in., frequencies above 13,000 cps would be reflected. Large panels are good low frequency absorbers. The volume resonator shown has narrow-band absorption. In a large conference room where only natural voice is to be used it is good practice to leave the center of the ceiling hard to reflect the sounds of speake voices.

er noise may be objectionable if it inter feres with speech, or if the noise ha noticeable pure tones in its spectrum a high-pitched whistle, for example would be annoying.

The limitation on background nois for average conditions in typical space are prescribed by reference to a series o noise criterion curves developed by Lee Beranek on the basis of statistical studie of office workers. Noise ratings made b office workers were plotted against speech interference levels and loudnes levels. Spaces involved included execu tive offices and conference rooms on th one hand, and stenographic pools an large drafting rooms on the other. Th resulting speech interference level an loudness level criteria were then trans lated into a series of noise-criterio curves, NC-20 to NC-70. These curve take into account both the sound pre-

'Unwanted sounds can be shut out by means of sound barriers, and masked to varying degrees by background noise."

and variation of ear response with frequency. (A 20-db sound at 1,000 cps would be equal in loudness to a 40-db ound at 200 cps.)

The NC numbers themselves repretent speech-interference levels. The peech-interference level (SIL) is the arithmetic average of the readings in decibels in the three-octave frequency bands 600-1,200, 1,200-2,400, and 2,400-800. The resulting number in decibels s thus a guide to the interference of noise on speech since these represent the requencies most important to speech articulation.

While it is feasible to exclude external sounds from a space to the extent hat these sounds will be imperceptible o occupants, this degree of sound isolaion generally is not only impractical, but lso unnecessary. For example, most of he time speech sounds do not need to be reduced to inaudibility, but rather to he extent that, say, only 5 per cent or ess of the words are understandable. In ddition to the attenuation of sound nrough the room enclosure, there is the pom background noise which will help hask speech sounds that do get through.

Vhat kinds of sound other people?

n acoustical environment can be degned far more precisely for a machine han for a human being. Parameters for machine, such as sound levels and viration, can be accurately specified. Not o for people, although statistical samling allows prediction of degree of atisfaction fairly reliably in some areas f use-rooms for speech, for example. In the one hand, people want to be able converse comfortably in the room they ccupy. On the other hand they don't ant to hear what people in adjacent oms are saying (and they don't want eople in adjacent rooms to hear what ney are saying).

Much of the time it is the intellience that sounds convey that is botherome to people. This may range from the itelligibility of neighbors voices, to the oise of a flushing toilet, to the particlar clicking noise of an identifiable peron's heels.

Thus, the most difficult aspect of coustical design for noise control is in nticipating and determining what kind f sounds are most likely to be annoying nd what degree of satisfaction is deanded by the client.

Design for good hearing conditions

in ordinary rooms is straight-forward and easily accomplished if several parameters can be pinned down—such as the noise levels of activities in adjacent spaces and the background noise level to be anticipated in the room itself—which ordinarily will be that due to traffic, air diffusers, lighting ballasts and the like.

Background noise can have plus values

Much of the time it is desirable to have a steady background noise to mask distracting sounds originating in the room. Background noise is useful in still another respect-it can mask sounds transmitted through the room enclosure. In effect, this means that, with a permissible level of background noise, the room-enclosing elements can be less effective as sound isolators by the amount of background noise allowed. Thus: If the minimum background noise to be expected in a space is 35 db at 500 cps and the activity in the adjacent room is producing 77 db at 500 cps, the wall separating the two spaces need have a transmission loss of not less than 77 minus 35 or 42 db at 500 cps.

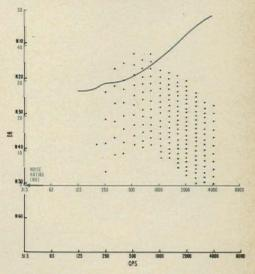
Sound between spaces follows the "weakest link"

All routes that sound might take to enter one room from another must present the same or more resistance to the passage of sound than the principal route. The alternate routes are called "flanking" paths. Thus if the partition between two rooms must have a transmission loss of 40 db at a given frequency, then the path through the ceiling of the room which has the sound generator down through the ceiling of the room which is the sound receiver must also have a transmission loss of no less than 40 db if the partition is not be short-circuited.

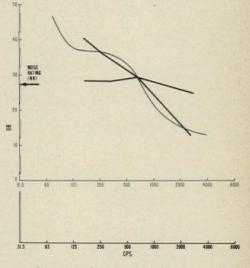
The above examples do not actually give the true noise reduction (NR) between two spaces because the absorption of the receiving room has not been taken into account. If the rooms in question were, say, 20 ft by 30 ft classrooms, chances are the noise reduction (NR) between the classrooms employing a 40-db partition would be about 42 db.

How valid is the attempt to reduce TL values to single-number ratings?

As has already been mentioned, noise levels can be reduced by enclosing the noise source with sound-attenuating materials—in effect placing it in a separate room. Speech articulation is represented by dots on this graph, developed by Bolt, Beranek and Newman as part of their speech privacy studies. The "N" number (noise reduction rating) is determined by placing transmission loss curve for a particular wall so that only 10 dots show above the line. This represents 0.05 articulation, or 80 per cent satisfaction.

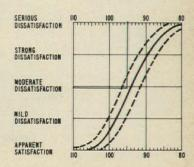


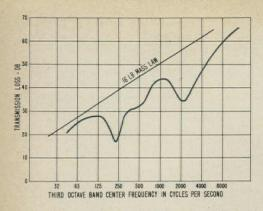
With the BBN speech privacy analysis, the background noise rating is found by placing curve of this noise (in this case of a diffuser) so that it matches a line corresponding to N (normal), L (low), M (mid-) or H (high) frequency. Rating is at arrow.



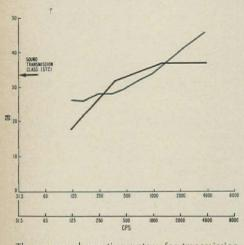
To determine degree of satisfaction, numbers are totaled for room floor area, loudness of speech, background noise rating, wall noise rating and client's privacy requirement.



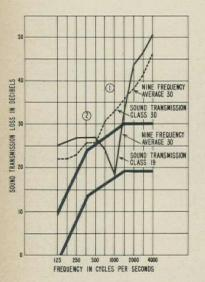




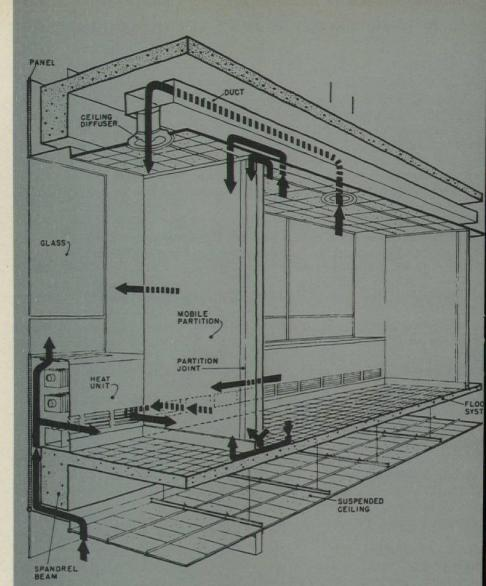
Mass law "says" that transmission loss should vary directly with frequency. But coincidence dips (when sound wave in air reinforces bending wave in the panel) result in more sound passing through at certain frequencies than is indicated by reference to the mass law curve.



The one-number rating system for transmission loss is found by means of the standard curve shown here. The TL curve cannot be more than 8 db below the standard at any one point; the total deficiency cannot exceed 32 db. The resulting number (opposite arrow) is the transmission class.

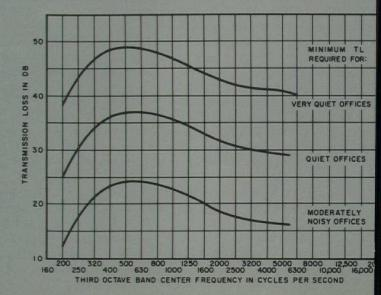


The error in using one-number transmission loss ratings based on the average of nine frequencies is shown. Although both curves will give an average TL of 30 db, curve 2 deep has a coincidence dip, giving it an STC of only 19, whereas curve 1 has an STC of 30 (see previous page for definition).



Flanking paths around, over and under a partition can diminish its effectiveness as a sound barrier. Partitions should be kept tight by gaskets or caulking and the joints should be sealed to prevent sound from leaking through cracks. Short-circuiting also is caused by sound leaks through ducts and through suspended ceilings. Acoustical lining of ducts will limit sound there. Ceiling transmission can be reduced by impervious shee above tile, blanket insulation over it or by barriers from partition to under side of slab.

Approximate transmission loss criteria are given in this graph for offices of varying degrees of "quietness."



Only recently have housing agencies done something bout the annoyance of impact noise through floors."

The standard test for sound transnission loss of building partitions, ASTM 90—66T, requires that the minimum ange of measurements be a series of ontiguous third-octave bands with cener frequencies from 125 to 4,000 cps. he reason for this is that these are the rimary frequencies contributing to beech articulation. Actually frequencies elow 200 cps have virtually no impornce relative to speech.

Until a few years ago, test laborapries reported transmission loss of barers as single numbers, being comprised an average of the transmission losses 11 half-octave intervals from 125 cps 4,000 cps. More recently, the 1,414 nd 2,828 cps bands were omitted giving "nine-frequency" average.

Even though a single-number rating pviously is much easier to deal with, e frequency-averaging approach has a rious defect: it is possible for two difrent constructions to have the same erage TL loss even though one of the instructions may have poor performice at certain critical frequencies.

The reason for this is that stiff conructions—i.e., those with little internal imping—suffer significant dips in transission loss at some frequency ranges. this dip for a given construction occurs the same frequency range as the potenilly offending noise, the construction II probably be a poor choice.

In general, the transmission loss of given wall increases as the frequency of e impinging sound increases. Also, in neral, materials of greater mass prode greater isolation than lighter marials. Stiffness of the more massive marials may offset the weight advantage the to dips in the TL curve.

The reason that some materials do t follow transmission loss indicated by hass law" theory is there may be freency dips due to a phenomenon own as coincidence. The explanation as follows: The velocity of sound in a mogenous solid material increases th frequency. The velocity of sound in at room temperature is constant. here the velocity of sound in the solid incides with the velocity of the sound air, there is a coincidence dip. In ect, the sound wave in air and the nding wave of the panel reinforce one other, causing a dip in transmission s which diminishes panel efficacy.

With certain types of materials, cocidence dip is mitigated by a princiknown as "sound shear." An example is one type of laminated glass having two or more thin layers of glass laminated to interlayers of soft plastic. Because the stiffness of the laminated glass is considerably reduced from the same thickness of solid glass, the velocity of sound in the laminated glass may never reach the velocity of sound in air. Thus if the sound waves do not coincide, there is no coincidence dip.

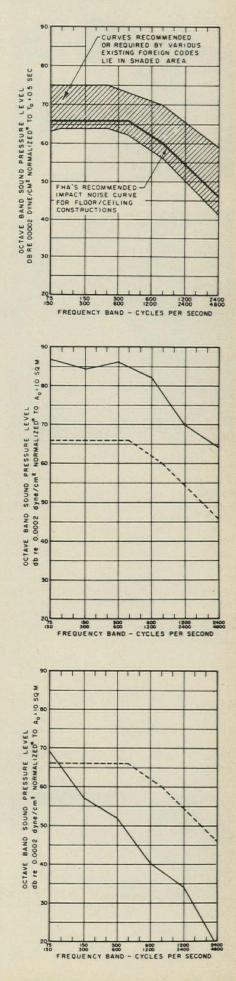
In order to avoid misleading information in one-number ratings, a procedure has been developed which classifies a partition according to a sound transmission class (STC). This procedure takes account of frequency dips. This is done by comparing the measured sound transmission loss curve for a construction with a hypothetical transmission loss curve of a shape roughly similar to the inverse of a noise criterion (NC) curve. In rating a particular construction the STC contour is shifted vertically relative to the test curve until the measured TL values fall below the STC contour to the extent that the sum of the deviations is not greater than 32 db and the maximum deviation is not more than 8 db.

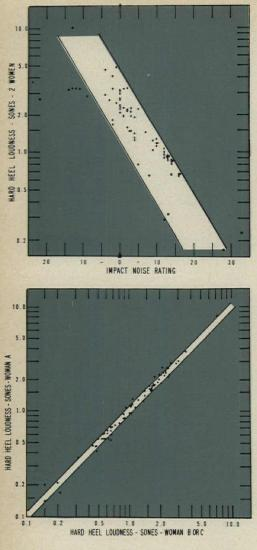
The use of STC numbers for selecting constructions to resist air-borne sound is probably acceptable when the potentially offending noise is speech. Obviously it is risky to employ this procedure if the sound is a musical instrument or a hi-fi set, since the frequency content of these sounds will be above 4,000 cps.

In the old days sound isolation was provided by the massive construction in common use. Some of the lightweight constructions used today are very poor for sound isolation—for example, the standard wood stud and gypsum board partition. But the sound-isolation proper-

FHA recommended an impact noise criterion four years ago roughly comparable to criteria of some European countries. The gray area in the top curve indicates the range of the foreign codes. The first standard on impact noise was issued in 1938. This involved the use of a tapping machine which has since been approved by the Internation Standards Organization. Some acousticians in the U.S. feel that this machine, though it is the test method used to determine FHA impact curves and therefore employed by testing labs here, does not give a true indication of the noise caused by heel impacts—the most prevalent type of annoyance due to impact in apartment buildings.

The second and third graphs show ratings for typical floor constructions. The second graph shows a standard wood floor which has an impact noise rating (INR) of -17. The third graph is of a wood joist floor covered by carpet and a foam pad. This improvement raises the floor to a +5 rating.





The argument against the tapping machine as a proper test for the impact rating of floors is illustrated in these two graphs. The top graph shows that for given loudness measurements (sones) in a test room below particular floor, there is a spread ofabout 11 in impact noise ratings. The graph below shows that impact noise caused by different women walking is substantially in the same range. The graphs are from a paper, "Impact-Noise Rating of Various Floors," by T. Mariner and H. W. W. Hehmann, Armstrong Cork Company, The Journal of the Acoustical Society of America, Vol. 41, No. 1, January 1967.

The I.S.O. tapping machine has five hammers, each dropping twice per second, giving an overall impact repetition rate of 10 per second.



ties can be improved somewhat by merely staggering the studs so that there is no through path from wall face to wall face. The partition can be improved even further by weaving a fibrous insulation blanket between the staggered studs. Use resilient board behind the gypsum board provides a very good sound-isolating partition.

The whole is only as good as the sum of all the parts

The efficacy of a wall for sound attenuation can be considerably compromised if it is built sloppily or if it has a number of components such as doors and windows of lesser TL performance. For example, if a door occupies 20 per cent of a given wall and the door is 15 db lower in value than the wall, the effective TL of the composite wall will be reduced by 8 db. A hole has 0-db TL loss, thus a small opening can seriously deteriorate the value of a wall. An 1/8-in. crack the length of a 20-ft wall 10 ft high would deteriorate a 50-db wall by 20 db. While this might at first seem to be extreme, it is borne out by field experience. For example, United States Gypsum Company has shown that a partition installed carefully in the field will have an STC on the order of 5 db below laboratory test values; a partition installed routinely will have an STC from 10 to 15 db below laboratory test values.

Absorption vs. attenuation

Earlier, factors were mentioned that aided sound attenuation through building panels. Strangely enough, many people still believe that a material good as a sound absorber is effective as a sound attenuator; whereas, in fact, the two characteristics are contradictory. A good sound absorber is generally porous, so that sound can move in and out of the material and lose some of its energy to friction, the energy being dissipated as heat. A sound attenuator, on the other hand, works either by being immobilei.e., resisting the vibration of air by virtue of its mass-or by flexing and taking energy out of the vibrating air by damping (friction loss within the material itself) so that little vibrational energy is transmitted to contiguous components of the panel. Energy which is conducted can be further diminished by attaching sheet materials to structural supports by means of resilient clips or channels.

Porous sound absorptive materials are effective at medium to high frequencies, but not at low frequencies. Therefore, if low-frequency sound absorption is required it may be obtained by a vibrating panel or a volume resonator. This does not mean that a vibrating panel used as a partition by itself would be a good sound attenuator because the vibration of the panel induced by a sound source on one side can create sound waves on the receiving side due to movement of the panel.

While a porous sound-absorptive material applied to the surface of a partition does not provide much added sound attenuation, sound absorptive material placed within the partition can improve transmission loss of a partition appreciably when the partition faces are reasonably separated from one another For example, a couple of inches of blanket insulation added to a staggered stud partition can improve the sound transmission class of this partition by about 5 db

The importance of realistic testing for TL values

Laboratory transmission loss data fo building components-such as fixed and movable partitions-may be misleading unless the installation of the sample being tested represents field condition as closely as possible. Laboratory tests o small panel samples will generally give higher TL values than will be obtained in the field. Also if the sample is rigidly mounted in the lab, when the full-size unit is to be only semi-rigidly or resil iently mounted, as for example a door o a movable partition, the TL values, again will be higher than can be obtained in the field. Beyond this, all of the com ponents that are to comprise the parti tion should be included in the test, no just a portion of the partition, includin structural components and gasketing. addition, some acoustical engineers be lieve that NR values should be specifie rather than TL values, because the N value is what actually will be experience in the listening room, even though th NR's will seldom be more than ± 5 d different than the TL's.

A comprehensive method, and a sho method for designing for speech private As we noted earlier, most people (80 per cent) feel that their room is private if th articulation index (AI) is below 0.05. the AI is less than 0.1 speech intellig bility is generally low. If the AI is abov 0.6 intelligibility is high. Essentially, th AI is the ratio of syllables understood ou of the total uttered. Thus, even thoug the AI for transmitting is 0.05, som speech may still be audible.

Several years ago, Bolt, Beranek an Newman, Inc. developed a method fo selecting building components whice would yield a predetermined degree of speech privacy. This study was sponsore by Owens-Corning Fiberglas and pul lished as the Speech Privacy Analyze Basically, the Analyzer comprised method for selecting room enclosu

In the broad effort to fight noise, more attention s being given noise involved with air conditioning

components given: 1) a particular size of oom; 2) relative loudness of speech; 3) ackground noise rating of the adjacent oom; and 4) the relative privacy requirenent. The basic elements of the speech rivacy study can be used to predesign oom components for a desired degree f satisfaction, or to determine probable atisfaction based on an already existing ituation-no matter what the construcon-as long as the transmission loss ata of enclosure components is availble from 200 cps to 4,000 cps and as ong as sound pressure level data is availble on adjacent room background noise hether it be from traffic, the air-condioning system or the "buzz" of people nd equipment in general office space.

While the Speech Privacy Analyzer is final form was easy to use, its dayo-day utility was diminished by the fact nat data for partitions and air-condioning apparatus was limited in scope. Ionetheless, it is still possible to employ be basic approach as outlined in, Speech Privacy in Buildings," Journal of the Acoustical Society of America.*

The basic steps in determining beech privacy according to the BBN ethod are shown in the illustrations on age 197. The two important things to etermine from acoustical data are: 1) e noise reduction of the partition (or eiling) in question; and 2) the noise ting of the background noise. The first these two is determined by laying a eld of dots on a transparent sheet repsenting speech articulation over the ansmission loss data. The curve is aced so that only 10 dots show above e curve, which represents 0.05 speech ticulation. The "N" number is then read the arrow at the left.

The background noise, in this case air diffuser, is determined by placing transparent overlay containing four sic curves for N (normal), L (low), M nid-frequency) or H (high). The backound noise is fitted to the nearest duicate of these curves and the N number read at the arrow at the left.

Values are selected for source room or area, speech use and privacy reirement. These figures are all added gether and the total indicates that ere will probably be mild dissatisfac-*"Speech Privacy in Buildings," by W. J. vanagh, W. R. Farrell, P. W. Hirtle, and G. Watters of Bolt, Beranek and Newman, ., The Journal of the Acoustical Society of

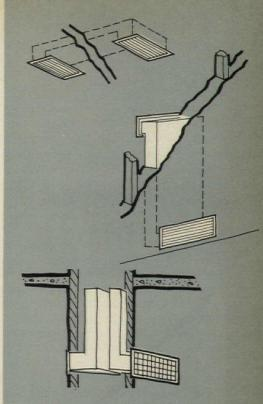
herica, Vol. 34, No. 4, 475-492, April, 1962. † R. W. Young is with the U. S. Naval Elecnics Laboratory. Roger Benasutti and Hale ine are with Owens-Corning Fiberglas. tion. The process, of course, could be worked in reverse.

A less-involved, less-comprehensive approach has been made for speech privacy in office buildings. Acoustical engineer Robert W. Young has shown that the sum of the NR of a partition and the background noise level, as measured on the A scale of a sound-level meter, gives a direct measure of speech privacy. Roger Benasutti and Hale J. Sabine t extended this approach even further via a field survey of sound transmission between 15 pairs of occupied offices. These authors concluded that when speech power is of a conversational level, a figure of STC + dbA = 70 appears adequate to provide complete speech inaudibility and a figure of 60 adequate to limit intelligibility to isolated words. For a raised voice, it was suggested that these figures be raised to 80 and 70, respectively. Benasutti and Sabine also concluded that a noise reduction of 35 STC is the highest that is obtained in typical office constructions, using drywall or metal partitions, suspended integral acoustical ceilings with continuous plenum, and ventilation slots opening directly into the plenum. Higher noise reductions up to 40 STC are obtained with plenum barriers, with absorptive blankets over the acoustical ceiling, or with ducted ceiling openings which are either acoustically lined or are long and circuitous.

With floors, the attention has turned to impact noise

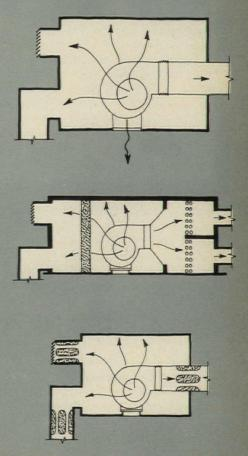
In an apartment building it is hard to say what sources of noise create the greatest annoyance—air-borne noise such as conversation, structure-borne noise such as that induced by a vibrating fan in direct contact with a floor, or the impact noise caused by objects, such as shoe heels, hitting the floor. Earliest attention was given to the first two sources. More recently, considerable publicity has been given, and study devoted, to the problem of impact noise. Actually the problem itself is readily solved, in a physical sense.

The seriousness of this problem is indicated by the fact that FHA has included recommended impact-noise performance ratings in its Minimum Property Standards. These impact noise ratings are arrived at by utilizing as an impact noise source a "standard" hammer machine approved by the International Standards Organization. This machine utilizes five drop hammers, each weighing 500 g, and each dropping 4 cm twice per second, giving an over-all impact rate of 10 per



To avoid the problem of noise "cross-contamination," associated with air return and exhaust, prefabricated mufflers are available for application in ceilings, walls and doors. These prevent sound leaks from room to room.

Air-conditioning fans are a source of low-frequency noise which is readily transmitted through ducts or walls unless it is considered in the design. Noise radiating from the fan housing can be attenuated by heavy-enough equipment room walls, plus, sometimes, obsorptive material. Fan noise can be reduced in ducts by lining ducts with absorptive material or by using prefabricated mufflers.



"The new techniques for sound isolation are being rapidly assimilated."

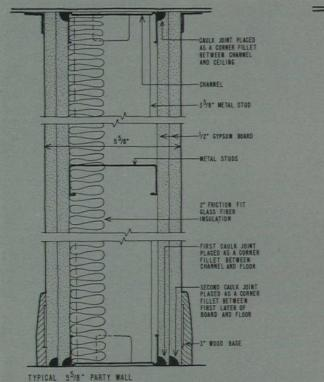
sec. The FHA impact noise rating (INR) is determined by comparing the sound pressure level of the impact noise in the room below with a specified requirement curve

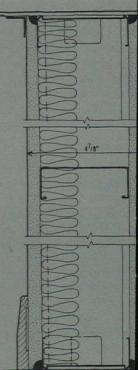
The difficulty is that the ISO impact hammer device is by no means universally accepted by acousticians as the proper approach to measuring impact noise. Some acousticians, among them Tom Mariner of Armstrong Cork Company, state that the ISO tapping machine does not come close to simulating the impact noise produced by a woman's sharp heels striking the floor. To prove it, Mariner and his associates compared computed loudness of transmitted walking noise with impact noise ratings of floors, based on the ISO standard tapping machine. They showed that, "a particular loudness of footfall noise can be obtained from floors differing by 11.5 units in INR; or, conversely, floors having the same INR may differ in loudness by a factor of almost four. Mariner believes that impact-noise-rating methods based on a hammer machine will fail to represent the relative merits of floor-ceiling systems for two reasons: 1) the impact produced by the hammer machine is much more severe than that of footfalls; and 2) many floor-ceiling systems are mechanically non-linear in response, i.e., it is not possible generally to compute the unknown response of a floor to walking from the known response of the hammer machine. Actually, the hammer machine was first used for subjective evaluation of noise produced by impact. But then in the late 30's, when a German standard on impact noise was issued, it was necessary to have hammer impacts loud enough to produce an easily measurable continuous noise. Also, harder impacts were used to get readings under "good" floors. But now better instrumentation is available such that the need for hard impacts from the tapping machine would seem to be no longer needed.

Thus for the last two years Armstrong Cork Company has been sponsoring research by Bolt, Beranek and Newman. Inc. which is expected to "lead to a test method which more accurately duplicated the sounds of actual footsteps."

Check the air-conditioning system for potential noise problems

The tremendous expansion of mechanical equipment to serve the needs of air conditioning has brought with it its share of noise control problems, both air-borne





TYPICAL 478" CORRIDOR WALL

These are an architect's actual partition details for a multi-story apartment building in Chicago. Note that caulking is indicated for application under each sheet of the bottom edge of gypsum board, and also next to the channel at the ceiling. Reason given for the two caulking beads at the bottom is to "decouple" the gypsum board from the floor slabalthough the primary purpose of the caulking is to avoid cracks, and, thus, sound leaks.



channels to support gypsum board and h a 11/2-in. sound blanket. The STC is Above: Gypsum board ceilings suspend by resilient runners attached to the joi helps cut impact noise. STC is 45 or bet depending on flooring. Right: This is a p tition of staggered wood studs with a bla ket of fiber glass interwoven. The STC such construction is 49.

TANDARD ACOUSTICAL TESTS

Sound Absorption of Acoustical Materials. American Society for Testing Materials. STM C423-66).

Sound Transmission Loss of Building Partions. (ASTM E90-66T).

Ceiling Attenuation Factor (Acoustical laterials Association AMA-I-II-1963).

Field and Laboratory Measurements of ir-Borne and Impact Sound Transmission. nternational Standards Organization ISO 140).

Measurement of Sound Power Radiated om Heating, Refrigerating and Air-Condioning Equipment. (American Society of eating, Refrigerating and Air-Conditioning ngineers ASHRAE 36-62).

Method of Determining Sound Power evels of Room Air Conditioners and other uctless Through-the-Wall Equipment. (SHRAE 36A-63).

Method of Testing for Rating the Acoustic erformance of Air Control and Terminal evices and Similar Equipment. (ASHRAE B-63).

Measurement of Room-to-Room Sound ansmission Through Plenum Air Systems ir Diffusion Council AD-63).

COUSTICAL LABORATORIES

he following independent laboratories prode acoustical testing services. The numbers whind the organization names indicate hich of the above tests they perform: Cedar Knolls Acoustical Laboratories, edar Knolls, New Jersey. (1, 2, 3, 4, 5, 6,

8) Geiger & Hamme, Inc., Ann Arbor, Michi-

n. (1, 2, 3) Kodaras Acoustical Laboratories, Elmhurst,

ew York. (1, 2, 3, 4, 5, 6, 7, 8) Riverbank Acoustical Laboratories, Geneva, Inois. (1, 2)



and structure-borne. Some of these are relatively simply solved; others demand a rather sophisticated degree of engineering knowledge, particularly in the area of vibration isolation.

The prime sources of air-borne noise in air-conditioning systems are fans, duct turbulence, air control devices and outlets. Other components such as pumps, compressors, refrigeration machines and cooling towers also produce air-borne noise. For all but the latter, vibration will ordinarily be more of a problem than airborne noise, because these components are generally housed in an equipment room that has fairly massive walls.

Duct-borne fan noise can be reduced—if natural losses are not sufficient —by employing a duct lining of absorptive material or through the use of packaged duct mufflers.


Turbulence noise in ducts results from high air velocities and sharp changes in air flow direction. Velocities in the neighborhood of 3,000 fpm can create serious noise problems if the ductwork is run directly above a lightweight ceiling; and velocities of 2,000 fpm can cause noise if turns in the duct run are too sharp, or if turns into branch ducts from risers are too sharp. High-velocity ducts as well as noisy parts of low-velocity ducts should be located in noncritical areas.

Noise of air outlets such as diffusers and grilles is kept within bound by not allowing velocity of the emerging air stream to exceed 400 fpm for slots of $\frac{1}{2}$ in. width.

Mixing boxes and other air control devices frequently generate some middle- and high-frequency noise, which, in many cases, may be desirable to mask intruding sounds.

Fans and refrigeration compressors are major sources of vibration. While small fans and high-speed fans may require only conventional rubber-in-shear vibration isolators, large, slower fans will require steel springs used in series with ribbed rubber pads (to avoid transfer of the high frequency noise of the fan through the spring itself). A really large fan may require in addition the use of a concrete inertia block to increase the total mass.

One facet of vibration that would seem to bear further study is in connection with the interaction between equipment and building structures particularly those of light weight which have little resistance to vibrational effects.



Test lab used for measuring transmission loss of walls. Microphone oscillates to get average reading in the room. In this photo operable partition is shown in full-size test opening, to give realistic values.

SOME USEFUL REFERENCES ON NOISE CONTROL

Architectural Acoustical Materials: Performance Data, Bulletin No. XXVII 1967, Acoustical Materials Association, New York (1967).

ASHRAE Guide, Chapter on Sound Control, published periodically by the American Society of Heating, Refrigerating and Air Conditioning Engineers, Inc., New York.

Noise Reduction, by L. L. Beranek, McGraw-Hill Book Company, Inc., New York, (1960).

Solution to Noise Control Problems in the Construction of Houses, Apartments, Motels and Hotels. Owens-Corning Fiberglas Corporation, New York.

Time Saver Standards, edited by John Hancock Callender. Section on Acoustics by Robert B. Newman and William J. Cavanaugh, McGraw-Hill Book Company, New York (1966).

Glossary of noise control terms

A-SCALE SOUND LEVEL (dbA)—The A-scale sound level is a quantity, in decibels, read from a standard sound-level meter switched to the weighting scale labeled "A". The A-scale discriminates against the lower frequencies to approximate the auditory sensitivity of the human ear at moderate sound levels.

ARTICULATION INDEX (AI)—The articulation index is a numerically calculated measure of the intelligibility of speech. It takes into account the limitations of the transmission path and the background noise. It can range in magnitude between 0 and 1.0.

BACKGROUND NOISE—Background noise is the total of all noise independent of the presence of the desired signal. For example, in a living room the desired signal may consist of speech from conversation or a television set. The background noise may come from room air conditioning, outside traffic, conversations in adjacent rooms, or other sources.

DAMPING—Damping is the dissipation of energy with time or distance. The term is generally applied to the attenuation of sound in a structure owing to the internal sound-dissipative materials.

DEAD ROOM—A dead room is a room that is characterized by an unusually large amount of sound absorption.

DECIBEL—The decibel is a logarithmic unit of measure of sound pressure (or power) calculated according to a formula. Zero on the decibel scale corresponds to a standardized reference pressure (0.0002 microbar) or sound power (10⁻¹² watt).

FREQUENCY—The frequency of a sine wave is the number of times it repeats itself in each second. In acoustics, the unit of frequency is the cycle per second. In most European countries the cycle per second is called the hertz (Hz), and this term has recently been adopted in the United States.

LEVEL—In acoustics, the level of a quantity is the logarithm of the ratio of that quantity to a reference quantity of the same kind. The base of the logarithm is commonly 10. The reference quantity and the kind of level must be specified. The unit is generally the decibel. Sound pressure level in decibles uses a reference level of 2.0 X 10⁻⁴ microbar, which is the threshold of hearing. Zero level occurs when the sound pressure equals the reference pressure.

LIVE ROOM—A live room is a room that is characterized by an unusually small amount of sound absorption.

LOUDNESS—Loudness is the intensive attribute of an auditory sensation, in terms of which sounds may be ordered on a scale extending from "soft" to "loud".

LOUDNESS LEVEL—The loudness level of a sound, in phons, is numerically equal to the average sound-pressure level, in decibels, of a free-progressive sound wave of frequency 1,000 Hz, that, in a number of trials, is judged by listeners to be equally loud. Generally the sounds are presented to the listeners while they are facing the source.

MASKING—Masking is the process by which the threshold of audibility for one sound is raised by the presence of another (masking) sound.

NC-CURVES (NOISE CRITERION CURVES) and NCA CURVES (NOISE-CRITERION-ALTERNATE CURVES)—The NC curves are a series of criterion curves that portray sound-pressure levels for background noises which generally should not be exceeded in various human environments. The NCA curves permit higher sound-pressure levels at low frequencies than the NC curves, and are used generally only where a compromise caused by economic factors is necessary.

These terms have been adapted from, "Glossary of Terms Frequently Used Concerning Noise Pollution," compiled by Peter A. Franken, published by the American Institute of Physics. **NOISE REDUCTION**—The noise reduction of a structural configuration is the difference in the sound-pressure levels, expressed in decibels, on either side of the configuration. Noise reduction is often the quantity of practical engineering interest, while transmission loss is a more basic quantity associated with the physical construction of the structure.

OCTAVE BAND—An octave band is a frequency band with lower and upper cut-off frequencies having a ratio of 2. The cut-off frequencies of 707 Hz (cps) and 1414 Hz define an octave band in common use.

OVERALL SOUND-PRESSURE LEVEL—The over-all sound-pressure level is the sound-pressure level measured in a broad frequency band covering the frequency range of interest. This band is often taken to extend from 25 Hz (cps) to 10,000 Hz.

PHON—The phon is the sound-pressure level of a 1,000 cps tone that sounds equal to the sound or noise being rated.

REVERBERATION TIME—The reverberation time of a room at a particular frequency is the time that would be required for the mean-square sound-pressure level, originally in a steady state, to decrease by 60 decibels after the source is stopped.

SONE—The measure of loudness. One sone is the loudness of a 1,000 cps tone which is 40 db above the threshold of hearing. Thus one sone equals 40 phons, two sones equals 50 phons, eight sones equals 60 phons.

SOUND-ABSORPTION COEFFICIENT (ABSORPTION COEFFI-CIENT)—The sound-absorbing ability of a surface is given in terms of a sound-absorption coefficient, designated by the symbol α . This coefficient is defined as the fraction of incident sound energy absorbed or otherwise not reflected by the surface.

SOUND-POWER LEVEL—The sound-power level of a source, in decibels, is 10 times the logarithm to the base 10 of the ratio of the sound power radiated by the source to a standardized reference sound power. The reference power must be explicitly stated. (The international standard reference sound power is 10⁻¹² watt.)


SOUND-PRESSURE LEVEL—The sound-pressure level, in decibels, of a sound is 20 times the logarithm to the base ten of the ratio of the pressure of this sound to the reference pressure. The common reference pressure for acoustics in air is 2.0×10^{-4} microbar.

SOUND TRANSMISSION COEFFICIENT—The sound transmission coefficent of a structural configuration is the fraction of incident sound energy transmited through it.

SOUND TRANSMISSION LOSS (TRANSMISSION LOSS) (TL)—The sound transmission loss of a structural configuration is a measure of sound isolation. Expressed in decibels, it is 10 times the logarithm to the base 10 of the reciprocal of the sound transmission coefficient of the configuration.

SPEECH-INTERFERENCE LEVEL (SIL)—The speech-interference level of a noise is a calculated quantity providing a guide to the effect of a noise on speech. The speech-interference level is the arithmetic average of the octave-band sound-pressure levels of the noise in the most important part of the speech frequency range. The levels in the three octave-frequency bands of 600-1,200 Hz (cps), 1,200-2,400 Hz and 2,400-4,800 Hz are commonly averaged to determine the speech-interference level.

THIRD-OCTAVE BAND—A third-octave band is a frequency band whose cut-off frequencies have a ratio of 21/3, which is approximately 1.26. The cut-off frequencies of 891 Hz (cps) and 1,123 Hz define a third-octave band in common use.



instant schoolrooms

another cost-saving building method with GANG-NAIL® truss systems





Gang-Nail Relocatable Structures bolt together at site to make clearspan room areas of unlimited size. 60-foot (and longer) girder trusses are precision fabricated by the Gang-Nail System, with hangers installed to support 10foot roof joists, and quickly assembled into coach units. A typical Gang-Nail installation consists of 22 units in 4 rows with 2 coaches used as corridors making 53,000 sq. ft. available for occupancy in a few weeks. The mobility of units facilitates relocation or adding additional floor space according to changing needs. These structures have the added advantage of unlimited room space without inside bearing walls or posts.

Discover the unique advantages of Gang-Nail truss component systems in fast assembly and availability, in much lighter weight and in costs far below any competitive method. These advantages are possible only by the Gang-Nail System.

Available in your city NOW . . . Write or call collect today for details. Tel: (305) 696-0930

AUTOMATED BUILDING COMPONENTS, INC. 7525 NW 37th Avenue · Drawer J · Miami · Florida 33147 PLANTS IN: LOS ANGELES • TORONTO • UNITED KINGDOM • AUSTRALIA • NEW ZEALAND • SOUTH AFRICA © Automated Building Components, Inc. 1967

For more data, circle 87 on inquiry card

ISN'T THIS WHAT YOU WANT OF

PERMALITE SEALSKIN[®] Class 1 rated insulation laid to insure maximum protection against roofing rupture utilizing conventional roofing techniques.

PERMALITE PERLITE INSULATION BOARD is non-combustible, moisture-resistant, dimensionally-stable and utilizes conventional roofing techniques. Its thermal efficiency remains constant. Integrally-formed surface — called **Sealskin** — insures a uniform skin-tight bond of board to roofing membrane. Combine these features with the **recommended staggered pattern** of application and you have permanent insulation in a long-life, trouble-free installation. Here's why:

1. Checkerboard pattern produces long lines of cleavage that can rupture in both directions. Taping the joint adds to roofing labor without removing basic cause of trouble.

2. Brick pattern shortens length of insulation joints in one direction, but leaves long runs in opposite direction.

3. Staggered pattern results in shortest possible line of cleavage. Requires no extra labor or materials. Gives **maximum protection against roofing rupture** along insulation joints.

Permalite Sealskin Rigid Roof Insulation Board does everything you want insulation to do-and more.

Permalite?

_	1.		
			1
			1000
	and and		
			-
1000			1. 30

PERMAPAK SYSTEM. The ideal "package" for Class 1 construct Provides three UL and FM listed ments for optimum thermal and v control: (1) Permalite Sealskin Insulation Board. (2) Permalite Re tive Vapor Barrier. (3) Permalite Adhesive. All available from source—GREFCO.

See your Permalite representa consult Sweet's or write for liter and samples.

GREFCO Inc. / Building Products 333 North Michigan Avenue Chicago, Illinois 60601

RIGID ROOF INSULATION



The Mining and Mineral Products of General Refractories Co

OUR ROOF?

Seal photos taken at Marineland of the Pacific, Los Angeles.

For more data, circle 88 on inquiry card



METROPOLITAN OPERA, Lincoln Center, New York City — Seven $8' \ge 60'$ stage lifts, two orchestra pit lifts, other equipment for handling sets and scenery.

Last year Dover Stage Lifts met the engineering challenge of the Metropolitan Opera



ROSARIAN ACADEMY, West Palm Beach, Fla. — Single stage lift 46'-4" x 9'-0", rise 5'.

and the budget of the Rosarian Academy Auditorium


These extremes of complexity and cost illustrate the versatility of Dover Stage Lift engineering. Utilize this unique breadth of experience on your projects by contacting Dover for imaginative suggestions on achieving the effects you want with Oildraulic[®] Stage Lifts. There are practically no limitations on platform size, lifting capacity or control systems. Installation is by elevator specialists whose services are always available to assure dependable maintenance and operation. Write for literature and list of recent installations or see our catalog in Sweet's files.

DOVER CORPORATION / ELEVATOR DIVISION

Dept. T-5, P.O. Box 2177, Memphis, Tenn.

PRODUCT REPORTS

For more information circle selected item numbers on Reader Service Inquiry Card, pages 315-316



Original graphics by contemporary artists are reasonable in architectural quantities

Architects can select original art work, even in sufficient quantities for hotels and multiple offices, at average prices that range from \$10 to \$30 after quantity discounts.

The London Arts Group commissions over 25 artists to produce some 125 new editions in all graphic media each year. An architect may purchase entire editions—which usually contain from 15 to 50 prints—or select items from several hundred current and past editions. The artists will also submit designs for a particular project.

Shown left to right are: A seriagraph in red, black, and white by Brian Rice, who has had several one-man shows and has done illustrations for many magazines in England; a black and white etching entitled *St. Marys Leeds* by Norman Ackroyd, who has instructed at several universities and colleges; and a colored lithograph with wild movement by Brian Elliott, who instructs, has had one man shows, and who has prints in the Victoria and Albert Museum in London. • London Arts, Inc., New York City.

Circle 300 on inquiry card




PORTABLE DRYER / A portable dryer hat operates on any adequately wired 15-v outlet, weighs only 77 lbs, can be rolled about on casters, set on a counter, or hung on a wall, and requires to outside venting. The 28¹/₄-in. high, 24-in. wide, 16¹/₂-in. deep dryer affords a complete air change every 1.7 sec. The *Porta-Dryer* will handle about half the oad of a regular dryer. The Maytag Company, Newton, Iowa.

Circle 301 on inquiry card



HARDWOOD FLOORING / Wood Mosaic Vinyl, a patterned hardwood flooring that can be used for all rooms, including commercial areas, consists of genuine hardwood veneer with a surface of tough vinyl sheeting and a backing of homogeneous vinyl. It is .090 in. thick, and comes in oak, walnut, cherry and other special-order species. There are five patterns. • Wood-Mosaic Corporation, Louisville, Ky.

Circle 302 on inquiry card



POWER TRAVERSE ROD / Shown is the back view of *Electrac*, the rod that opens or closes draperies at the flip of a switch. When the control switch is activated, a magnetic force field moves the capsules which act as master carriers for the drapery headings. In-wall wiring permits control of many draperies in any number of rooms from one central location. • Kirsch Company, Sturgis, Mich.

Circle 303 on inquiry card

more products on page 216

OFFICE LITERATURE

For more information circle selected item numbers on Reader Service Inquiry Card, pages 315-316

CIRCULAR STEEL FRAMING / A 35-page technical report explains general principles in planning and design, and provides a design example including data and drawings for a high-rise structure. United States Steel Corporation, Pittsburgh.*

Circle 400 on inquiry card

VAPOR BARRIER / A 4-page brochure, with illustrations and specification details showing typical installation methods, describes *Asbestoseal*, a sheet-applied, semi-flexible membrane for foundation waterproofing. Its essentially inorganic composition promises to prevent deterioration. The Philip Carey Manufacturing Company, Cincinnati.*

Circle 401 on inquiry card

ELASTOMERIC LIQUID ROOFING / A 4page bulletin gives complete physical properties and test standards of the Neoprene and Hypalon roofing system. ■ The Glidden Company, Wilmington, Del.*

Circle 402 on inquiry card

SEALANT INSPECTION AIDS / A 6-page check-list aids field inspection of joint preparation and sealing. Its 4-page companion guide provides application and inspection recommendations. ■ Thiokol Chemical Corporation, Trenton.*

Circle 403 on inquiry card

PLASTIC GRILLWORK / A variety of contemporary and classical designs of impact- and corrosion-resistant plastic are explained and illustrated in a 12-page brochure. The panels may be used as interior dividers or for exterior facade screening, sign backgrounds, or wall surfacing. Many colors and textures are available. I Harvey Design Workshop Inc., Lynbrook, N.Y.*

Circle 404 on inquiry card

NEW BED FRAMES / A 28-page catalog shows a complete line. Included are the newest ball caster deluxe frames, wall bumpers, wall mounted dormitory bed headboards and headboard drilling instructions. ■ Harvard Manufacturing Company, Bedford Heights, Ohio. *Circle 405 on inguiry card* WELDING MATERIALS GUIDE / A newlyrevised 64-page booklet, "Filler Metal Comparison Charts," contains listings from 87 companies with brand names and manufacturer's addresses listed in two indexes. The booklet promises to provide the most complete set of welding rod, electrode and brazing filler metal comparison charts published. \$3.50 plus handling charges. • American Welding Society, Technical Department, 345 East 47 St., N.Y., N.Y. 10017.

FOLDING PARTITIONS / Manually and electrically operated door and wall models in a wide selection of custom facing materials are described and illustrated in a 20-page color catalog. Holcomb & Hoke Mfg. Co., Inc., Indianapolis.

Circle 406 on inquiry card

ELECTRIC DUCT HEATERS / The first half of a 24-page catalog provides a glossary, a description of uses and applications, code requirements, wiring diagrams, installation pointers and a sample specification. Remaining pages describe four series of duct heaters in a new line. ■ H. W. Tuttle & Company, Tecumseh, Mich.

Circle 407 on inquiry card

FIREPLACES / A 100-page book entitled "Successful Fireplaces—How to Build Them" contains over 400 photos, drawings and plans which illustrate contemporary, traditional, corner, three-way and see-through types and styles. Included also are recommendations for the prevention of common problems. \$1.00. ■ Building Products Division, The Donley Brothers Company, 13900 Miles Avenue, Cleveland, Ohio 44105.*

MOVABLE COMPONENT CLASSROOMS

/ A 10-page brochure presents a system for combining double demountable and operable retractable steel walls demonstrating sound control performance, mechanical function and cost. Color photographs show how the walls incorporate instructional classroom tools. ■ The E. F. Hauserman Company, Cleveland.*

Circle 408 on inquiry card

AIR CONDITIONING / Self-contained rooftop multi-zone packaged air conditioners designed for cooling from 15 to 30 tons, heating from 300 to 600 MBH and handling air from 4,000 to 13,500 CFM are described and illustrated in a 28page engineering manual. Also included are a psychrometric chart, total heat table, unit operation sequence and controls. • Acme Industries, Inc., Jackson, Mich.

Circle 409 on inquiry card

ACOUSTICS / An 8-page technical publication describes the controlled acoustic environment at Colorado State University's Speech and Hearing Clinic, and emphasizes adaptable design features. Information on the sound suites, audiometric testing area, and reverberation chamber are provided. Industrial Acoustics Company, Inc., Bronx, N.Y.

Circle 410 on inquiry caro

CONCRETE / An 8-page progress report depicts the dramatic growth in use of concrete, both as an engineering and architectural material. Many design examples of the last decade are pictured Master Builders, Cleveland.*

Circle 411 on inquiry card

HARDBOARD SIDING / A 24-page illustrated catalog shows 13 siding types and styles. Finishing and workability data and other hardboard products are listed as well • Masonite, Chicago.*

Circle 412 on inquiry card

LATERAL FILES / The theme of a 12-page brochure is the "simplification of floo planning, using Broadsides' basic 42-in. wide by 18-in.-deep module in 2-, 3-, 4and 5-opening cabinets." Steelcase Inc., Grand Rapids, Mich.*

Circle 413 on inquiry care

ARCHITECTURAL LOUVERS / A 36-page catalog describes an extensive line o aluminum louvers for many air-handling requirements. Construction Special ties, Inc., Cranford, N.J.*

Circle 414 on inquiry car

*Additional product information in Sweet's Architectural File

more literature on page 25

Specify Pliolite based paints. The reasons are elementary.

Insist on masonry paint with a durable PLIOLITE® binder. And neither rain, snow, sleet, sun, salt, nor industrial fumes will ever cost your client a premature repaint job.

PLIOLITE synthetic resins are chemically inert. They resist alkalis in masonry that cause some paints to fail. Paints based on PLIOLITE resins have proven their durability from the Norwegian subarctic to the Texas oil fields to a lighthouse in Maine. Our first test buildings are still going strong after 12 years on the Florida coast.

We'll say five years for most buildings under most conditions. That's about twice as long as latex. That's about half as many repaintings.

There is one thing you can do about the weather. Write for our directory of paints with PLIOLITE binders.

Goodyear, Chemical Data Center, Dept. J-84, Box 9115, Akron, Ohio 44305.



For more data, circle 90 on inquiry card

That's a lot of Lighting!

16 sq. ft. of sparkling K-15—the bold new KSH prismatic lens

For king-size lighting, K-15 is the really new idea. It comes in 3×3 and 4×4 . A strong .200" thick. With bold-look prisms $\frac{3}{8}$ " square. Obviously, this new prismatic beauty makes those old dull pans passé. It costs less, too. So specify K-15 in polystyrene, Tedlar* PVF or acrylic.



milter

K-S-H, INC. • 10091 MANCHESTER • ST. LOUIS, MO. 63122

*DuPont TM for PVF Film



Illinois Bell Telephone Company Architect: Holabird & Root



United States Gypsum Company Architect: Perkins & Will



Associates Space Vaughan Walls Interiors Designer: Perkins & Will



Continental National American Group Architect: C. F. Murphy & Associates

hicago's majestic skyline is continuing to improve with new, important buildings that require elegant interior partitions. Vaughan Walls are fully qualified for this assignment. Throughout the country Vaughan Walls offers the flexibility, performance and fine finishes in architectural wood veneers, vinyls and glass panels to meet any interior designer's requirement.

Vaughan Movable Walls Corp. – our licensed contractor in Chicago, located at 4500 West Armitage – has built over 15 lineal miles of Vaughan Walls in the buildings shown above. They have developed an enviable reputation for quality, service and integrity obtained from working closely with leading architects and building owners.

A key member of a network of Vaughan Walls Licensed Contractors, Vaughan Movable Walls Corp. of Chicago has been selected and trained for quality craftsmanship in Vaughan's specialized methods. With locally stocked aluminum components and the United States Gypsum Company's plants strategically located throughout the U.S.A. and Canada, Vaughan Walls are ready for your partition needs tomorrow.


For a new full color brochure about interior walls write:

VAUGHAN WALLS

11681 San Vicente Blvd. Los Angeles, California 90049

For more data, circle 92 on inquiry card

Every Modine unit ventilator gets whisper-tested



We make sure Modine Valedictorians won't be noisy intruders in schoolrooms.

Here in a soundproof booth on our production line, sensitive microphones listen carefully. Anything louder than a very soft purr and it flunks the test.

As a four-season unit ventilator, Valedictorian performs the full air conditioning function—or any part of it. Heating, cooling, ventilating, dehumidifying and filtering the air—it's as quiet in a classroom or library as it was back at the factory.

No hissing, humming, and groaning from Modine unit ventilators. Slow, smoothrunning motors are cushioned on resilient mountings. Blowers gently circulate fresh air. And thick insulation further deadens sound.

A built-in "weather center" controls Modine's unique full damper system. Sensitively alert to comfort needs, it responds instantly with fresh, filtered air at exactly the right temperature.

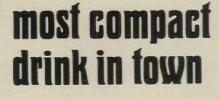
Not ready for complete air conditioning? Install Valedictorians for heating and ventilating only. Then add cooling later without spending a dime to convert the unit ventilators.

Either way, take a close look at Modine. And listen, too. Call your Modine representative or write: **1510** DeKoven Ave., Racine, Wis. 53401.





continued from page 209

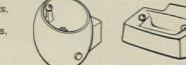


Compare it! Haws wall-mounted HWTA is the neatest, most compact cooler on the market. You choose from Mist Gray baked enamel finish, or tan or gray vinyl cover panels. Perfect on any wall-any place. Write today for the colorful Haws Water Cooler Catalog.

Haws Drinking Faucet Company, 1441 Fourth Street, Berkeley, California 94710.




drinking fountains and faucets, emergency eye/face-wash fountains and drench showers, dental fountain/cuspidors and lab faucets




WATER COOLERS

For more data, circle 94 on inquiry card



SQUARE LUMINAIRE / The H series consists of exterior units available from 100watt to 1000-watt mercury and in either single or multiple head groups on 4-in. or 63/4-in. poles. All hardware is corrosion-resistant aluminum or stainless steel, completely sealed and fully gasketed. Quad Lighting, Inc., Chicago. .

Circle 304 on inquiry card



NON-WARP DOOR / The Ever-Strait door promises not to stick, leak, or crack, and the high degree of insulation of the solid Dylite foam core keeps the metal door warm to the touch in cold weather. The door is especially recommended for remodeling. It comes prehung in a special adapter frame and the complete unit slips into the existing door opening. Pease Woodwork Company, Hamilton, Ohio. Circle 305 on inquiry card

The reason we're introducing The Lobby Carpets.

Every foot that comes into an office has to go through the lobby. That's why we call our new carpets The Lobby Carpets. They can take even the busiest lobby and show less soil, less dirt, less wear than you'd believe possible. So they're not just for lobbies, but for offices, corridors, public rooms—anywhere a carpet has to take real punishment.

The reason The Lobby Carpets can take it is that they're all made with a pile of 100% Antron[®] nylon by DuPont. Antron is a kind of super-nylon. It's as tough as regular nylon. But far more soil resistant. Which means it shows far less dirt than any carpet fiber around. And since it doesn't get dirty as fast, it needs cleaning less often. Which makes it more economical.

And because we really believe in The Lobby Carpets, we've introduced a whole line of them. Different pile heights. Different designs. Different colors. But they all have one thing in common. They're all priced right.


The Lobby Carpets by Lees—for places where anything else would be a dirty shame.

Any questions? A Lees contract carpet specialist will be glad to help. Just write Lees Carpets, Section 10B, Bridgeport, Pa. 19405.



© 1967 LEES CARPETS, BRIDGEPORT, PA., A DIVISION OF BURLINGTON INDUSTRIES.

Peekaboo





Peekaboo Pool.

Peekaboo Pub.

Peekaboo Privacy.

We're always asking if you've looked at Wheeling lately. Today's question: Have you looked through Wheeling lately? Please do. Observe the possibilities of Wheeling expanded steel mesh. This is eye-opening stuff. It's the paintable, bronzeable, laquerable, galvanizable, rubber-or-plastic-coatable steel of the future. You can see how all those perforations add versatility and visual appeal. What you can't see is how the same perforations make it lighter per foot, stronger per pound, and even more rigid than the original sheet of solid steel. But we'll be glad to explain. Write us for a comprehensive expanded steel catalog. You'll find there's more to our mesh than meets the eye. (Who'd have thought the next breakthrough in steel would be the hole?)


Have you looked at Wheeling lately?




For more data, circle 96 on inquiry card

Easy installation begins with roof-mounting frame to be flashed in place.





All ducts pierce the roof within the frame.



New single-zone system heats, cools, ventilates.


Optional POWER SAVER[™] cools free with outside air below 57°F.



Long-life aluminized steel heat exchanger; non-corroding.

Commercial quality, factory-assembled; prewired and precharge







from "hole-in-theroof" to start-up (same day!)



Simple "plug-in" connections for fresh air intake.

w-silhouette, inconspicuous unit. Also adapts to grade-level installation.



New Single-zone Lennox Comfort System goes hand-in-hand with Multiple-zone DMS

A compact, factory-assembled system, the new Lennox GCS3 is designed for ducted heating, cooling and ventilation of high-occupancy areas.

GCS3 combines gas heating with electric cooling, is available from 8 through 22 tons cooling and up to 500,000 Btuh heating. It can ventilate with 100% outside air when desired.

The GCS3 is an all-weather system, with a foolproof electric pilot and electronic safety controls.

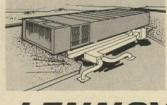
Normally roof-mounted, with bottom air discharge, the GCS3 converts quickly to side discharge for grade-level installation.

Here is Lennox single-source responsibility, in a complete factory-assembled system of commercial quality.

Where both single-zone and multiple-zone comfort control requirements exist, the new GCS3 can be combined with the Lennox DMS (Direct Multizone System).

Whatever your building — office, school, restaurant, plant, clinic, laboratory, apartment or other high-occupancy space — Lennox has the system (or combination of systems) for it.

For details, write Lennox Industries Inc., 105 S. 12th Avenue, Marshalltown, Iowa.



LENNOX DMS: Multizone rooftop companion to new single-zone Lennox GCS3.

AIR CONDITIONING . HEATIN

For more data, circle 97 on inquiry card

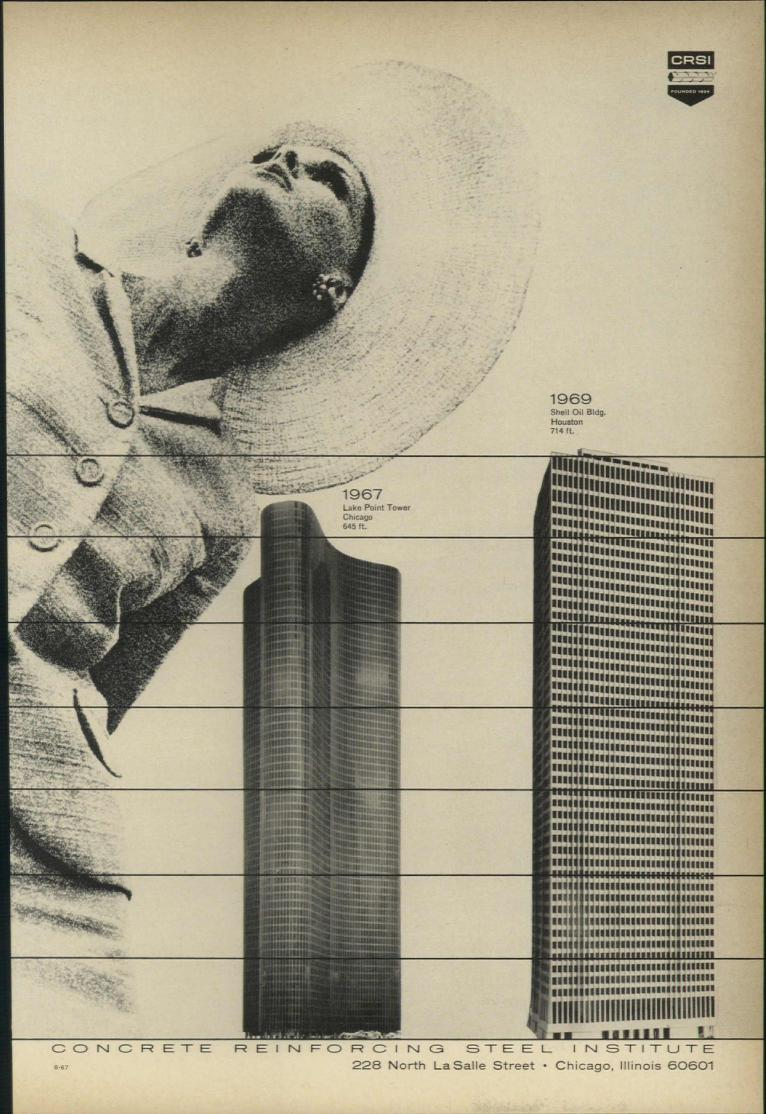
the beautiful world of reinforced concrete is looking up

Twenty years ago, reinforced concrete building construction literally hugged the ground. Not any more. It's on the rise, reaching for the clouds. And the trend to taller, more beautiful buildings in reinforced concrete has just begun. Look at what has happened in just the past ten years.

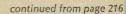
One of the major reasons for this spectacular breakthrough is the new Grade 60 reinforcing steel. It has 50% greater yield strength. Helps designers achieve slimmer columns. Greater usable floor space. Reduced overall construction costs. Gives construction a material as versatile as the men's minds that design, engineer, and build with it. Beauty, utility, economy are all a part of the package.

If you have a building that's going up, ask your consulting engineer about the many benefits high-strength reinforcing steels offer in modern concrete building design. Do it soon.

				· Contraction of the second
	700 ft.			
	600 ft.		1965 1000 Lake Shore Plaza Chicago 600 ft.	-
	500 ft.			
1958 Executive House Chicago 370 ft.		1961 The National Bank of Georgia Atlanta 390 ft.		
	400 ft.	Be The Million Hink of Georgie	Contraction of the second s	
	300 ft.			
	200 ft.			
	100 ft.			



PRODUCT REPORTS





CARLISLE Sure-Seal

RUBBER MEMBRANE SPECIFIED FOR ANOTHER TOUGH WATERPROOFING JOB

A leak-free, under-plaza garage was demanded to accommodate the tenants at New York University Village Towers.

Carlisle Sure-Seal Rubber Membrane was specified because it follows structural movement without damage...it is tear and abrasion resistant...it resists high hydrostatic pressure ...it is immune to damage by soil chemicals, bacteria and aging...and, of course, it has excellent water impermeability. But this is not new for Carlisle Sure-Seal Rubber Membrane.

For over ten years it has been meeting rugged waterproofing demands.



TECHNICAL AND FIELD SERVICE

This is Dick Kelley, one of the Carlisle team that lends practical assistance in the field. Dick is not a theoretical lab technician, but a waterproofing installer with many years of practical experience.

Technical and field assistance from design through estimating and installation is provided by Carlisle. For good results take advantage of this service, from start to finish.



Write for more information today. Special Products Department CARLISLE TIRE & RUBBER DIVISION Carlisle Corporation • Carlisle, Pennsylvania 17013

For more data, circle 98 on inquiry card



WALL PANELING / This antiqued reproduction of wormy chestnut planks is deeply embossed to provide a rugged, rough-textured, three-dimensional surface. The panels are available in 4-ft by 8-ft panels and are 5/16-in. thick. Panels are random-grooved vertically. Armstrong Cork Company, Lancaster, Pa. *Circle 306 on inquiry card*

REDWOOD / Prestained, rough textured redwood siding is available in a choice of patterns, color tones and textures (may be medium texture for interior and exterior applications, or extra coarse with better wearing characteristics in extreme climates). *Factrisawn* sidings require no job-site finishing: one side is machined smooth and the other is rough sawn for reversible surfacing. Union Lumber Co., San Francisco.


Circle 307 on inquiry card



BUILDING PANELS / Reicote, made of a quality hardboard substrate and coated with a vitreous-hard, polyester gel finish, is tough, corrosion and weather resistant, and is suited for both interior and exterior applications. Surface finish or the panel is non-porous and unaffected by such substances as bleaches, coffee lipstick, ink, and alcohol. The panel is available in a wide range of non-fading colors. Reinforced Plastics Division Reichhold Chemicals, Inc., Cleveland. *Circle 308 on inguiry card*

more products on page 228

Day & Night air conditioning fits into your plans...




as naturally as Night follows Day. Inside, outside, high-rise or low, Day & Night air conditioning gives you a free choice—and a good solution to any environmental plan. Capacities from 1½ to 15 tons. Split systems, all-electric heat pumps, combination heating/cooling, gas-electric Duopacs or Packaged units. Units that fit wherever appearance, support and convenience indicate. Day & Night spans the plans, residential and commercial, with complete capability for comfort conditioning.

DAVENIGHT	DAY & NIGHT
STEP INSIDE	855 Anaheim-Puente Road La Puente, California 91747 AR-2
	Please send me complete information on your air condi- tioning and water heater capabilities.
	AddressStateZip


For more data, circle 99 on inquiry card

CORNING INTRODICES THE **RONDED-**FRAME GLASS LIGHTING PANEL

New steel-pin hinged frame for easier handling, installation and maintenance.



OPEN: there's the strength of a steel frame, bonded to the prismatic glass lens. Permits confident handling and quick installation. Its integral steel-pin hinge makes maintenance easy. Has built-in, lifetime vinyl sealer flaps to keep light in, dirt out. Best for air-handling fixtures, because lens remains firmly seated. Widest range of dimensions, too.




SHUT: you barely notice the miniframe. You do notice the light transmission; up to 15% more light per energy dollar. And you do notice that glass can cut cleaning costs as much as 25%. Glass that won't yellow, sag, warp, burn, or attract dust.

Now, from Corning, you can have the most efficient and attractive material adaptable to any fixture. For complete details, write to Building Products Dept. 8510, Corning Glass Works, Corning, N.Y. 14830.



For more data, circle 100 on inquiry card





SPA BATH / A built-in whirlpool, tub the Beauty Spa, furnishes therapeutic water action and fits into the same area required for any five-foot recess tub. The tub, which comes factory assembled, includes four self-cleaning jets, circulating pump and drain and overflow which are connected ready for installation. Briggs Manufacturing Co., Warren, Mich. Circle 309 on inquiry card

ONE-PIECE BATHTUB AND WALLS / This fiberglass unit features a full-width, fivefoot recessed bathtub, 141/2 in. high with



Water leakage at the expansion joint is prevented as shown by this cross section. A butyl rubber strip at bottom, from one roof section to the other, and a second strip from top of the cant, fastened into the cover section, move with the building to form positive, continuous seals. The extruded aluminum sides and related components, being free-floating, are independent of the thermal reaction between the galvanized

water dam and felts; this construction also insures that electrolytic action is negligible. All materials and parts are furnished; from end plugs to silicone sealant; from #10 coverplate screws to the tool for clamping rubber strip into cover section. Transitions for eaves and junctions are factory fabricated to insure accurate matching of adjacent components of the fascia and expansion joint system

TO STOP ROOF LEAKS AT EAVES AND EXPANSION JOINTS See SWEET'S 21G-Hi




This is a photo of a probable calamity for some dient, It could have been prevented . . The Hickman <u>safeguard</u> System stops felts from cracking because of thermal reaction, thus giving positive control of roof water at eaves (and expansion joints, if any). Please remember too, you have a selection of extruded aluminum fascia profiles in Kalcolors. Porcelain and Baked enamel (all with concealed cover plates). It is easy to combine utility and beauty.

* Other than galvanized steel which has a thermal coefficient compatible with roofing felts when installed in 10' lengths to react independently

W. P. HICKMAN COMPANY, INC.

TROY, MICHIGAN 48084 2520 INDUSTRIAL ROW.

ROOF LEAKS! They happen most at the eaves and expansion joints. They mean trouble for your owners -time consuming annoyances for you. To prevent roof leaks at these points, refer to the 8 pages of Hickman in Sweet's and you will understand how thermal cycling between the roofing felts and the metal water dams* the main cause of these leaks, is neutralized and cracked felts avoided; also you will see why tar dripping and wall stains are averted.



H 10 Fascia Contour



sculptured curve design on the tub front, and a back-wall vertical recess that houses a grab bar and soap dish. . Universal-Rundle Corporation, Chicago. Circle 310 on inquiry card



REFRIGERATOR-OVEN / By setting programmed master control panel on the Gourmet Cooking Center, food may be left under refrigeration, electrically cooked at a specific time, and kept warm when done. The center also contains a separate electronic oven for fast baking a vented open-fire charcoal grill with electric rotisserie, four surface cooking elements with heat units embedded in glass, and two other surface units with hand-wrought copper tops. Kelvinator Division, American Motors Corporation, Detroit.

Circle 311 on inquiry card



HOME SOAP DISPENSER / Liquid soap or hand lotion can be kept in an 8-ounce unbreakable reservoir bottle that is easy to refill. The spout and pump assembly simply lift up and out so that the bottle may be refilled from the top of the sink Moen, Standard Screw Company, Ely ria, Ohio.

Circle 312 on inquiry card

more products on page 23

PHONE (313) 549 8484 For more data, circle 101 on inquiry card

What hospital operation cuts out noise?

(The installation of Stevens Gulistan Carpet, of course.)

The Mercy Hospital of San Diego, California, chose Stevens Gulistan® Carpet with good reason. The more than 7000 yards of New Charter Oak, a Stevens Gulistan commercial deep loop pile quality of Acrilan* acrylic pile, provides many benefits. It cushions steps and hushes sounds, provides the peace and quiet and home-like comfort so welcome to patients and personnel. It provides non-slip safety. All this plus easy care and low maintenance costs. Ask for the complete Stevens Gulistan story, and see our catalogue in Sweet's Architectural File #11L, A.I.A. File 28.

At Mercy Hospital, Stevens Gulistan Carpet of Acrilan offers many advantages. Architect Frank L. Hope & Associates, A.I.A., Contractor, Broadway Linoleum & Carpet. Carpet shown is 70% Acrilan acrylic, 30% modacrylic.





Monsanto's Textiles Division

Stevens Gulistan Carpet, J. P. Stevens & Co., Inc. 295 Fifth Avenue, New York, N.Y. 10016

Please send me the whole story on how Stevens Gulistan Carpet con-tributes quiet, warmth, comfort and beauty at less cost to hospitals. Include free samples of Stevens Gulistan Carpet.

Name. Hospital


Position

Address.

City

Zip. AR-10-67

For more data, circle 102 on inquiry card



Guess who's just around the corner?

US! You can get Dur-O-waL[®] wherever you get masonry

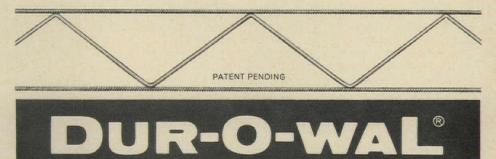
Masonry wall reinforcement is the kind of product that's no good 'on order''-you need it on the job and on time.

Dur-O-waL truss masonry wall reinforcement is nationally distributed and is the most widely used.

And Dur-O-waL truss is the most versatile. You get a selection of more shapes and sizes applicable to single wythe, composite or cavity walls. Our eleven manufacturing plants are backed up by a network of thousands of dealers.

You can get Dur-O-waL truss where masonry is available.

Don't risk holding up jobs waiting for an off brand of reinforcement. Dur-O-waL got to be first in this business by being on hand and on time with the best. Write us for a bulletin of all our shapes, sizes and applications. Dur-O-waL, P. O. Box 368, Cedar Rapids, Iowa 52406.



THE ORIGINAL MASONRY WALL REINFORCEMENT WITH THE TRUSS DESIGN

DUR-O-WAL MANUFACTURING PLANTS • Cedar Rapids, Iowa, P.O. Box 368 • Syracuse, N. Y., P.O. Box 628 • Baltimore, Md., 4500 E. Lombard St. • Birmingham, Ala., P.O. Box 5446 • Aurora, III., 625 Crane St. • Pueblo, Colo., 29th and Court St. • Toledo, Ohio, 1678 Norwood Ave. • Mesa, Ariz., 213 So. Alma School Rd. • Seattle, Wash., 3310 Wallingford Ave. • Minneapolis, Minn., 2653 37th Ave. So. • Also manufactured in Canada.

PRODUCT REPORTS



FIXED SEATING / In addition to increasing the seating capacity of a room, these units are said to reduce floor maintenance time and cost. The slim base makes vacuuming or sweeping possible without moving the seating. Available in four types of mountings and three types of seating units. . Brunswick Corporation, Kalamazoo, Mich.

Circle 313 on inquiry card

DORMITORY FURNITURE / A complete range of free-standing and built-in component units have incorporated specially-

"Ty-Seal gaskets saved me more than 500 man hours on this job"



THE MAN: Robert E. Layton, Jr., Professional Mechanical Engineer and President of Layton Engineering Company, Tyler, Texas.

THE PROJECT: A recently finished 2 million dollar high school. Mr. Layton's firm installed the entire waste and drainage system. "I furnished Ty-Seal joint gaskets with Tyler pipe and fittings because

I could actually reduce costs without cutting quality. I estimate Ty-Seal gaskets saved me more than 500 man hours on this job. This, coupled with the 50-year guarantee backing each gasket against failure, make Ty-Seal an outstanding product in my opinion." No wonder more and more architects and engineers are specifying Ty-Seal. Why not join them?




For more data, circle 104 on inquiry card




designed features for a variety of dormitory needs. Special paneling material, Fiber-x, resists liquids, burns and scratches. All parts are removable and Royalmetal Corporareplaceable. tion, New York City.

Circle 314 on inquir/ card



SELF-ALIGNING SHINGLE / This dcuble surfaced Jet shingle measures 12 in. by 36 in. and weighs approximately 238 lbs pe square. The elimination of cut-outs provides unbroken continuity across the en tire roof. The shingle includes thermo plastic dots to insure self-sealing and i factory-embossed at random along the exposed five-inch portion, producing vertical shadow lines. . Bird & Son East Walpole, Mass.

Circle 315 on inquiry care



ROOF-EXIT SADDLES / Aluminum bulk head saddles in stock widths telescop or widen to fit all sill widths. Either plat may be specified to widths from 6 in. t 20 in. Zero Weather Stripping Com pany, Inc., Bronx, N.Y. Circle 316 on inquiry cal

ICE REMOVAL / A system called Icele may be used to keep ice and snow from forming on roofs and cornices. Whe temperature or humidity reach pres control points, electric heating cables of mats are automatically turned on. Automotive Information Service, Inc Woodmere, N.Y.

Circle 317 on inquiry ca


more products on page 2

Ge member, cast iron soil pipe institute

Six Solar gas turbines air condition California's State Capitol

Package with dual Solar 1100 hp Saturn gas turbines

(and 14 other State office buildings)



In one of the largest facility comfort conditioning applications using industrial gas turbines, six Solar 1100 hp Saturn[®] turbines will provide airconditioning, heat and process steam for the State of California Capitol at Sacramento and 14 other major State office buildings.

Economy of operation was a major factor in the State's decision to build a central air-conditioning plant using gas turbines. The *Saturn* gas turbines will be mounted in dual-engine mechanical-drive packages, each providing 2200 hp through a single gearbox. Each package will drive a refrigeration compressor with a capacity of 2100 tons. Since exhaust heat from the turbines will produce steam to drive an additional compressor, extremely high thermal efficiencies are expected. Contributing to further economies are: greatly reduced cost of installation because of light weight and small size . . . low cost of natural gas fuel . . . and minimal maintenance and operational manpower requirements.


If you need horsepower — for air conditioning, heating, lighting,

or total energy—you are urged to get the facts on how Solar industrial gas turbines can save you money. Hundreds of Solar *Saturn* gas turbines have proven their reliability during more than 2¹/₂ million hours of operation.

For further information, write: Solar, Department P-353, San Diego, California 92112.




THE ARCHITECT HOW AN AGE-OLD ARGUMENT WAS RESOLVED



THE ARCHITECTS IN THE OFFICE OF ALFRED EASTON POOR WANTED A WINDOW COVERING THAT WOULD PRESERVE THE NEAT UNIFORMITY O THE FACADE, AS WELL AS CONTROL LIGHT AND HEAT. THEY SPECIFIED THE 1-INCH-WIDE SLATS OF **LEVOLOR** RIVIERA VENETIAN BLINDS.

THE SUBURBAN OFFICES OF A MAJOR PUBLISHER.



HE INTERIOR DESIGNERS WANTED A WINDOW COVERING THAT WOULD BLEND UNOBTRUSIVELY WITH BOTH CONTEMPORARY AND TRADITIONAL DFFICE DECOR. THEY INSISTED ON THE "INVISIBLE" LADDERS ND MAGIC WAND TILTERS OF **LEVOLOR** RIVIERA VENETIAN BLINDS.

VEN THE BUILDING MANAGER GOT INTO THE DISCUSSION. IE WANTED TO SAVE TIME, MONEY AND EFFORT ON THE INSTALLATION, O HE HAD LIGHTWEIGHT RIVIERAS GLUED INTO PLACE INSTEAD OF SING CONVENTIONAL HARDWARE. NOT ONE HAS FALLEN.

)R COMPLETE DETAILS ABOUT THE BLIND ARCHITECTS AND DESIGNERS AGREE ON, RITE LEVOLOR LORENTZEN, INC., 720 MONROE STREET, HOBOKEN, N.J. 07030

PRODUCT REPORTS

soundmaster 480 operable wall

provides more sound control than a 4" concrete block wall



Engineering assistance, detail tracing drawings, and precise installed cost data are available upon request from your local Modernfold Man ... or write for the new Soundmaster 480 performance specifications brochure #1445.



Modernfold Division New Castle Products, Inc. Dept. A2107 Box 310 New Castle, Indiana 47362




For more data, circle 107 on inquiry card



SURFACE TOPPING / Poradek looks like carpeting, is said to outwear concrete, and is recommended for commercial, institutional and residential buildings. This indoor-outdoor topping, a combination of colorful stone aggregates and epoxy, is impervious to wind, water, ice, extreme temperatures, sunlight, and all common corrosive chemicals. Suggested uses include walkways, patios, driveways, loading platforms, garages, pools and locker rooms, lobbies and entrances, and service and utility areas. Poraflor, Inc., Woodside, N.Y.

Circle 318 on inquiry card



STEEL PANELS / Vinylife vinyl-coated galvanized steel panels are designed fo roofing and siding on steel mills, factor ies, warehouses, chemical plants, pape mills, and commercial buildings. Panel are available in ten different configura tions and in almost any color combina tion. Production procedures permit coat ing of metal panels after forming thereby insuring coated edges and uni form surface coating undamaged by ro formings. Vinylife is reported to hav demonstrated perfect flexibility and ac hesion through extreme temperatur changes and superior resistance to im pact, abrasion, staining, weathering an salt spray.
Glaros Products Inc Pittsburgh.

Circle 319 on inquiry car

Planning an on-the-go office building? Specify a



VERTICAL MAIL CONVEYOR BY



Phoenix Mutual Life Insurance Co., Hartford, Conn. Architect: Harrison & Abramovitz. Contractor: George A. Fuller Co.



The ultra-modern office buildings seen here differ greatly in architectural style—yet they do have one thing in common to give them remarkable functional efficiency.

It's a STANDARD CONVEYOR *Recordlift* Vertical Mail Conveyor System, schematically illustrated at the left.


By providing fast, selective distribution of inter-floor mail and supplies, a *Recordlift* cuts operating costs by saving 100's of mailboy and messenger man-hours daily. Operation is

completely automatic . . . all you do is load the container, set the address and *Recordlift* delivers. *Automatically*.

It's the *proven* way to solve office building distribution problems! Ideal for hospital use, too!

Get details. Write for new illustrated Recordlift Bulletin 153. Describes operation, shows various addressing systems, gives dimensional requirements. Standard Conveyor Company, 312-K Second St., North St. Paul, Minn. 55109.





Michigan Consolidated Gas, Detroit, Mich. Architect: Minoru Yamasaki – Smith, Hinchman & Grylls. Contractor: Bryant & Detwiler Co.

Northwestern National Life Insurance Company, Minneapolis, Minn. Architect: Minoru Yamasaki & Associates. Contractor: George A. Fuller Co.

For more data, circle 118 on inquiry card



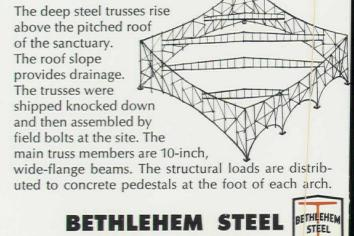
Arched walls enclose a circle of stained glass

Design of the column-free sanctuary made possible by a structural steel framing system

Great spreading arches that form an outer structure around a circular wall of stained glass distinguish the new B'nai David Synagogue in Southfield, Mich., a suburb of Detroit.

The recently completed synagogue is unique, not only from an appearance and historical standpoint, but also because of the unusual design concepts employed in its construction.


The design of the completely column-free sanctuary was made possible by a structural steel framing system devised by the project architect, Mr. Sidney Eisenshtat of Los Angeles, Calif., associate architects Havis-Glovinsky Associates of Detroit, and the structural engineering firm of McWilliam and Keckonen of Birmingham, Mich. Four curved steel trusses, each 124 feet long and 44 feet high on the ends, form the four exterior arches of the new synagogue. The trusses are tied together by four main plate girders, two of which are 142 feet long and 7 feet deep. The ceiling and interior plaster walls hang from this truss system.




BETHLEHEM STEEL CORPORATION, BETHLEHEM, PA.

The four rising points of the arches provide an allusion to the four horns of the altar of the original sanctuary in Jerusalem. While the outer arched walls form a diamond pattern, the sanctuary itself is circular in shape, with the seats placed in a horseshoe pattern around the bimah (altar area). This places worshippers in the last row of the 1,050-seat sanctuary never more than 17 rows, or 64 feet, away from the pulpit, creating an atmosphere of intimacy.







Steel Fabricator: Pelham Steel Co., Inc., Jackson, S.C. Steel Erector: Noreast Erectors, Inc., Detroit. General Contractor: Walter L. Couse & Co., Detroit. Bethlehem supplied 200 tons of structural steel.

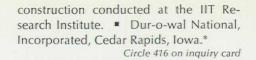
Circular glass wall, enclosing the sanctuary, consists of 70 windows whose colors bridge symbolically the path from Earth to Heaven.

Like giant arms reaching out from the altar two curved innerwalls rise to the ceiling which floats within them.

continued from page 210 SCHOOL WIRING / Compiled for use as a permanent reference and wiring specification guide for the school market, a 22-page brochure has an index tab readable from either side, and is three-hole punched for filing in standard binders. Harvey Hubbell, Incorporated, Bridgeport, Conn.

Circle 415 on inquiry card

MASONRY WALL REINFORCEMENT / An 11-page bulletin reviews an investigation of continuous metal ties in masonry wall



SUB-FLOORS / Steel cellular sub-floors and open beam sub-floor sections are described and graphically illustrated in a revised, 20-page technical bulletin. The booklet highlights their application versatility and adaptability in meeting a broad range of building requirements. The R. C. Mahon Company, Detroit.*

Circle 417 on inquiry card

STEEL DJUSTABLE Close-up showing model #SL-200U with adjustable shelf and SQ-75 hook strip as an added feature.

> requirements. They meet your need as to height from hook or hanger to the floor, as well as spacing between shelves. Easy spacing adjustment is made possible by our unique U wallmounts. Colorful and durable double prong nylon hooks come with Shelf #SL-300U and are keyed over tubing to prevent rotating and spaced on 2nd and 4th tubes to allow ample coat space. Matching boot shelves are mounted off the floor for easy cleaning. Pat. Pend.

For complete information and specifications, write for Catalog SL-48.



PLYWOOD GRADES / A guide describes briefly and gives examples of the most common uses of exterior and interior grades. Synopses of the principal changes from three old manufacturing standards to the new consolidated Product Standard PS 1-66 for Softwood plywood are included. . American Plywood Association, Tacoma, Wash.*

Circle 418 on inquiry card

CEDAR / "Cedar's In Business" is an 8page color booklet showing architectural examples of western red cedar in commercial structures. Included are examples of low-rise office buildings, apartment and town houses, convalescent centers, and retail and office buildings. . Western Red Cedar Lumber Assoc., Portland.* Circle 419 on inquiry card

PLUMBING / "New Fashion Ideas for Bathrooms" are described in a 31-page catalog illustrating design, layout and color schemes. Kitchen sink designs are also included in the full color catalog. American Standard, New York City.* Circle 420 on inquiry card

GLAZED STRUCTURES AND SKYLIGHTS / A 12-page booklet provides three basic design systems for glass and acrylic overhead structures, flat and curved. . Ickes-Braun Glasshouses, Inc., Aptakisic, Ill. Circle 421 on inquiry card

LIGHTING APPLICATION / An 8-page illustrated brochure contains detailed data for lighting vertical surfaces and objects displayed on them. The brochure discusses the concept of vertical surface illumination versus general lighting reguirements, and details specific considerations.
Lightolier, Jersey City, N.J.* Circle 422 on inquiry card

STEEL CABLES / "Tentative Criteria for Structural Applications of Steel Cables for Buildings," a 16-page brochure, and "A Bibliography of Selected Articles on Steel Cable in Building Design" are available. American Iron and Steel Institute, New York City.

Circle 423 on inquiry card

STEEL SIDING / A 4-page brochure describes two types of vinyl-protected corrugated steel siding, and explains how two-way corrosion control is achieved with the finish.
Manta Vin-Cor Stee Corporation, Chicago.

Circle 424 on inquiry card

*Additional product information in Sweet's Architectural File

more literature on page 259



OFFICE LITERATURE

Louis.*

continued from page 254

STORAGE SYSTEMS / A 16-page booklet is designed as a reference for storage systems planners. Over 60 illustrations show steel shelving, cabinets, bins, lockers, and shop equipment in various installations. Penco Products, Inc., Oaks, Pa.*

Circle 425 on inquiry card

FOOD SERVICE PLANNING / "The New Food Service Operation, Programming, Planning and Design Check List" covers many types of operations including restaurant, club, institutional and industrial. Duke Manufacturing Company, St.

Circle 426 on inquiry card

TILES / A 4-page brochure contains information on ceramic tile and base trim with illustrations of application with resilient flooring, thin set and conventional ceramic installations. High-fired, vitreous china accessories are also shown. Marshall Tiles, Inc., Marshall, Texas.

Circle 427 on inquiry card

PARKING LOT DESIGN / A 32-page plan book contains 14 basic parking plans, designs for any size area, and dimensions of 1967 cars. The book shows six types of wheel-stopping barriers.
Harris-Barier, Inc., Indianapolis.

Circle 428 on inquiry card

MOVABLE WALLS / A bulletin describes soundproof system that utilizes all diectional ball-bearing ceiling trolleys to implify track layout and storage arrangenent and eliminate floor guides.
In-Justrial Acoustics Company, Inc., Bronx, N.Y.

Circle 429 on inquiry card

RCHITECTURAL LIGHTING / A 32-page uide points out pertinent lighting infornation and suggests packaged lighting inits for commercial, residential and inustrial applications.

Pfaff & Kenall, Newark, N.J.

Circle 430 on inquiry card

OCKERS / Illustrations and information n the design, selection and purchase of thletic lockers-including lockers on heels-are presented in an illustrated ublication. \$1.50 postage paid. Deourgh Manufacturing Company, 9300 mes Avenue South, Minneapolis, linn.*

UBING / A 12-page catalog describes a omplete line of solid and perforated telescoping tubing. Included are design data, beam and column loads and application illustrations. . Unistrut Corporation, Wayne, Michigan.*

Circle 431 on inquiry card

LIGHTING / A revised 36-page brochure describes a complete line of exterior mercury, fluorescent, filament, and quartziodine lamps. Other information covers ballasts, controls, adapters, brackets and poles.
General Electric Company, Schenectady, N.Y.*

Circle 432 on inquiry card

ROOF DECK / A standard load table with design criteria for Type "A" Deck includes 1-, 2- and 3-span condition for joist spacing from 5 ft to 8 ft-6 in. Steel Deck Institute, Westchester, Ill.* Circle 433 on inquiry card

COMMERCIAL, INDUSTRIAL LIGHTING

/ Catalog shows a full line of equipment and accessories. . Good Manufacturing Co., Inc., Chicago.

Circle 434 on inquiry card *Additional product information in Sweet's Architectural File



Vew TALK-A-PHONE

Provides instant and direct 2-way conversation between any Apartment and Vestibule ...Greater Performance with Exclusive Talk-A-Phone Features: • Ample Volume—Whispers, shouts and normal voice are heard clearly without "boom" • Automatic Privacy—On all Apartment Units • Volume Selector—Each Apartment selects own volume. Concealed yet easily accessible • Built-in Buzzer— Pleasant sound, in each Apartment Unit • With one or two independent talking circuits and one or two independent door oppore buttons and one or two independent door opener buttons.

Distinctively styled. Quality Engineered. Built to withstand continuous use.

TALK-A-PHONE . . . "Has Everything. Does Everything." The accepted standard of quality and dependability in Intercommunication for over a third-of-a-century.



Intercom For The Home. Enjoy comfort, convenience and peace of mind. From any room you can • Listen-in on baby, children or sick room • Answer outside doors • Talk to anyone-upstairs or downstairs, inside and out • Enjoy radio. Distinctively styled. Beauti-fully finished. Easily installed.

Intercom For Office and Industry. Saves thousands of man-hours, simplifies office routine. Distinctively styled, ruggedly built to withstand continuous day and night use. From 2-station systems to elaborate installations, you can do it better and more economi-cally with Talk-A-Phone. Pays for itself many times over

Send for Free Catalogs ... Dept. AR-10 TALK-A-PHONE CO., 5013 N. Kedzie Ave., Chicago, Illinois 60625

For more data, circle 121 on inquiry card

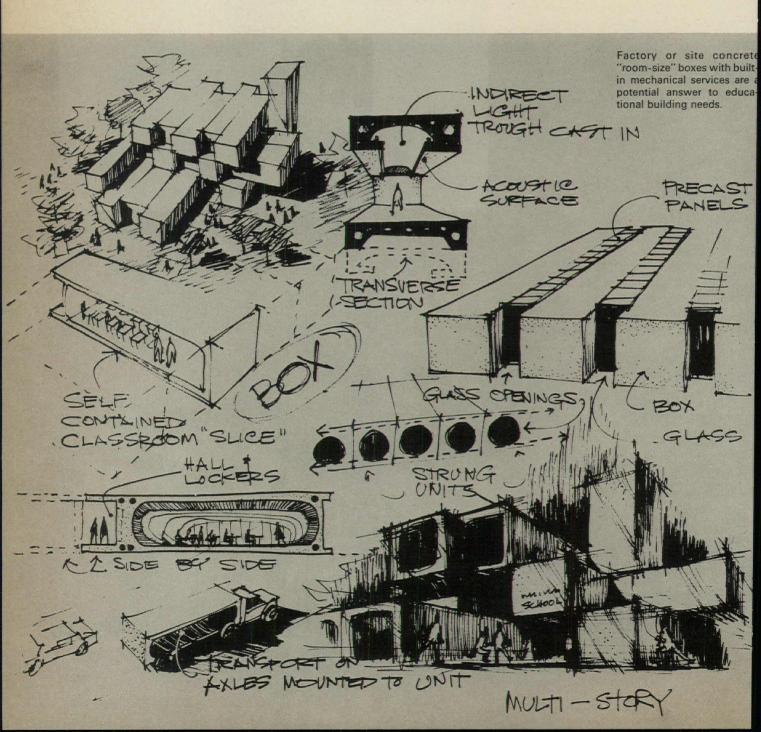
CONCRETE OF A SERIES

stimulus to broader design thinking in SYSTEMS BUILDING FOR SCHOOLS

Architects everywhere are finding that the integration of manufactured environmental and structural systems is changing the scope of school design.

And once again, concrete demonstrates its compatibility with the newest concepts in architecture and construction.

In systems building particularly, the design flexibility of concrete brings vital advantages. No other building material provides such broad opportunity for the effective welding of aesthetic and functional values in highly engineered systems.



ONE IDEA LEADS TO ANOTHER

These idea sketches are just a few examples of concrete's potential for innovative design.

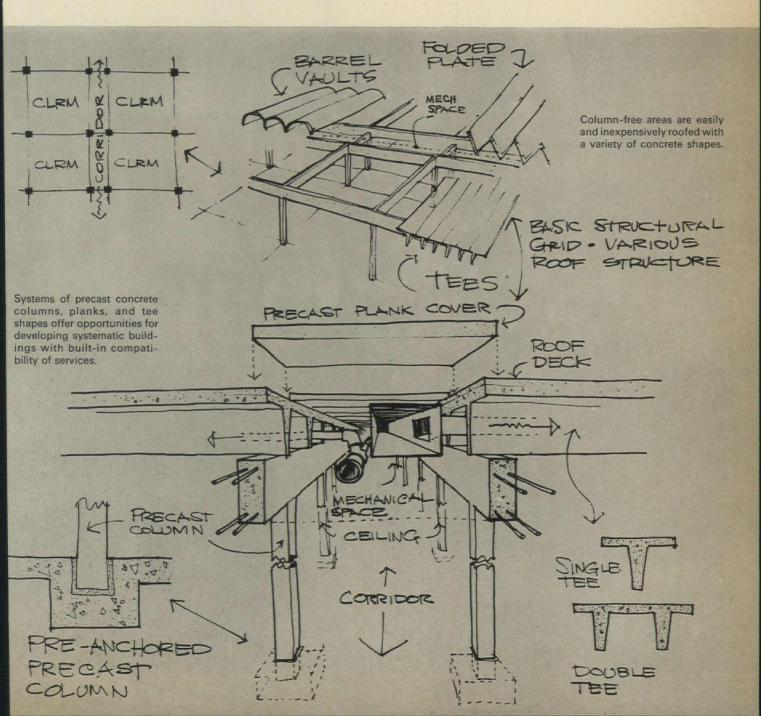
In further exploration of the systems building concept, you'll find PCA can help... through its technical literature and its nationwide staff of architects, engineers and specialists. Call the PCA office nearest you, or write for additional information. (U.S. and Canada only)



PORTLAND CEMENT ASSOCIATION Dept. A10-8, 33 West Grand Ave., Chicago, III. 60610

An organization of cement manufacturers to improve and extend the uses of portland cement and concrete.

For more data, circle 122 on inquiry card

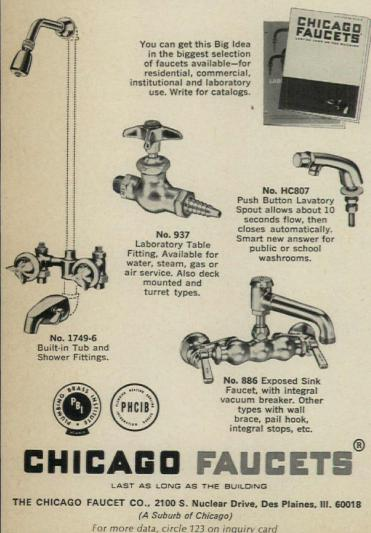


What's the **Big Idea** Chicago **Faucets**?



It's simple really. The faucet body doesn't wear out. The parts that do wear are all in one replaceable unit. And today's unit still fits Chicago Faucets made as much as 50 years ago-completely renews the operating heart almost as easily as you'd change a light bulb.

No other faucet can offer you such assurance of long life expectancy, ease of maintenance, or honest economy. Keep the Chicago Faucet idea in mind for your next job.



For Sanitary, Watertight and Lifetime installation

Frame-installed howls in vanities and countertops Are the hest!

Over 40 million HUDEE installations prove that sink frames-accepted and approved by everyone-provide the best sanitary and watertight seal. And the original Hudee sink frames, always the best, make the difference!

They are easy to install, completely trouble-free, and available in all types and sizes for immediate delivery everywhere. And now you can even get stainless steel Hudee frames in 24K gold plated and chrome plated too!

Write for Free Fact Book

187



WALTER E. SELCK AND CO. 7136 W. GUNNISON ST. • CHICAGO, ILL. 60656 1216 S. Vandeventer Ave. ST. LOUIS, MO. 63110 MINNEAPOLIS, MINN. 55405

For more data, circle 166 on inquiry card



Now that the building's finished, will you leave your client nameless?

Of course not. You'll get all the proper letters up there - and they'll be a very handsome, integral part of your design!

Won't they? Specify Knight 3-dimensional letters, and be sure. We'll cast in solid bronze, brass or aluminum. To your design. Or we'll help you create a new letter. Or you may select from our huge variety of styles, sizes and finishes.

We'll tell you this: your client's name will be seen on your building. And admired. For years and years to come. Which when you think about it, will give you a lasting benefit, too.

Why not get your free Knight Catalog now?

METAL LETTERS & FIGURES 14 Lane St., Seneca Falls, N.Y., 13148

knight & son inc.

For more data, circle 167 on inquiry card

H.V

For more data, circle 124 on inquiry care

If you have a problem on the boards that calls for large luminous areas, our electric Sky-Light is worth your consideration.

Cleanly detailed without exposed hardware, it provides large areas of light and involves none of the costs and complications of luminous ceilings. Sky-Light was engineered to integrate with a conventional tile or plaster ceiling.

A system of coordinated units in six sizes up to 4' x 4' allows you to illuminate large work areas, create traffic patterns and accentuate small areas all with a continuity of design.

The frame is made of matte white, heavy-gauge extruded

aluminum that will not bow. The corners are mitered and welded to reduce the trim to a minimum. A deep reveal gives the frame a soft luster which does away with the dark cluttered appearance usually produced by flat runners. And the structural acrylic diffuser is matte-finished on

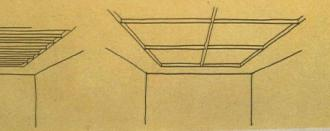
And the structural acrylic diffuser is matte-finished on both sides to completely eliminate reflections from windows or other light sources.

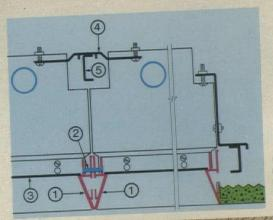
Write us for further information,

or visit our showrooms.

We think it's a major step forward in the lighting of large areas.

The Sky-Light is one of the many efforts by Lightolier to better coordinate lighting with architecture.





INNOVATORS IN THE DESIGN AND ENGINEERING OF LIGHTING **BIGGHORDOLLOS** Showrooms: 11 East 36th Street, New York; 1267 Merchandise Mart, Chicago; 1718 Hi-Line Dr., Dallas; 2515 South Broadway, Los Angeles; 657 Mission Street, San Francisco; 4935 Bourg Street, St. Laurent, Montreal, Canada

(1) Extruded aluminum trim (.125" wall), with mitred, welded corners and matte white finish. (2) Cap screw clamps and precisely aligns fixtures. (3) Structural acrylic diffuser, matte finished on both sides. (4) Fully adjustable pattern mounting hanger, accessible from inside of fixture. (5) Suspension channel.

Would all Americans kindly leave the page?

(Except for those designing jobs for locations outside the U.S.)

We want to talk about the Archimetric System, a new series of architectural products already proved in use in the US; and optional in Alcoa Duranodic 300° finish

Alcoa International has wrapped up the best features of aluminum building components in one neat, universal package. Curtain-wall, windows, doors, accessories . . . the lot. And all in Alcoa Duranodic 300, if specified. A complete range of aluminum architectural products capable of building anything from a modest shop to a luxury hotel. Because we are an international marketing organization we can supply your needs everywhere outside the U.S. 'Available everywhere' means that the nagging, time-wasting business of specification is simplified right down to one straightforward process . . . leaving you free to get on with the real business of being an architect. You can rely on Alcoa International to make sure that the local licensee is really trustworthy before he is given full responsibility for fabrication, assembly and installation of Archimetric products. He stands ready to inform, estimate, schedule, and deliver on any project. Any size. Anywhere. Except the U.S. of course.

Important

This booklet may contain the answer to one of your current problems. Better get it right away. The address is: Alcoa International, S.A., Avenue d' Ouchy 61, Lausanne, Switzerland. (A subsidiary of Aluminum Company of America.)


R REGISTERED TRADE MARK OF ALUMINUM COMPANY OF AMERICA



Last year hundreds of architects called on



for quality pool products & specifications



More and more, creative architects are calling upon Paragon for equipment, details and specifications to aid in the design of commercial, institutional and residential swimming pools. That's because Paragon spares no effort in producing the ultimate in durability and perform-ance for every one of its more than 500 quality pool products. In addition, our staff of skilled engineers and product designers stand ready to answer any questions that may arise regarding custom design fabrications. The interested architect need only request, in writing, for individual scale drawings, specification sheets or other. product data. See Sweet's Architectural Catalog File 36c/PA or send for your copy.

Paragon Swimming Pool Co., Inc. Dept. AR Pleasantville, N.Y. 10570 Mfrs. of Quality Pool Products
Please send me a copy of Sweet's Arch. Catalog File 36c/PA.
NAME
ADDRESS
CITY STATE ZIP

THE RECORD REPORTS



Indian memorial wins Army Engineers' award

The Indian Memorial at Ice Harbor Dam, near Pasco, Washington, has been selected from among 25 entries to receive the Army Chief of Engineers' Distinguished Architectural Achievement Award for 1967. The awards program was begun in 1965 to promote greater functional and esthetic qualities in the Corps of Engineers design.

Focal point of the memorial is a large boulder bearing ancient Indian inscriptions, which was taken from Snake River Canyon. The memorial commemorates the tribal burial grounds of five different Snake River Indian groups. It was designed by the staff of the Walla Walla Army Engineer District with technical assistance by Dr. Erna Gunther, anthropologist from the University of Washington.

Jury members were architects Roy F. Larson, Charles M. Nes, Jr. and George F. Pierce, Jr.

Candidates sought for Brunner Scholarship Grant

The annual competition for the \$6,000 Brunner Scholarship Grant has been announced by the New York Chapter of the American Institute of Architects.

The competition is open to any citizen of the United States engaged in the profession of architecture and its related fields "who has a professional background more advanced and broader in scope by actual experience than is generally implied by four or five years of architectural school training."

The award is given "for advanced study in some special field of architectural investigation which will most effectively contribute to the practice, teaching or knowledge of the art and science of architecture."


Proposals will be reviewed until January 15, 1968, and applications can be obtained by writing the Chapter headquarters, 115 East 40th Street, New York City.

HARTMANN-SANDERS COLUMNS

Behind every Hartmann-Sanders column stands America's largest, finest facility devoted exclusively to the custom manufacturing of wood columns. Plus 67 years' experience. Integral in each column are kiln-dried woods, unique lockjoint construction to insure permanence - and unquestioned design authenticity. That's why leading architects rely on Hartmann-Sanders. Our Wood Columns reference catalog presents 16 design choices, all made to order. To save you work and time we provide Authentic Design Service, too. Call or write for both.

HARTMANN-SANDERS COMPANY

1717 Arthur Avenue, Centex Industrial Park Elk Grove Village, Illinois 60007 Telephone 312-439-5600



or more data, circle 145 on inquiry card

New General Electric Silicone Rubber Roofing

THE GOOF PROOF ROOF

Aside from getting caught in the middle, you couldn't go wrong with General Electric's new Silicone Rubber Roofing if you tried.

It rolls on at any temperature.

It cures completely in less than a day.

And it ought to last at least a quarter of a century.

Look at it this way. With Silicone Rubber Roofing, you can take on any roof. Any size, any shape, any angle. And you can do it anytime, anywhere.

That's right. Forget the season and the temperature. This stuff goes on and grabs hold to just about any surface. Regardless of the weather. Fact is, it's already proved itself on hundreds of roofs. In the steaming tropics and the freezing North.

All you do is prime, roll on a base coat, roll on a top

coat. It's a snap. And in less than two days you've got a fully cured Goof Proof Roof to show off.

Then say good-by to repairs on that building for good. 'Cause the Goof Proof Roof should last at least 25 years if the substructure does its job. Its total thickness is 22 mils. It stays tough and resilient. And it exhales trapped moisture. That's to prevent blisters.

Besides, the Goof Proof Roof is based on the very same silicone elastomer used for missiles and

space capsules. For more information on Silicone Rubber Roofing Systems, just write Section BG10269, Silicone Products Dept., General Electric Company, Waterford, New York 12188.



GENERAL ELECTRIC

For more data, circle 147 on inquiry card




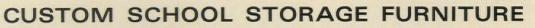
ting area in sewing classroom combines privacy and storage.

St. Charles. COLORFUL

CUSTOM CLASSROOMS work wonders!


Students and teachers are stimulated by classrooms that are handsome, colorful, practical and neatly organized . . . which describes every custom-classroom designed by St. Charles. Here is superb casework. Here is matchless efficiency. Here is an inspired choice of colors, materials and textures. Consider your food and sewing laboratories, arts and crafts classrooms, and all other special rooms requiring casework . . . and consider calling St. Charles.





St. Charles Manufacturing Company, St. Charles, Illinois 30 YEARS OF LEADERSHIP IN CREATING CUSTOM CASEWORK

Write Dept 300 for our School Storage Furniture Catalog.



*Vynatex[®]23 puts color here

Grass Green, Concrete Gray, Brick Red

Now you can have all-weather tennis courts in these distinctive colors, or combinations, at practical cost.

Vynatex 23, applied to blacktop or concrete courts provides a vinyl-tough, long-lasting surface. It's colorfast, assures truer bounce, reduces heat radiation, eliminates glare. Won't mark tennis balls. Makes every game more fun.

And, this economical new vinyl coating is highly weather resistant. It actually makes courts last longer. Requires minimum maintenance. Easy to clean.

Protects your pavement investment . . . beautifully.

Write for Specification VA-S1 for Vynatex applications on existent blacktop courts. VC-TC for use on concrete courts. G-TC Guide Specification for use in construction of new courts (at about half the cost of many composition courts).

WANT

Products MAINTENANCE "INC. WOOSTER OHIO, 44551

See catalog in Sweets • Distributor-Applicators in Principal Cities

For more data, circle 143 on inquiry card

ARCHITECTS — DESIGNERS PLANNERS

ENVIRONMENTAL-ARCHITECTURAL PLANNING DEPARTMENTS

Opportunity for highly qualified men with relevant training, skill and experience for responsible positions with leadership qualities in Design and Planning Fields. Expanding scope of practice in the field of Commercial, Institutional, Medical and Medically related facilities, Medical and Dental Schools, Industrial, Research Facilities, Education and other large scale projects.

Salary commensurate with ability and experience.

BENEFITS AND INSURANCE PLANS

- Life Insurance
- Major Medical
- Wage Continuation
- Vacations
- Paid Holidays
 Profit Sharing

Sick Pay

Hospital and Surgical


• Overtime

CONTACT: By telephone collect or send resume to:

SMITH, HINCHMAN & GRYLLS ASSOCIATES, INC.

Mr. Sigmund F. Blum, Director of Design 3107 W. Grand Blvd., Detroit, Michigan 48202 Telephone—(313) 875-8100


An Equal Opportunity Employer



Bright ideas

From Bradley

A better way to specify and install lavatories and accessories: Bradpack! Bradpack pre-assembled wash centers have everything you want or need built in: lav, foot control, operating mechanism, temperature selector, dispensers-everything. Installation? They're all factory pre-assembled and ready for hook-up. Foot-operated Bradpacks are sanitary, too. And they're built to take hard use. Result: you can specify Bradpacks for all installations-from college dorms to first aid rooms. Choice of two models, both in stainless steel: lav section only, or full length unit. Next time, write in Bradpack. It's Bradley's idea to make things easier for you! Write for details to Bradley Washfountain Co., 9109 Fountain Drive, Menomonee Falls, Wisconsin 53055. For more data, circle 148 on inquiry card





EDWARDS AND PORTMAN Architects and Engineers MORRIS E. HARRISON & ASSOCIATES Consulting Electrical Engineers BROOKS-ALLISON COMPANY Electrical Contractor

Square D products play prominent role in spectacular new hotel

The new Regency Hyatt House in Atlanta can be described only in superlatives. Built around a 3 million cubic foot atrium which extends the full 22 stories of the structure, the Regency Hyatt House is a blaze of color and motion. Two men work full time at keeping the nearly 3,000 plants cleaned and watered. Glass elevators (above right), rising at 700 feet a minute, provide a breathtaking panoramic view. Built on a 5-level parking garage and capped by a revolving restaurant, the Regency Hyatt House is truly an epitome of elegance.

All of the electrical distribution and control equipment for this new hotel was supplied by Square D Company. On duty throughout are such products as the 12,000-ampere main switchboard, lighting panelboards, motor starters, safety switches and busways, including the elevator busway riser.



REQUIRED READING

Two new books help relate design and planning of "new towns" to research on the aspirations of a large segment of their potential populations—and find a gap big enough to lead them to a critique of the planning process

The planning critique

THE COMMUNITY BUILDERS. By Edward P. Eichler and Marshall Kaplan. University of California Press, Berkeley, California 94720. 182 pp. \$5.50.

THE LEVITTOWNERS. By Herbert J. Gans. Pantheon Books, 457 Madison Avenue, New York, N.Y. 431 pp. \$7.95.

On the September 25 editorial page, New York Times architectural critic Ada Louise Huxtable discussed the recent transfer of Robert Simon's Reston to Gulf Oil Company. Gulf, already in for \$15 million, has sent a specialist to "see if [he] can make this thing work."

Fair to the big corporation, Mrs. Huxtable quotes the specialist's statement that Gulf has "patient" money; but she seems stung that he also says Gulf does not think Reston (or Gulf-Reston, Inc., as it should now be known) a particularly good investment. She lists the qualities Reston has and has sought to implement: "... a sensitive and extremely handsome small world and a way of life formed and molded with high art and sophistication by some of the country's best talents . . . town houses, cluster zoning, communal open land and amenity programs [achieved by] hard crusading for local reforms and bitter battles for financing."

The Community Builders and The Levittowners provide a background for understanding the event Mrs. Huxtable records and laments. Architects especially might ask what happened, since, as Mrs. Huxtable catalogues, Reston began with great architectural involvement and more of a design approach toward overcoming undesirable suburban characteristics than most new towns. On what grounds, then, did planning and design fail; or in strictest terms, did they fail at all?

The Community Builders and The Levittowners, perhaps to a great extent, answer that question. They both respond to the urban-development critique that has been heard from some time with a planning critique. It is interesting that this latest insistence on a critique of city planning is being mounted by planners. Herbert Gans of Columbia University, who wrote *The Levittowners*, has a Ph.D. in city planning from the University of Pennsylvania. Marshall Kaplan has M.A. degrees in political science and planning. Edward Eichler has many credits, his latest as vice president of Reston, Inc.

Their books are appropriately reviewed together. Their data are complementary (Gans, sociological, northeastern; Eichler/Kaplan, financial, southwestern emphases, respectively). Nonetheless it is hard on these excellent books to be "lumped" and it must be made clear that they contain more and different things than this review can cover.

Eichler and Kaplan, authors of *The Community Builders*, stress that the new towns are springing from the urban-development critique. Physically, the critique of conventional subdivisions cites land waste and inadequate facilities; socially, it condemns the suburban mass man, saturated with pointless suburban activities, entertained by television, overcommuted and other-directed.

Eichler and Kaplan show, in their portraits of Robert Simon of Reston and James Rouse of Columbia, how two enlightened men interpreted the critique and sought to do something about it. The answer of Simon and Rouse, and others, was that of the architect and planner—a total, planned environment.

Though Eichler and Kaplan and Gans have different points of departure, their books converge to nearly identical conclusions: They feel that new town planning does not correspond with the demand for suburban housing as it exists, and that such planning may, if practiced widely, ultimately interfere with democratic concept by limiting choice of life styles and imposing the views of the educated planner and the upper-middle-class person on others.

Both books supply evidence that these "others"—the "average" homebuyers—may make a life-or-death financial difference to the survival of new towns. From Eichler and Kaplan's analysis of the new town market and financial problems, it becomes clear that this important segment of the potential population of new towns was not adequately planned for. That is: The aspirations of these people were not sufficiently taken into account, leading planners and founders of new towns into basic assumptions that they did not test before committing large amounts of money.

According to Eichler and Kaplan, the two basic financial assumptions of the planners and founders are: 1) that rising incomes mean that a large enough segment of "average" homebuyers will pay more for a house in a planned, new-towr environment, or even that 2) they wil understand, and indirectly pay for, plan ning. Gans names the missing group o people—the "others"—as the lowe middle class.

Eichler and Kaplan show that the biggest demand for housing in 1965 (one gathers most of their research was dom in 1964-5) was in the \$17,000 to \$23,000 range, and that the lowest income to af ford such homes was about \$8,000. Bu most new towns started out to hav homes in the \$23,000 and above range.

Gans and Eichler and Kaplan, take together, show that the desire of peopl in this lower-middle-income bracket is the *house*. They buy its space and accome modations, not the community and is amenities or lack of them. (Gans, researching in 1958-60, recorded an in come of at least \$6,500 to buy a Levi home between \$11,000 and \$15,000—so given the five or seven years gap in research, groups discussed by the three ar probably more similar than not.) Thus Levitt's simple maxim of "the most hous for the money" vindicated for his marke

This house-centered group saw plan ning, according to Eichler and Kaplan, a a device for enhancing and protectir the "class image" of their new town loc tion, and for controlling house valu continued on page 3


Puts Telephone, Electric and Signal Service Anywhere You Want it...*in One Fitting*

Instant success. It's Cel-Way, the in-floor electrification system that makes a success of any building. Cel-Way puts telephone service, electric outlets, even special signal service anywhere you want it today ... or anywhere it might be needed in the future.

New, architectural style fittings eliminate floor clutter. They provide outlets for either telephone or electric or signal service—or all three—in a single fitting. Even accommodate up to 5 telephone amphenol jacks in a single fitting. Twelve types available for a variety of service requirements.

Cel-Way is the practical, economical way to electrify floor slabs—a method that's compatible with all types of construction: slabs 21/2" thick and up, for slabs on grade or concrete or steel frame construction.

Get complete information. See Sweet's File 1J/GR or write for Cel-Way product manual. Granco Steel Products Company, 6506 North Broadway, St. Louis, Mo. 63147. A subsidiary of Granite City Steel Co.



Factory-installed single, double or triple inserts can be spaced at any centering along cells to provide access to single, double or triple cells. Service fittings can then be installed at any desired location. Openings in inserts are designed to facilitate pulling large cables.

Cells and pre-set insert spacing can be designed to fit any building module, thus assuring widest flexibility of desk or equipment placement. Pre-set inserts eliminate noise, mess, and expense of core drilling through slabs for later relocation. Unique cell transitions provide practical way to get header ducts into thin slabs.





For more data, circle 152 on inquiry card

IMAGINATION IN STEEL

New Folder Detai

228*

studies revealing reading preferences of architects and engineers

* SPONSORED BY BUILDING PRODUCT MANUFACTURERS AND ADVERTISING AGENCIES

> Send for your copy of 228 Studies. Write, phone or wire your Record representative today.

rchitects' Reading Preferences

n 210 out of 228 independently sponsored readership tudies, architects and engineers have voted Architectural tecord "preferred", "most helpful", or "most useful."

While the results of a single study may not provide a conclusive picture of reading habits, the steady pattern of preference for Architectural Record as expressed in 210 tudies—comprising over 243,000 mail questionnaires and nterviews over a period of three decades—surely deserves he close attention of every advertiser who seeks to place is architectural advertising on the basis of readership.

specially significant is the fact that, since January 1966, rchitects have voted Architectural Record "preferred" in fteen out of fifteen studies. Here are the results:

	READERSHIP STUDIES – 1966-August, 1967									
N Start	:	1st	2nd	3rd	: 4th	5th	:			
ecord	-	15			:		-			
A	:		14	1	1		:			
F				: 13	: 2		:			
& EN	:		1		: 6	: 9	:			
IA J				1	: 8	: 4				

qually significant is the fact that the Record's margin of adership over the second place magazine has widened t the same time. In 1965 the margin of preference for the ecord over the second place magazine was 19 per cent. In 1966, it was thirty-five per cent. In three recent indeendent readership studies, the Record's leadership over the second place magazine has widened to more than fifty er cent. Here are the results of these studies, in response to the question, "Which architectural magazine do you nd most helpful in your work?"

		Wide-Lite Corp.	"Automatic" Sprinkler	Medusa Portland Cement Co.
ecord	:	107	117	73
1	:	61	: 78	: 46 :
		31	35	25
XEN	:	13	: 14	: 7 :
AJ		9	19	18

Why Architects and Engineers Prefer Architectural Record

Because the Record continually grows with the profession —improving its "helpfulness" whenever possible—such as the redesign of the magazine in 1966, the unique Architectural Business feature introduced last January, and the Architectural Engineering Special Report, unveiled in the July issue.

Because the Record has the largest editorial staff in the architectural field with 17 full-time editors.

Because Record's staff brings to its work over 250 years' background in architecture, journalism, engineering, teaching and the graphic arts.

Because Architectural Record editors take a no-nonsense approach to the profession—stressing 100 per cent editorial concentration on architects and engineers—with every page reflecting their working information needs and interests.

Because the Record staff is imaginative—creating a unique editorial climate that attracts the greatest architectural and engineering authorities of our time.

Because the Record offers architects and engineers the most editorial pages in the field—with most on nonresidential and residential buildings...the most photographs, drawings, four-color, the work of the most architects.

Why More Building Product Manufacturers Prefer Architectural Record...

Because architects and engineers find the Record most helpful in their work, they spend more time with the Record, giving advertisers a better climate in which to tell their advertising story. And they are the **active** architects and engineers. Over 90 per cent of all architect-designed non-residential and large residential building is in the hands of Record subscribers.

Il your building products to architects and engineers in the magazine they prefer...more building product manufacturers do.




REQUIRED READING

continued from page 300

Many said they planned to make little use of the facilities. Gans did not find that the "planning" that Levitt did incorporate into his effort had affected Levittowners' lives at all—for example, few identified with the school that was placed at the center of their neighborhoods.

Children-centered and house-centered, these young couples desire mostly an easy neighborly sociability, Gans finds. (Also see Clarence Stein's discussion of Radburn in *Toward New Towns* for America, published by M.I.T.) These families also do not like row houses, research by the authors reveals. They maintain a preference for the single-family home above all. Further, they interpret the attempts of the community builder to place industry, garden apartments, row housing, stores, or even park-like office structures anywhere near them as a threat to their status—and will fight against such measures, which Eichler and Kaplan list as vital to help new towns financially.

Eichler and Kaplan further worry that, if the community builder of new towns seems to be breaking his apparent



COMMUNITY CENTER, VICTORIA, TEXAS

Actual size photo of K-13 "The insulation with a carpet-like finish"

K-13 SPRAY-ON INSULATION...best solution for acoustical, (heating, air-conditioning, condensation problems.

> K-13 adheres to precast concrete, steel, wood and painted surfaces. K factor = .13 NRC = .75 UL listed. See Sweet's Catalog or write for more information including case histories.

NATIONAL CELLULOSE CORPORATION 12315 ROBIN BLVD. HOUSTON: TEXAS 77045 713 ID 3-5621 early promise to higher-paying residents by later incorporating lower-income housing and industry, the builder will lose word-of-mouth advertising, the best kind. He might gain adverse word-ofmouth advertising.

In short, the list of qualities published by the Times critic matters to architects and planners, who are cosmopolitans; but not to a large segment of buyers —called locals by Gans—whose aspirations and needs were not consulted by planners. They may merely buy elsewhere other than in new towns endangering the entire new town idea. Mrs. Huxtable quotes the Gulf representative's aim as "good planning and design with economic feasibility" and says "to date the two are irreconcilable." Maybe Gulf Oil will have an answer. —Sidney Abbott

Palladio

PALLADIO'S VILLAS. By James S. Ackerman. J. J. Augustin, Inc., Publisher, Locust Valley, New York. 79 pp., illus. \$5.00.

Palladio's Villas, originally written as a lecture by James Ackerman for New York University's Walter W. S. Cook Alumni Lecture series, is a welcome addition to the literature of one of Renaissance Italy's most well remembered architects. The book is a scholarly treatise with minutiae of scholarship appearing in the appendix, but the lecture itself makes lively and informative reading for the Palladio admiring layman as well.

Andrea Palladio sublimated his personality in aloof, serenely elegant buildings. The Palladian vogue swept into 17th Century England like fresh Mediterranear air. Inigo Jones, and in the next century Lord Burlington, returned from Italy with Palladio's treatises and drawings in hand Grand tours of his villas became de rigueur, and for those who could no make the trip his Quattro Libri became the ersatz Baedecker to genteel domestic design. Indeed, in explaining Palladio's tremendous popularity, the author make: a crucial and McLuhanesque point: Pal ladio's architecture-modular, planarwas communicable, indeed enhanced, in print and line. Baroque-fluid, dynamic affirmative and possessive of spacewould have been distorted by two dimen sional reproduction, and was thus unex portable.

In the U.S. the Palladian style seemed to fit the bill for housing the plantation owner. Jefferson's visit to La Rotunda Palladio's most famous villa, influence Monticello's design. The style has sur vived to this day. At its worst, it has drive

CORROSION DESTROYS... GALVANIZING PRESERVES!



The beauty is more than skin-deep!

No stain or streaks will mar the pristine beauty of this colonade of pre-cast "concrete umbrellas," designed by Edward Durrell Stone for Pine Bluff's Civic Center. Hot-dip galvanized rebars prevent the spalling and staining often caused by rusting rebars. Galvanizing also assures longer maintenance-free effective life. Write for folder: "Colonade of Concrete Umbrellas."



For information relative to your specific needs, contact the

> AMERICAN HOT DIP GALVANIZERS ASSN. 1000 VERMONT AVE., N.W. WASHINGTON, D.C. 20005

more data, circle 154 on inquiry card

REQUIRED READING

continued from page 306

up into academic pedantry; at its best, it can be discerned in the ordered elegance of the work of, for example, Yamasaki and Franzen. And Palladio's belief that principles of design arise from unchangeable natural laws has held timeless fascination.

For layman or architect, the study of Palladio's villas in this small but significant book offers cerebral respite from the contradictions of "roadtown," the complications of Times Square, and theories based on the elevation of accident and whim. —Anne L. Buerger

A bibliography on modern architecture

SOURCES OF MODERN ARCHITECTURE. Edited by Dennis Sharp. George Wittenborn Inc., 1018 Madison Avenue, New York, N.Y. 10021. 56 pp., illus. Paperbound, \$4.75.

This bibliography is perhaps the most comprehensive one to date on the sources of modern architecture, including the architects, painters and critics. It will undoubtedly serve as an essential reference to the literature of the Modern Movement.

The bibliography first appeared in the Architectural Association Journal and its expanded form now has neat crossreference along with some biography. More important though, is the fact that it is a selective list of more than 1,000 books and magazine articles concerned with the development of the Modern Movement. The entries are placed under sections devoted to either biography, subject-theory, Bauhaus, Art Nouveau, etc., or nation. However much a bibliography can reflect the personal taste of the author, this one does; however, it goes beyond the mere listing of the general works on modern architecture and theory.

Books Received

BUILDING STRUCTURES PRIMER. By James E. Ambrose. John Wiley & Sons, Inc., 605 Third Avenue, New York, N.Y. 10016. 121 pp., illus. \$7.95.

THE FEDERAL BULLDOZER. By Martin Anderson. Mc-Graw-Hill Book Company, 330 West 42 Street, New York, N.Y. 10036. 272 pp., illus. Paperbound, \$2.45.

CREATIVE DESIGN IN WALL HANGINGS. By Lili Blumenau. Crown Publishers, Inc., 419 Park-Avenue South, New York, N.Y. 10016. 270 pp., illus. \$6.95.

CASTLES AND CHURCHES OF THE CRUSADING KINGDOM. By T. S. R. Boase. Oxford University Press, 200 Madison Avenue, New York, N.Y. 10016. 121 pp., illus. \$17.50.

A FUTURE FOR THE AGED. By Frances Merchant Carp. University of Texas Press, Austin, Texas. 287 pp., illus. \$6.50.

NATURAL RESOURCES: QUALITY AND QUANTITY. Edited by S. V. Ciriacy-Wantrup and James J. Parsons. University of California Press, Berkeley, Calif. 217 pp., illus. \$6.50.

continued on page 310

DAV-SON

DIRECTORIES & Bulletin Boards



STRIP TYPE DIRECTORIES Illuminated Non-illuminated

CHANGEABLE LETTER BOARD INDOOR Outdoor


CHURCH BOARDS Outdoor

CORK BOARDS

A.C. DAVENPORT & SON CO 306 E. HELLEN RD. PALATINE, ILLINOIS



Is elevated flooring too costly for general construction




Architect Charles H. Harper (left) discusses floor in-stallation with James Lawton, job foreman for general contractor, Joseph P. Jansen.

If you think of elevated flooring as a specialty item reserved for computer rooms, take a tip from Charles H. Harper, the Milwaukee architect who designed this 3building research and administrative center for Globe-Union Inc. His plan called for 120,000 square feet of Weber elevated flooring, which Harper says netted out at about \$1 per square foot. (That's for finished flooring, about half of which was carpeted.)

But cost was only one of Harper's problems. Time was precious. He had only 10 months to design and build the entire complex, and Weber elevated flooring gave him the flexibility he needed to meet this tight deadline. Walls and top decking were built first with a slab foundation. All utility lines, including plumbing, electrical, telephone, heating, ventilating and sewage, were installed on top of the slab after completion of the building shell. Installers worked rapidly and accurately under comfortable in conditions. Globe-Union gained too in structural flexib Offices and laboratories can be rearranged at any without tearing up expensive flooring to relocate util

Charles Harper proved that elevated flooring is prac for general use and offers many advantages. For com specifications on Weber flooring and the full story use at Globe-Union (as reprinted from ARCHITECTU RECORD), write today.



A DIVISION OF TH MERCHANDISING EQUIPMENT GROU OF WALTER KIDDE & COMPANY, INC

SHOWCASE & FIXTURE COMPANY

1340 MONROE AVENUE N.W. GRAND RAPIDS, MICH. 49502 PHONE 616 3

You demand a secure door on your safe.

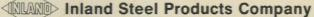
> Milcor door has UL 1½-hour "B" label 250° rating (temp. rise less than 250° in 30 minutes).

(4)

Insist on UL 1½-hr. "B" label access doors in your fire-rated walls!

Milcor Fire-rated Access Doors maintain the continuity of firesafe construction.

First access doors to carry their own fire rating. Four sizes for use in any type of wall construction. See Sweet's section 17L/InL. Or write for catalog 210-7.




Dept. J. 4033 W. Burnham Street, Milwaukee, Wisconsin 53201 BALTIMORE • CLEVELAND • KANSAS CITY • LOS ANGELES • NEW YORK • SAN FRANCISCO

COMPLETE SELECTION OF ACCESS DOORS, ROOF HATCHES AND FLOOR DOORS

MILCOR



A COMPLETE LINE, A COMPLETE DOOR SERVICE FROM ONE DEPENDABLE SOURCE...





Fiberglass aluminum commercial doors



Wood commercial doors





Fiberglass aluminum residential doors

Here's today's finest line of Fiberglass aluminum, Wood and Steel Doors for residential and commercial applications. Available in a full range of types, styles, designs and sizes —including sectional and one-piece overhead models. Electric operators with push-button or radio control. WRITE FOR NEW BULLETIN AR-67CC.



WAGNER MFG. CO., WATERLOO, IOWA 50705 Division of Chamberlain Manufacturing Corporation

REQUIRED READING

continued from page 307

HANDBOOK OF FORMULAS FOR THE ANALYSIS OF COMPLEX FRAMES AND ARCHES. By G. S. Glushkov, I. R. Egorov and V. V. Ermolov. Daniel Davey & Co., Inc., 257 Park Avenue South, New York, N.Y. 351 pp., illus. \$15.75.

TRADEMARKS: 3X. Introduction by Franco Grignani. Wittenborn and Company, 1018 Madison Avenue, New York, N.Y. 10021. Paperbound, \$7.50.

YIELD-LINE ANALYSIS OF SLABS. By L. L. Jones and R. H. Wood. American Elsevier Publishing Company, Inc., 52 Vanderbilt Avenue, New York, N.Y. 10017. 405 pp., illus. \$15.75.

GRAPHIC HISTORY OF ARCHITECTURE. By John Mansbridge. The Viking Press, Inc., 625 Madison Avenue, New York, N.Y. 10022. 192 pp., illus. \$9.95.

MODERN SCHOOL SHOP PLANNING. Prakken Publications, Inc., Ann Arbor, Mich. 225 pp., illus. Paperbound, \$4.85.

PERSPECTIVES FOR ARCHITECTURE. By Georg Schaarwacher. Frederick A. Praeger, 111 Fourth Avenue, New York, N.Y. 10003. 119 pp., illus. \$10.00.

THE CHANGING APPEARANCE OF BUILDINGS. By R. B. White. British Information Service, 845 Third Avenue, New York, N.Y. 10022. 65 pp., illus. Paperbound, \$4.20.

CRANE HANDBOOK. Whiting Corporation, 15700 Lathrop Aenue, Harvey, Ill. 60426. 206 pp., illus. \$7.50. URBAN RENEWAL: THE RECORD AND THE CONTRO-VERSY. Edited by James Q. Wilson. The M.I.T. Press, 50 Ames Street, Cambridge, Mass. 02142. 681 pp., illus. Paperbound, \$4.45.

A SPARK LIGHTED IN PORTLAND. By A. L. Todd. McGraw-Hill Book Company, 330 West 42nd St., New York, N. Y. 10036. 231 pp., illus. \$4.95.

EARLY NANTUCKET AND ITS WHALE HOUSES. By Henry Chandlee Forman. Hastings House, Publishers, Inc., 151 East Fiftieth St., New York, N. Y. 10022. 291 pp., illus. \$12.50.

CHANGING YOUR ADDRESS?

If you're moving, please let us know five weeks before changing your address. Use form below for new address and attach present mailing label in space provided.

ATTACH

PRESENT MAILING LABEL

HERE

NAME		
NAME		
STREET		
CITY	STATE	ZIP
FIRM NAM	£	
TYPE OF FI	RM	
TITLE OR C	OCCUPATION	
Mail to:	Aanagor	
Fulfillment / Architectura P.O. Box 43	l Record	
Hightstown,		



Is this any way to treat your children's playground?

Litter doesn't throw itself away; litter doesn't just happen. People cause it-and only people can preven it. "People" means you. Keep America Beautiful



Offhand, how many people do you know whose ankles are as wide as their hips? Or whose backs are ironing-board flat? Whose arms hang below their knees? Probably the exact number of people who can get really comfortable in a bathtub-shaped bathtub.


Bathtubs are beautifully shaped for sailing toy boats. But certainly not shaped for people.

Until now. Until Crane created the new, body-shaped *Empress*, the very first bathtub to cuddle people in comfort. It's luxuriously wide at the seat end for lots of hip and elbow room. Slimmer at the outlet end to include a huge shelf for bathing accessories. The backrest is actually back-shaped for relaxing comfort. And the self-draining soapdish and strong assist-bar are where they should have been all along—right under your hand for safety and convenience. The outer rim even slims where you grip it for safe, grace-ful entry and exit. Every thoughtful contour is built with the Crane quality you've admired, then permanently porcelainized in Crane's rich colors.

Before you design another bathroom, you owe it to yourself and to your clients to see The Empress bathtub. It's

at home in any decor. For additional information write for Brochure ADJ-1984, Crane Co., Dept. 008, 4100 South Kedzie Avenue, Chicago, Illinois 60632.





Crane just created a bathtub shaped like people

(for people who just aren't shaped like bathtubs)

ADVERTISING INDEX

Pre-filed catalogs of the manufacturers listed below are available in the 1967 Sweet's Catalog File as follows.

- A Architectural File (green)
- Industrial Construction File (blue) 1
- Light Construction File (yellow)

A

	the second se
	Aerofin Corp 244
	Air Guide Corporation 45
	Alcoa International 292
A	Allen Mfg. Co., W. D 301
	Alma Desk Company 106
A-I	Altec Lansing Corp 112
A-I	Aluminum Co. of America 2-3
1	American Air Filter Co130-131
A-I	American Bridge Division, USS128-129
A-I	American Cyanamid Co., Fibers Division 245
	American Hot Dip Galvanizers Assn 307
A	American Olean Tile Company 80
A-I-L	American Saint Gobain Corp12-13
	American Smelting & Refining Co 246
A-I	American Standard, Plumbing &
	Heating Div 33
A-I	American Telephone & Telegraph Co 95
	Ames Company, W. R
	Anaconda American Brass Co 85
A-L	Andersen Corp
Α	Anemostat Products Div., Dynamics
	Corp. of America 109
	Architectural Record
A-1	Armco Steel Corp
A-I-L	Armstrong Cork Co 237
A	Art Metal, Inc 66
A-L	Automated Building Components, Inc 205
A-L	Azrock Floor Products3rd Cover

В

Α	Bally Case & Cooler, Inc 90
	Basalt Rock Co., Inc
A	Bayley Co., William 107
	Behr Manning Company 91
A-I	Bell Telephone System 95
	Berven of California 126
A-I	Bethlehem Steel Corp
	Bigelow-Sanford Carpet Co 100
	Birge Company, Inc 77
A-I	Borden Metal Products Co 47
A-I	Bradley Washfountain Co 297

С

A-I	Carlisle Tire & Rubber Div.,
	Carlisle Corp 224
А	Carpenter & Co., L. E 86
A-I	Carthage Marble Corp239-240
A-I	Celotex Corp
	Challenger Lock & Hardware Div.,
	Eaton Yale & Towne Inc 97
	Chicago Faucet Co 262
	Collins & Aikman 55
	Concrete Reinforcing Steel Institute 222-223
A-I	Cookson Co 275
	Copper Development Association, Inc 54
A-I	Cordley & Hayes 278
А	Corning Glass Works114 to 117, 226-227
A-L	Crane Co 311

D

A	Da-Lite Screen Co., Inc	58
	Davenport, A. C., & Son	307
	Day & Night Mfg. Co	225
A-L	Delta Faucet Company	244
	DeSoto Chemical Coatings, Inc15 to	0 17
A	Dover Corp., Elevator Div	208
1-L	Dow Chemical Co	127

A-I	Duriron	Co.,	Inc.		• •	 • •		• •	• •		•			1
-I-L	Dur-O-W	/al .		 		 • •	• •					• •	230-2	31

E

Eaton Yale & Towne Inc., Challenger	
Lock & Hardware Div	97
Eaton Yale & Towne Inc., Norton	
Door Closer Div	-31
Eljer Plumbingware Div., Wallace-	
Murray Corp	56
Executone, Inc	34

Fidelity N	Aanager	nent	& 1	Resea	rch	Co.	 244
Flintkote	Co						 8

G

A

-I-L	General Electric Co	294
	Georgia Marble Co	98
	Glynn-Johnson Corp	92

- A-L Goodrich Co., B. F.108, 272
- A-I Goodyear Tire & Rubber Co. 211
- A-I GREFCO, Inc., Building Products Div...206-207
- A Guth Co., Edwin F. 314

ы

••	
Hardwick & Magee Co	76
Hartmann-Sanders Co	
Haughton Elevator Company	274
Haws Drinking Faucet Company	216
Hickman Co., W. P	228
Hillyard Chemical Co	241
Holophane Co., Inc	60-61
Honeywell	101
	Haughton Elevator Company Haws Drinking Faucet Company Hickman Co., W. P Hillyard Chemical Co Holophane Co., Inc

A

-I-L	Inland Steel Products Co 3	09
	International Nickel Co., Inc	73
Α	ITT Nesbitt, Inc121 to 1	23

A Jamison Door Co. 110

K

- A-I Kinnear Corp. 113
- Knight, H. W. & Son, Inc. 262
- A-I Kohler Company25, 273
- A Krueger Metal Products Co. 70
- A K-S-H, Inc. 212

L

	Laclede Steel Co 14
A	LCN Closers, Inc
A-1	Lead Industries Assn., Inc 26
	Lees & Sons Co., James, Div.
	Burlington Ind 21
A-L	Lennox Industries, Inc
A	Levolor Lorentzen, Inc

A-I-L Libbey-Owens-Ford Glass Co.263 to 266 Lighting Products, Inc. 68 A Lightolier, Inc. 291

M

A Maintenance, Inc. 296

-L	Marlite Div., Masonite Corp 71
	McDonald Products Corp 118
	Medusa Portland Cement Co 32
-L	3M Company 72
1-L	Mississippi Glass Co
	Modine Mfg. Co
Α	Montgomery Elevator Co 238
Α	Mosaic Tile Co 271

	IN	
	National Cellulose Corp	306
-1-L	National Gypsum Co	26-27
	National Lead Co	278
Α	New Castle Products, Inc	236
	Nichols Aluminum Co	298
	Norris Dispensers, Inc	284
A-I	Norton Door Closer Div., Eaton	
	Yale & Towne Inc	30-31

0

А	O'Brien Corp., The	274
А	Otis Elevator Co	99
A-I	Overhead Door Corp	0 24
-I-L	Owens-Corning Fiberglas Corp	84
		i.
	P	
A	Panelfold Doors, Inc	11

A Paragon Swimming Pool Co., Inc. 293

A-L	Pella Rolscreen Co	249-250
A-I	Pennsalt Chemicals Corp	103
	Phillips Fibers Corp	67
1-1-L	Pittsburgh Plate Glass Co	288-289
	Portland Cement Association	260-261
1-1-L	Potlatch Forests, Inc	7
	Potter-Roemer, Inc	70
L	Powers Regulator Co	
	and the second	A CONTRACTOR OF A CONTRACTOR O

A-I Prestressed Concrete Institute 69

R

A A-I-A-1-

A-1	Raynor Mfg. Co 4
A-L	Red Cedar Shingle & Handsplit Shake
	Bureau 7
A	Rixson, Inc 13
	Royalmetal Corp
I-L	Ruberoid Co 4

S

А	St. Charles Mfg. Co	29
	St. Joseph Lead Co., Metals Division	9
	Schemenauer Mfg. Co	24
А	Schlage Lock Co2	68-26
	Selck, Walter E., and Company	26
A	Simmons Company	.28-2
-I-L	Sisalkraft Div., St. Regis Paper Co	7
A-I	Sloan Valve Company4th	Cove
	Soil Pipe Div., Tyler Pipe Industries	23
A-I	Solar Div., International Harvester Co	23
А	Sonneborn Bldg. Prod., Inc., sub.	
	DeSoto Chemical Coatings, Inc19	and the second second
А	Speakman Company	
	Square D Company	
A-I	Standard Conveyor Co	
A	Steelcraft Mfg. Co	.62-6
Α	Stevens Gulistan Carpet, Div. J. P.	
	Stevens & Co., Inc	
	Stewart & Stevenson Services, Inc	1 (A. C. C.
	Sturgis Company	1000
A	Summitville Tiles, Inc	100 100
	Sweet's Catalog Service	31
		A 100

A-I-L

	Talk-A-Phone Co	2
4	3M Company	;
1	Tile Council of America, Inc	10

ARCHITECTURAL RECORD October 1967 312

A	Tremco Mfg. Co	27
	Tyler Refrigeration Div., Clark	
	Equipment Co.	7

11

	U
A	Union Camp Corp., Honeycomb Div 132
A-I	United States Gypsum Co 53
A-I	United States Steel Corp 111
A-I	United States Steel Corp.
	(subs)128-129, 276-277
A	Universal Atlas Cement

V

Vaughan Walls, Inc. 213 A-L Vectra Co., Div. of National Plastic

	Products Co., Inc2nd Cove	r
A	Vogel-Peterson Co 25	4
	Vollrath Co	9
A	Von Duprin, Inc 5	2

W

	Wagner Mfg. Co	310
	Wakefield Lighting Div., Wakefield	
	Corp., ITT	119
	Water Saver Faucet Co	70
A	Weber Showcase & Fixture Co	308
	Wenger Corporation	102
	Wheeler Reflector Co., Inc	62D
1-1	Wheeling Corrugating Co	-219
1-1	Wonder Trussless Bldg., Inc	284
	Woodwork Corp. of America	57
A	Wooster Products, Inc	274

Z

A-I Zero Weather Stripping Co., Inc. 104

ARCHITECTURAL RECORD

McGraw-Hill, Inc., 330 West 42nd Street,

New York, New York 10036

Advertising Sales Mgr.: James E. Boddorf (212) 971-2838 Production Mgr.: Joseph R. Wunk (212) 971-2793 Promotion Mgr.: Sam H. Patterson, Jr. (212) 971-2858

District Offices:

tlanta 30309	Edward G. Graves
1375	Peachtree St., N.E., (404) 875-0523
oston 02116	Ted Roscoe
	607 Boylston St., (617) 262-1160
hicago 60611	Robert T. Franden
	James A. Anderson
	Tom Brown
645	5 N. Michigan Ave., (312) 664-5800
leveland 44113	Louis F. Kutscher
	55 Public Square, (216) 781-7000
allas 75201	Robert F. Chapala
1800 Republic Na	itional Bank Tower, (214) 747-972
enver 80202	Edward C. Weil
	1700 Broadway, (303) 255-548
etroit 48226	Richard W. Pohl
8	56 Penobscot Bldg., (313) 962-1793
os Angeles 90017	Robert L. Clark
	1125 W. Sixth St., (213) 482-5450
lew York 10036	Donald T. Lock
	Ted Roscoe, John S. Renouard
	500 Fifth Ave. (212) 971-358
hiladelphia 19103	Robert G. Kliesch
6	Penn Center Plaza, (215) 568-616
ittsburgh 15222	Bradley K. Jones
	4 Gateway Center, (412) 391-131-
t. Louis 63105	Richard Grater
775	51 Carondelet Ave., (314) 725-728
an Francisco 94111	Wayne C. Carter
	255 California St (415) 362-4600

See Sweet's.

24,964 pages of detailed product data.

In your Sweet's Files you'll find useful, readily available information from 1,497 manufacturers, including most of those listed in the adjoining index (see codes).

Save time. For immediate details, reach for your Sweet's Architectural Catalog File, Sweet's Industrial Construction Catalog File, or Sweet's Light Construction Catalog File.

Sweet's Construction Catalog Services, F.W. Dodge Company/McGraw-Hill, Inc., 330 W. 42nd Street,

New York 10036.



Sweet's pays

Guth Lightronics® the lean look of fashion the slimmest price in town!

The styling is strictly slim, trim and terrific. The lighting is all-prismatic... with sparklingclear lenses that really deliver footcandles. The quality is solid, inside and out. 20-gauge steel. Acrylic enamel. CBM/ETL ballasts, internally fused. Separable ends furnished. The price is strictly on the old-fashioned side of low.

It all adds up to the greatest new specification fixture that's come to light in a long time. Guth Lightronics. Now stocked by leading electrical distributors.

Trusted Name in Lighting since 1902



THE EDWIN F. GUTH COMPANY . P. O. BOX 7079 . ST. LOUIS, MISSOURI 63177